# **SIEMENS**

## **Data sheet**



Illuminated pushbutton, 22 mm, round, plastic with metal front ring, green, pushbutton, flat, momentary contact type, with holder, 1 NO+1 NC, LED module with integrated LED 230 V AC, screw terminal, Z=20-unit packaging

product brand name	SIRIUS ACT	
product designation	Illuminated pushbuttons	
design of the product	Complete unit	
product type designation	3SU1	
product line	Plastic with metal front ring, matt, 22 mm	
manufacturer's article number		
<ul> <li>of supplied contact module at position 1</li> </ul>	3SU1400-1AA10-1FA0	
<ul> <li>of supplied LED module</li> </ul>	3SU1401-1BF40-1AA0	
<ul> <li>of the supplied holder</li> </ul>	3SU1550-0AA10-0AA0	
of the supplied actuator	3SU1031-0AB40-0AA0	
number of command points	1	
Actuator		
design of the actuating element	Button, flat	
principle of operation of the actuating element	momentary contact type	
product extension optional light source	Yes	
color of the actuating element	green	
material of the actuating element	plastic	
shape of the actuating element	round	
outer diameter of the actuating element	38 mm	
number of contact modules	1	
Front ring		
product component front ring	Yes	
design of the front ring	Standard	
material of the front ring	Metal, matt	
color of the front ring	sand gray	
Holder		
material of the holder	Plastic	
Display		
number of LED modules	1	
General technical data		
product function positive opening	Yes	
product component light source	Yes	
insulation voltage rated value	320 V	
degree of pollution	3	
type of voltage of the operating voltage	AC/DC	
surge voltage resistance rated value	4 kV	
protection class IP	IP66, IP67, IP69(IP69K)	
of the terminal	IP20, clamping screw tightened	
degree of protection NEMA rating	1, 2, 3, 3R, 4, 4X, 12, 13	
shock resistance		

<ul><li>according to IEC 60068-2-27</li></ul>	sinusoidal half-wave 15g / 11 ms
<ul> <li>for railway applications according to EN 61373</li> </ul>	Category 1, Class B
vibration resistance	
<ul><li>according to IEC 60068-2-6</li></ul>	10 500 Hz: 5g
<ul> <li>for railway applications according to EN 61373</li> </ul>	Category 1, Class B
operating frequency maximum	3 600 1/h
mechanical service life (operating cycles) typical	3 000 000
electrical endurance (operating cycles) typical	10 000 000
thermal current	10 A
reference code according to IEC 81346-2	S
continuous current of the C characteristic MCB	10 A; for a short-circuit current smaller than 400 A
continuous current of the quick DIAZED fuse link	10 A
continuous current of the DIAZED fuse link gG	10 A
Substance Prohibitance (Date)	10/01/2014
operating voltage	
• at AC	
— at 50 Hz rated value	5 500 V
— at 60 Hz rated value	5 500 V
at DC rated value	5 500 V
Power Electronics	
contact reliability	One maloperation per 100 million (17 V, 5 mA), one maloperation per 10 million
contact reliability	(5 V, 1 mA)
Supply voltage	
type of voltage of the supply voltage of the light source	AC
supply voltage of the light source at AC	
at 50 Hz rated value	230 V
at 60 Hz rated value	230 V
Control circuit/ Control	
inrush current of LED module maximum	3 A
Auxiliary circuit	
design of the contact of auxiliary contacts	Silver alloy
number of NC contacts for auxiliary contacts	1
number of NO contacts for auxiliary contacts	1
Connections/ Terminals	
type of electrical connection	screw-type terminals
•	31
of modules and accessories	Screw-type terminal
of modules and accessories  type of connectable conductor cross-sections	Screw-type terminal
of modules and accessories  type of connectable conductor cross-sections     solid with core end processing	Screw-type terminal  2x (0.5 0.75 mm²)
of modules and accessories  type of connectable conductor cross-sections     solid with core end processing     solid without core end processing	Screw-type terminal  2x (0.5 0.75 mm²)  2x (1.0 1.5 mm²)
of modules and accessories  type of connectable conductor cross-sections     solid with core end processing     solid without core end processing     inely stranded with core end processing	Screw-type terminal  2x (0.5 0.75 mm²)  2x (1.0 1.5 mm²)  2x (0.5 1.5 mm²)
of modules and accessories  type of connectable conductor cross-sections     solid with core end processing     solid without core end processing     finely stranded with core end processing     inely stranded without core end processing	Screw-type terminal  2x (0.5 0.75 mm²)  2x (1.0 1.5 mm²)  2x (0.5 1.5 mm²)  2x (1,0 1,5 mm²)
of modules and accessories  type of connectable conductor cross-sections     solid with core end processing     solid without core end processing     finely stranded with core end processing     finely stranded without core end processing     for AWG cables	Screw-type terminal  2x (0.5 0.75 mm²) 2x (1.0 1.5 mm²) 2x (0.5 1.5 mm²) 2x (1,0 1,5 mm²) 2x (1,0 1,4 mm²)
of modules and accessories  type of connectable conductor cross-sections     solid with core end processing     solid without core end processing     finely stranded with core end processing     finely stranded without core end processing     for AWG cables  tightening torque of the screws in the bracket	Screw-type terminal  2x (0.5 0.75 mm²) 2x (1.0 1.5 mm²) 2x (0.5 1.5 mm²) 2x (1,0 1,5 mm²) 2x (1,0 1,5 mm²) 1 1.2 N·m
of modules and accessories  type of connectable conductor cross-sections     solid with core end processing     solid without core end processing     finely stranded with core end processing     finely stranded without core end processing     for AWG cables  tightening torque of the screws in the bracket  tightening torque with screw-type terminals	Screw-type terminal  2x (0.5 0.75 mm²) 2x (1.0 1.5 mm²) 2x (0.5 1.5 mm²) 2x (1,0 1,5 mm²) 2x (1,0 1,4 mm²)
of modules and accessories  type of connectable conductor cross-sections         solid with core end processing         solid without core end processing         finely stranded with core end processing         finely stranded without core end processing         for AWG cables  tightening torque of the screws in the bracket tightening torque with screw-type terminals  Lamp	Screw-type terminal  2x (0.5 0.75 mm²) 2x (1.0 1.5 mm²) 2x (0.5 1.5 mm²) 2x (1,0 1,5 mm²) 2x (1,0 1,5 mm²) 1 x (18 14) 1 1.2 N·m 0.8 0.9 N·m
of modules and accessories  type of connectable conductor cross-sections         solid with core end processing         solid without core end processing         finely stranded with core end processing         finely stranded without core end processing         for AWG cables  tightening torque of the screws in the bracket  tightening torque with screw-type terminals  Lamp  type of light source	Screw-type terminal  2x (0.5 0.75 mm²) 2x (1.0 1.5 mm²) 2x (0.5 1.5 mm²) 2x (1,0 1,5 mm²) 2x (1,0 1,5 mm²) 2x (18 14) 1 1.2 N·m 0.8 0.9 N·m
of modules and accessories  type of connectable conductor cross-sections         solid with core end processing         solid without core end processing         finely stranded with core end processing         finely stranded without core end processing         for AWG cables  tightening torque of the screws in the bracket tightening torque with screw-type terminals  Lamp  type of light source color of the light source	Screw-type terminal  2x (0.5 0.75 mm²) 2x (1.0 1.5 mm²) 2x (0.5 1.5 mm²) 2x (1,0 1,5 mm²) 2x (18 14) 1 1.2 N·m 0.8 0.9 N·m
of modules and accessories  type of connectable conductor cross-sections         solid with core end processing         solid without core end processing         finely stranded with core end processing         finely stranded without core end processing         for AWG cables  tightening torque of the screws in the bracket tightening torque with screw-type terminals  Lamp  type of light source color of the light source light intensity	Screw-type terminal  2x (0.5 0.75 mm²) 2x (1.0 1.5 mm²) 2x (0.5 1.5 mm²) 2x (1,0 1,5 mm²) 2x (1,0 1,5 mm²) 2x (18 14) 1 1.2 N·m 0.8 0.9 N·m
of modules and accessories  type of connectable conductor cross-sections         solid with core end processing         solid without core end processing         finely stranded with core end processing         finely stranded without core end processing         for AWG cables  tightening torque of the screws in the bracket tightening torque with screw-type terminals  Lamp  type of light source color of the light source light intensity  Ambient conditions	Screw-type terminal  2x (0.5 0.75 mm²) 2x (1.0 1.5 mm²) 2x (0.5 1.5 mm²) 2x (1,0 1,5 mm²) 2x (18 14) 1 1.2 N·m 0.8 0.9 N·m
of modules and accessories  type of connectable conductor cross-sections         solid with core end processing         solid without core end processing         finely stranded with core end processing         finely stranded without core end processing         for AWG cables  tightening torque of the screws in the bracket  tightening torque with screw-type terminals  Lamp  type of light source  color of the light source  light intensity  Ambient conditions  ambient temperature	Screw-type terminal  2x (0.5 0.75 mm²) 2x (1.0 1.5 mm²) 2x (0.5 1.5 mm²) 2x (1,0 1,5 mm²) 2x (1,0 1,5 mm²) 2x (18 14) 1 1.2 N·m 0.8 0.9 N·m  LED green 900 1 800 mcd
of modules and accessories  type of connectable conductor cross-sections         solid with core end processing         solid without core end processing         finely stranded with core end processing         finely stranded without core end processing         for AWG cables  tightening torque of the screws in the bracket tightening torque with screw-type terminals  Lamp  type of light source color of the light source light intensity  Ambient conditions  ambient temperature         o during operation	Screw-type terminal  2x (0.5 0.75 mm²) 2x (1.0 1.5 mm²) 2x (0.5 1.5 mm²) 2x (1,0 1,5 mm²) 2x (18 14) 1 1.2 N·m 0.8 0.9 N·m  LED green 900 1 800 mcd
of modules and accessories  type of connectable conductor cross-sections <ul> <li>solid with core end processing</li> <li>solid without core end processing</li> <li>finely stranded with core end processing</li> <li>finely stranded without core end processing</li> <li>for AWG cables</li> </ul> <li>tightening torque of the screws in the bracket tightening torque with screw-type terminals</li> <li>Lamp  type of light source color of the light source light intensity</li> <li>Ambient conditions ambient temperature         <ul> <li>during operation</li> <li>during storage</li> </ul> </li>	Screw-type terminal  2x (0.5 0.75 mm²) 2x (1.0 1.5 mm²) 2x (0.5 1.5 mm²) 2x (1,0 1,5 mm²) 2x (18 14) 1 1.2 N·m 0.8 0.9 N·m  LED green 900 1 800 mcd
of modules and accessories  type of connectable conductor cross-sections         solid with core end processing         solid without core end processing         finely stranded with core end processing         finely stranded without core end processing         for AWG cables  tightening torque of the screws in the bracket tightening torque with screw-type terminals  Lamp  type of light source color of the light source light intensity  Ambient conditions  ambient temperature         o during operation	Screw-type terminal  2x (0.5 0.75 mm²) 2x (1.0 1.5 mm²) 2x (0.5 1.5 mm²) 2x (1,0 1,5 mm²) 2x (18 14) 1 1.2 N·m 0.8 0.9 N·m  LED green 900 1 800 mcd  -25 +70 °C -40 +80 °C 3M6, 3S2, 3B2, 3K6 (with relative air humidity of 10 95%, no condensation in
of modules and accessories  type of connectable conductor cross-sections         • solid with core end processing         • solid without core end processing         • finely stranded with core end processing         • finely stranded without core end processing         • for AWG cables  tightening torque of the screws in the bracket  tightening torque with screw-type terminals  Lamp  type of light source  color of the light source  light intensity  Ambient conditions  ambient temperature         • during operation         • during storage  environmental category during operation according to IEC 60721	Screw-type terminal  2x (0.5 0.75 mm²) 2x (1.0 1.5 mm²) 2x (0.5 1.5 mm²) 2x (1,0 1,5 mm²) 2x (18 14) 1 1.2 N·m 0.8 0.9 N·m  LED green 900 1 800 mcd
of modules and accessories  type of connectable conductor cross-sections         solid with core end processing         solid without core end processing         e finely stranded with core end processing         e finely stranded without core end processing         e for AWG cables  tightening torque of the screws in the bracket tightening torque with screw-type terminals  Lamp  type of light source color of the light source light intensity  Ambient conditions ambient temperature         e during operation         e during storage environmental category during operation according to IEC 60721  Installation/ mounting/ dimensions	Screw-type terminal  2x (0.5 0.75 mm²) 2x (1.0 1.5 mm²) 2x (0.5 1.5 mm²) 2x (1,0 1,5 mm²) 2x (18 14) 1 1.2 N·m 0.8 0.9 N·m  LED green 900 1 800 mcd  -25 +70 °C -40 +80 °C  3M6, 3S2, 3B2, 3K6 (with relative air humidity of 10 95%, no condensation in operation permitted for all devices behind front panel)
of modules and accessories  type of connectable conductor cross-sections	Screw-type terminal  2x (0.5 0.75 mm²) 2x (1.0 1.5 mm²) 2x (0.5 1.5 mm²) 2x (1,0 1,5 mm²) 2x (18 14) 1 1.2 N·m 0.8 0.9 N·m  LED green 900 1 800 mcd  -25 +70 °C -40 +80 °C  3M6, 3S2, 3B2, 3K6 (with relative air humidity of 10 95%, no condensation in operation permitted for all devices behind front panel)  front plate mounting
of modules and accessories  type of connectable conductor cross-sections	Screw-type terminal  2x (0.5 0.75 mm²) 2x (1.0 1.5 mm²) 2x (0.5 1.5 mm²) 2x (1,0 1,5 mm²) 2x (18 14) 1 1.2 N·m 0.8 0.9 N·m  LED green 900 1 800 mcd  -25 +70 °C -40 +80 °C  3M6, 3S2, 3B2, 3K6 (with relative air humidity of 10 95%, no condensation in operation permitted for all devices behind front panel)  front plate mounting Front plate mounting
of modules and accessories  type of connectable conductor cross-sections	Screw-type terminal  2x (0.5 0.75 mm²) 2x (1.0 1.5 mm²) 2x (0.5 1.5 mm²) 2x (1,0 1,5 mm²) 2x (18 14) 1 1.2 N·m 0.8 0.9 N·m  LED green 900 1 800 mcd  -25 +70 °C -40 +80 °C  3M6, 3S2, 3B2, 3K6 (with relative air humidity of 10 95%, no condensation in operation permitted for all devices behind front panel)  front plate mounting Front plate mounting Front plate mounting 40 mm
of modules and accessories  type of connectable conductor cross-sections	Screw-type terminal  2x (0.5 0.75 mm²) 2x (1.0 1.5 mm²) 2x (0.5 1.5 mm²) 2x (1,0 1,5 mm²) 2x (1,0 1,5 mm²) 2x (18 14) 1 1.2 N·m 0.8 0.9 N·m  LED green 900 1 800 mcd  -25 +70 °C -40 +80 °C 3M6, 3S2, 3B2, 3K6 (with relative air humidity of 10 95%, no condensation in operation permitted for all devices behind front panel)  front plate mounting Front plate mounting Front plate mounting 40 mm 30 mm
of modules and accessories  type of connectable conductor cross-sections	Screw-type terminal  2x (0.5 0.75 mm²) 2x (1.0 1.5 mm²) 2x (0.5 1.5 mm²) 2x (1,0 1,5 mm²) 2x (18 14) 1 1.2 N·m 0.8 0.9 N·m  LED green 900 1 800 mcd  -25 +70 °C -40 +80 °C  3M6, 3S2, 3B2, 3K6 (with relative air humidity of 10 95%, no condensation in operation permitted for all devices behind front panel)  front plate mounting Front plate mounting Front plate mounting 40 mm

positive tolerance of installation diameter	0.4 mm
mounting height	11 mm
installation width	29.5 mm
installation depth	71.7 mm
Cautificated amounts	

#### Certificates/ approvals

# Further information

Siemens has decided to exit the Russian market (see here).

https://press.siemens.com/global/en/pressrelease/siemens-wind-down-russian-business

#### Siemens is working on the renewal of the current EAC certificates.

Please contact your local Siemens office on the status of validity of the EAC certification if you intend to import or offer to supply these products to an EAC relevant market (other than the sanctioned EAEU member states Russia or Belarus).

### Information on the packaging

https://support.industry.siemens.com/cs/ww/en/view/109813875

Information- and Downloadcenter (Catalogs, Brochures,...)

https://www.siemens.com/ic10

Industry Mall (Online ordering system)

https://mall.industry.siemens.com/mall/en/en/Catalog/product?mlfb=3SU1136-0AB40-1FA0-Z X90

Cax online generator

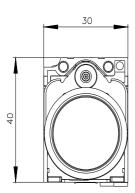
http://support.automation.siemens.com/WW/CAXorder/default.aspx?lang=en&mlfb=3SU1136-0AB40-1FA0-Z X90

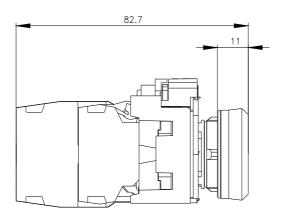
Service&Support (Manuals, Certificates, Characteristics, FAQs,...)

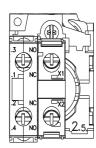
https://support.industry.siemens.com/cs/ww/en/ps/3SU1136-0AB40-1FA0-Z X90

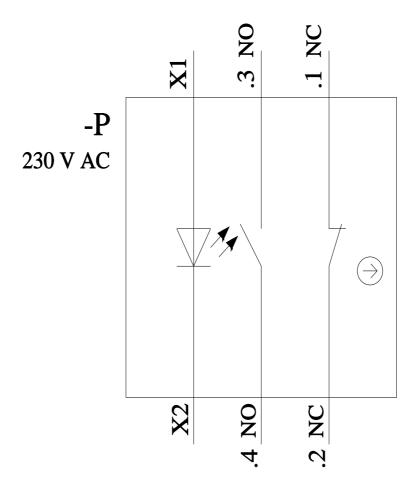
Image database (product images, 2D dimension drawings, 3D models, device circuit diagrams, EPLAN macros, ...)

http://www.automation.siemens.com/bilddb/cax\_de.aspx?mlfb=3SU1136-0AB40-1FA0-Z X90&lang=en









last modified: 1/26/2022 🖸

# **Mouser Electronics**

**Authorized Distributor** 

Click to View Pricing, Inventory, Delivery & Lifecycle Information:

Siemens:

A6X30142838