3SU1102-6AA40-1AA0

Data sheet



Indicator lights, 22 mm, round, plastic, green, lens, smooth, with holder, LED module, with integrated LED 24 V AC/DC, screw terminal





product brand name	SIRIUS ACT
product designation	Indicator lights
design of the product	Complete unit
product type designation	3SU1
product line	Plastic, black, 22 mm
manufacturer's article number	
• of supplied LED module	3SU1401-1BB40-1AA0
 of the supplied holder 	3SU1550-0AA10-0AA0
 of supplied repeater 	3SU1001-6AA40-0AA0
Enclosure	
number of command points	1
Actuator	
product extension optional light source	Yes
color	
 of the actuating element 	green
material of the actuating element	plastic
shape of the actuating element	round
outer diameter of the actuating element	29.45 mm
Front ring	
product component front ring	No
Holder	
material of the holder	Plastic
Display	
number of LED modules	1
General technical data	
product component light source	Yes
insulation voltage rated value	320 V
degree of pollution	3
surge voltage resistance rated value	4 kV
protection class IP	IP66, IP67, IP69(IP69K)
of the terminal	IP20
degree of protection NEMA rating	1, 2, 3, 3R, 4, 4X, 12, 13
shock resistance	
 according to IEC 60068-2-27 	sinusoidal half-wave 15g / 11 ms
 for railway applications according to EN 61373 	Category 1, Class B
vibration resistance	

 for railway applications according to EN 61373 	Category 1, Class B
reference code according to IEC 81346-2	Р
Substance Prohibitance (Date)	10/01/2014
SVHC substance name	Lead monoxide (lead oxide) - 1317-36-8 2-methyl-1-(4-methylthiophenyl)-2-morpholinopropan-1-one - 71868-10-5
Supply voltage	
type of voltage of the supply voltage of the light source	AC/DC
supply voltage of the light source at AC	
• at 50 Hz rated value	24 V
• at 60 Hz rated value	24 V
at 60 Hz rated value	24 24 V
supply voltage of the light source at DC rated value	
•	24 V
•	24 24 V
relative negative tolerance of the supply voltage	20 %
relative positive tolerance of the supply voltage	20 %
Control circuit/ Control	
inrush current maximum	2 A
Connections/ Terminals	
type of electrical connection	other
of modules and accessories	Screw-type terminal
type of connectable conductor cross-sections	
 solid with core end processing 	2x (0.5 0.75 mm²)
 solid without core end processing 	2x (1.0 1.5 mm²)
 finely stranded with core end processing 	2x (0.5 1.5 mm²)
 finely stranded without core end processing 	2x (1,0 1,5 mm²)
 for AWG cables 	2x (18 14)
tightening torque of the screws in the bracket	1 1.2 N·m
tightening torque with screw-type terminals	0.8 0.9 N·m
Lamp	
type of light source	LED
-7	ELD
color of the light source	green
color of the light source	green
color of the light source light intensity	green
color of the light source light intensity Ambient conditions	green
color of the light source light intensity Ambient conditions ambient temperature	green 900 1 800 mcd
color of the light source light intensity Ambient conditions ambient temperature • during operation	green 900 1 800 mcd -25 +70 °C
color of the light source light intensity Ambient conditions ambient temperature • during operation • during storage environmental category during operation according to IEC	green 900 1 800 mcd -25 +70 °C -40 +80 °C 3M6, 3S2, 3B2, 3K6 (with relative air humidity of 10 95%, no condensation in
color of the light source light intensity Ambient conditions ambient temperature • during operation • during storage environmental category during operation according to IEC 60721	green 900 1 800 mcd -25 +70 °C -40 +80 °C 3M6, 3S2, 3B2, 3K6 (with relative air humidity of 10 95%, no condensation in
color of the light source light intensity Ambient conditions ambient temperature • during operation • during storage environmental category during operation according to IEC 60721 Environmental footprint	green 900 1 800 mcd -25 +70 °C -40 +80 °C 3M6, 3S2, 3B2, 3K6 (with relative air humidity of 10 95%, no condensation in operation permitted for all devices behind front panel)
color of the light source light intensity Ambient conditions ambient temperature • during operation • during storage environmental category during operation according to IEC 60721 Environmental footprint Environmental Product Declaration(EPD) Global Warming Potential [CO2 eq] total	green 900 1 800 mcd -25 +70 °C -40 +80 °C 3M6, 3S2, 3B2, 3K6 (with relative air humidity of 10 95%, no condensation in operation permitted for all devices behind front panel) Yes
color of the light source light intensity Ambient conditions ambient temperature • during operation • during storage environmental category during operation according to IEC 60721 Environmental footprint Environmental Product Declaration(EPD)	green 900 1 800 mcd -25 +70 °C -40 +80 °C 3M6, 3S2, 3B2, 3K6 (with relative air humidity of 10 95%, no condensation in operation permitted for all devices behind front panel) Yes 0.787 kg
color of the light source light intensity Ambient conditions ambient temperature • during operation • during storage environmental category during operation according to IEC 60721 Environmental footprint Environmental Product Declaration(EPD) Global Warming Potential [CO2 eq] total Global Warming Potential [CO2 eq] during manufacturing	green 900 1 800 mcd -25 +70 °C -40 +80 °C 3M6, 3S2, 3B2, 3K6 (with relative air humidity of 10 95%, no condensation in operation permitted for all devices behind front panel) Yes 0.787 kg 0.566 kg
color of the light source light intensity Ambient conditions ambient temperature • during operation • during storage environmental category during operation according to IEC 60721 Environmental Froduct Declaration(EPD) Global Warming Potential [CO2 eq] total Global Warming Potential [CO2 eq] during manufacturing Global Warming Potential [CO2 eq] during operation	green 900 1 800 mcd -25 +70 °C -40 +80 °C 3M6, 3S2, 3B2, 3K6 (with relative air humidity of 10 95%, no condensation in operation permitted for all devices behind front panel) Yes 0.787 kg 0.566 kg 0.235 kg
color of the light source light intensity Ambient conditions ambient temperature • during operation • during storage environmental category during operation according to IEC 60721 Environmental Froduct Declaration(EPD) Global Warming Potential [CO2 eq] total Global Warming Potential [CO2 eq] during manufacturing Global Warming Potential [CO2 eq] during operation Global Warming Potential [CO2 eq] after end of life	green 900 1 800 mcd -25 +70 °C -40 +80 °C 3M6, 3S2, 3B2, 3K6 (with relative air humidity of 10 95%, no condensation in operation permitted for all devices behind front panel) Yes 0.787 kg 0.566 kg 0.235 kg -0.015 kg
color of the light source light intensity Ambient conditions ambient temperature • during operation • during storage environmental category during operation according to IEC 60721 Environmental footprint Environmental Product Declaration(EPD) Global Warming Potential [CO2 eq] total Global Warming Potential [CO2 eq] during manufacturing Global Warming Potential [CO2 eq] during operation Global Warming Potential [CO2 eq] after end of life Siemens Eco Profile (SEP) Installation/ mounting/ dimensions	green 900 1 800 mcd -25 +70 °C -40 +80 °C 3M6, 3S2, 3B2, 3K6 (with relative air humidity of 10 95%, no condensation in operation permitted for all devices behind front panel) Yes 0.787 kg 0.566 kg 0.235 kg -0.015 kg
color of the light source light intensity Ambient conditions ambient temperature • during operation • during storage environmental category during operation according to IEC 60721 Environmental footprint Environmental Product Declaration(EPD) Global Warming Potential [CO2 eq] total Global Warming Potential [CO2 eq] during manufacturing Global Warming Potential [CO2 eq] during operation Global Warming Potential [CO2 eq] after end of life Siemens Eco Profile (SEP)	green 900 1 800 mcd -25 +70 °C -40 +80 °C 3M6, 3S2, 3B2, 3K6 (with relative air humidity of 10 95%, no condensation in operation permitted for all devices behind front panel) Yes 0.787 kg 0.566 kg 0.235 kg -0.015 kg Siemens EcoTech
color of the light source light intensity Ambient conditions ambient temperature • during operation • during storage environmental category during operation according to IEC 60721 Environmental Froduct Declaration(EPD) Global Warming Potential [CO2 eq] total Global Warming Potential [CO2 eq] during manufacturing Global Warming Potential [CO2 eq] during operation Global Warming Potential [CO2 eq] after end of life Siemens Eco Profile (SEP) Installation/ mounting/ dimensions fastening method	green 900 1 800 mcd -25 +70 °C -40 +80 °C 3M6, 3S2, 3B2, 3K6 (with relative air humidity of 10 95%, no condensation in operation permitted for all devices behind front panel) Yes 0.787 kg 0.566 kg 0.235 kg -0.015 kg Siemens EcoTech front plate mounting
color of the light source light intensity Ambient conditions ambient temperature • during operation • during storage environmental category during operation according to IEC 60721 Environmental Froduct Declaration(EPD) Global Warming Potential [CO2 eq] total Global Warming Potential [CO2 eq] during manufacturing Global Warming Potential [CO2 eq] during operation Global Warming Potential [CO2 eq] after end of life Siemens Eco Profile (SEP) Installation/ mounting/ dimensions fastening method • of modules and accessories	green 900 1 800 mcd -25 +70 °C -40 +80 °C 3M6, 3S2, 3B2, 3K6 (with relative air humidity of 10 95%, no condensation in operation permitted for all devices behind front panel) Yes 0.787 kg 0.566 kg 0.235 kg -0.015 kg Siemens EcoTech front plate mounting Front plate mounting
color of the light source light intensity Ambient conditions ambient temperature • during operation • during storage environmental category during operation according to IEC 60721 Environmental Product Declaration(EPD) Global Warming Potential [CO2 eq] total Global Warming Potential [CO2 eq] during manufacturing Global Warming Potential [CO2 eq] during operation Global Warming Potential [CO2 eq] after end of life Siemens Eco Profile (SEP) Installation/ mounting/ dimensions fastening method • of modules and accessories height	green 900 1 800 mcd -25 +70 °C -40 +80 °C 3M6, 3S2, 3B2, 3K6 (with relative air humidity of 10 95%, no condensation in operation permitted for all devices behind front panel) Yes 0.787 kg 0.566 kg 0.235 kg -0.015 kg Siemens EcoTech front plate mounting Front plate mounting Front plate mounting 40 mm
color of the light source light intensity Ambient conditions ambient temperature • during operation • during storage environmental category during operation according to IEC 60721 Environmental footprint Environmental Product Declaration(EPD) Global Warming Potential [CO2 eq] total Global Warming Potential [CO2 eq] during manufacturing Global Warming Potential [CO2 eq] after end of life Siemens Eco Profile (SEP) Installation/ mounting/ dimensions fastening method • of modules and accessories height width	green 900 1 800 mcd -25 +70 °C -40 +80 °C 3M6, 3S2, 3B2, 3K6 (with relative air humidity of 10 95%, no condensation in operation permitted for all devices behind front panel) Yes 0.787 kg 0.566 kg 0.235 kg -0.015 kg Siemens EcoTech front plate mounting Front plate mounting Front plate mounting 40 mm 30 mm
color of the light source light intensity Ambient conditions ambient temperature • during operation • during storage environmental category during operation according to IEC 60721 Environmental Froduct Declaration(EPD) Global Warming Potential [CO2 eq] total Global Warming Potential [CO2 eq] during manufacturing Global Warming Potential [CO2 eq] during operation Global Warming Potential [CO2 eq] after end of life Siemens Eco Profile (SEP) Installation/ mounting/ dimensions fastening method • of modules and accessories height width shape of the installation opening	green 900 1 800 mcd -25 +70 °C -40 +80 °C 3M6, 3S2, 3B2, 3K6 (with relative air humidity of 10 95%, no condensation in operation permitted for all devices behind front panel) Yes 0.787 kg 0.566 kg 0.235 kg -0.015 kg Siemens EcoTech front plate mounting Front plate mounting Front plate mounting 40 mm 30 mm round
color of the light source light intensity Ambient conditions ambient temperature • during operation • during storage environmental category during operation according to IEC 60721 Environmental Froduct Declaration(EPD) Global Warming Potential [CO2 eq] total Global Warming Potential [CO2 eq] during manufacturing Global Warming Potential [CO2 eq] during operation Global Warming Potential [CO2 eq] after end of life Siemens Eco Profile (SEP) Installation/ mounting/ dimensions fastening method • of modules and accessories height width shape of the installation opening mounting diameter	green 900 1 800 mcd -25 +70 °C -40 +80 °C 3M6, 3S2, 3B2, 3K6 (with relative air humidity of 10 95%, no condensation in operation permitted for all devices behind front panel) Yes 0.787 kg 0.566 kg 0.235 kg -0.015 kg Siemens EcoTech front plate mounting Front plate mounting 40 mm 30 mm round 22.3 mm
color of the light source light intensity Ambient conditions ambient temperature • during operation • during storage environmental category during operation according to IEC 60721 Environmental Froduct Declaration(EPD) Global Warming Potential [CO2 eq] total Global Warming Potential [CO2 eq] during manufacturing Global Warming Potential [CO2 eq] during operation Global Warming Potential [CO2 eq] after end of life Siemens Eco Profile (SEP) Installation/ mounting/ dimensions fastening method • of modules and accessories height width shape of the installation opening mounting diameter positive tolerance of installation diameter	green 900 1 800 mcd -25 +70 °C -40 +80 °C 3M6, 3S2, 3B2, 3K6 (with relative air humidity of 10 95%, no condensation in operation permitted for all devices behind front panel) Yes 0.787 kg 0.566 kg 0.235 kg -0.015 kg Siemens EcoTech front plate mounting Front plate mounting 40 mm 30 mm round 22.3 mm 0.4 mm
color of the light source light intensity Ambient conditions ambient temperature • during operation • during storage environmental category during operation according to IEC 60721 Environmental Product Declaration(EPD) Global Warming Potential [CO2 eq] total Global Warming Potential [CO2 eq] during manufacturing Global Warming Potential [CO2 eq] during operation Global Warming Potential [CO2 eq] after end of life Siemens Eco Profile (SEP) Installation/ mounting/ dimensions fastening method • of modules and accessories height width shape of the installation opening mounting diameter positive tolerance of installation diameter mounting height installation width	green 900 1 800 mcd -25 +70 °C -40 +80 °C 3M6, 3S2, 3B2, 3K6 (with relative air humidity of 10 95%, no condensation in operation permitted for all devices behind front panel) Yes 0.787 kg 0.566 kg 0.235 kg -0.015 kg Siemens EcoTech front plate mounting Front plate mounting Front plate mounting 40 mm 30 mm round 22.3 mm 0.4 mm 11.8 mm
color of the light source light intensity Ambient conditions ambient temperature • during operation • during storage environmental category during operation according to IEC 60721 Environmental Froduct Declaration(EPD) Global Warming Potential [CO2 eq] total Global Warming Potential [CO2 eq] during manufacturing Global Warming Potential [CO2 eq] during operation Global Warming Potential [CO2 eq] after end of life Siemens Eco Profile (SEP) Installation/ mounting/ dimensions fastening method • of modules and accessories height width shape of the installation opening mounting diameter positive tolerance of installation diameter mounting height	green 900 1 800 mcd -25 +70 °C -40 +80 °C 3M6, 3S2, 3B2, 3K6 (with relative air humidity of 10 95%, no condensation in operation permitted for all devices behind front panel) Yes 0.787 kg 0.566 kg 0.235 kg -0.015 kg Siemens EcoTech front plate mounting Front plate mounting Front plate mounting 40 mm 30 mm round 22.3 mm 0.4 mm 11.8 mm 29.5 mm







Confirmation





Test Certificates

Marine / Shipping

other

Type Test Certificates/Test Report









Confirmation

Environment



Siemens EcoTech



Environmental Confirmations

Further information

Information on the packaging

https://support.industry.siemens.com/cs/ww/en/view/109813875

Information- and Downloadcenter (Catalogs, Brochures,...)

https://www.siemens.com/ic10

Industry Mall (Online ordering system)

https://mall.industry.siemens.com/mall/en/en/Catalog/product?mlfb=3SU1102-6AA40-1AA0

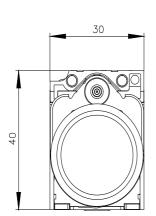
Cax online generator

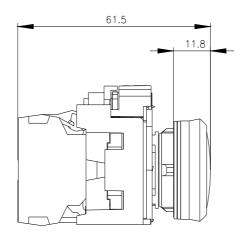
http://support.automation.siemens.com/WW/CAXorder/default.aspx?lang=en&mlfb=3SU1102-6AA40-1AA0

Service&Support (Manuals, Certificates, Characteristics, FAQs,...)

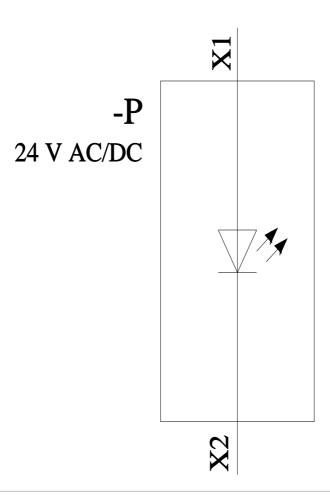
https://support.industry.siemens.com/cs/ww/en/ps/3SU1102-6AA40-1AA0

Image database (product images, 2D dimension drawings, 3D models, device circuit diagrams, EPLAN macros, ...) http://www.automation.siemens.com/bilddb/cax_de.aspx?mlfb=3SU1102-6AA40-1AA0&lang=en









last modified: 3/11/2024 🖸

Mouser Electronics

Authorized Distributor

Click to View Pricing, Inventory, Delivery & Lifecycle Information:

Siemens:

3SU11026AA401AA0