3SU1102-6AA20-1AA0

Data sheet



Indicator lights, 22 mm, round, plastic, red, lens, smooth, with holder, LED module, with integrated LED 24 V AC/DC, screw terminal





product brand name	SIRIUS ACT
product designation	Indicator lights
design of the product	Complete unit
product type designation	3SU1
product line	Plastic, black, 22 mm
manufacturer's article number	
• of supplied LED module	3SU1401-1BB20-1AA0
of the supplied holder	3SU1550-0AA10-0AA0
of supplied repeater	3SU1001-6AA20-0AA0
Enclosure	
number of command points	1
Actuator	
product extension optional light source	Yes
color	
of the actuating element	red
material of the actuating element	plastic
shape of the actuating element	round
outer diameter of the actuating element	29.45 mm
Front ring	
product component front ring	No
Holder	
material of the holder	Plastic
Display	
number of LED modules	1
General technical data	
product component light source	Yes
insulation voltage rated value	320 V
degree of pollution	3
surge voltage resistance rated value	4 kV
protection class IP	IP66, IP67, IP69(IP69K)
of the terminal	IP20
degree of protection NEMA rating	1, 2, 3, 3R, 4, 4X, 12, 13
shock resistance	
 according to IEC 60068-2-27 	sinusoidal half-wave 15g / 11 ms
for railway applications according to EN 61373	Category 1, Class B
vibration resistance	
according to IEC 60068-2-6	10 500 Hz: 5g

for railway applications according to EN 61373	Category 1, Class B
reference code according to IEC 81346-2	P
Substance Prohibitance (Date)	10/01/2014
SVHC substance name	Lead monoxide (lead oxide) - 1317-36-8 2-methyl-1-(4-methylthiophenyl)-2-morpholinopropan-1-one - 71868-10-5
Supply voltage	
type of voltage of the supply voltage of the light source	AC/DC
supply voltage of the light source at AC	
at 50 Hz rated value	24 V
at 60 Hz rated value	24 V
at 60 Hz rated value	24 24 V
supply voltage of the light source at DC rated value	
•	24 V
•	24 24 V
relative negative tolerance of the supply voltage	20 %
relative positive tolerance of the supply voltage	20 %
Control circuit/ Control	
inrush current maximum	2 A
Connections/ Terminals	
type of electrical connection	other
of modules and accessories	Screw-type terminal
type of connectable conductor cross-sections	2.2.2
solid with core end processing	2x (0.5 0.75 mm²)
solid with core end processing solid without core end processing	2x (1.0 1.5 mm²)
finely stranded with core end processing	2x (0.5 1.5 mm²)
finely stranded without core end processing	2x (1,0 1,5 mm²)
for AWG cables	2x (18 14)
tightening torque of the screws in the bracket	1 1.2 N·m
tightening torque with screw-type terminals	0.8 0.9 N·m
Lamp	0.0 0.3 N III
•	LED
type of light source	red
light intensity	450 1 120 mcd
light intensity	430 1 120 mod
Ambient conditions	
Ambient conditions	
ambient temperature	25 ±70 °C
ambient temperature • during operation	-25 +70 °C
ambient temperature • during operation • during storage	-40 +80 °C
ambient temperature • during operation	
ambient temperature	-40 +80 °C 3M6, 3S2, 3B2, 3K6 (with relative air humidity of 10 95%, no condensation in
ambient temperature	-40 +80 °C 3M6, 3S2, 3B2, 3K6 (with relative air humidity of 10 95%, no condensation in
ambient temperature	-40 +80 °C 3M6, 3S2, 3B2, 3K6 (with relative air humidity of 10 95%, no condensation in operation permitted for all devices behind front panel)
ambient temperature	-40 +80 °C 3M6, 3S2, 3B2, 3K6 (with relative air humidity of 10 95%, no condensation in operation permitted for all devices behind front panel) Yes
ambient temperature • during operation • during storage environmental category during operation according to IEC 60721 Environmental footprint Environmental Product Declaration(EPD) Global Warming Potential [CO2 eq] total	-40 +80 °C 3M6, 3S2, 3B2, 3K6 (with relative air humidity of 10 95%, no condensation in operation permitted for all devices behind front panel) Yes 0.787 kg
ambient temperature • during operation • during storage environmental category during operation according to IEC 60721 Environmental footprint Environmental Product Declaration(EPD) Global Warming Potential [CO2 eq] total Global Warming Potential [CO2 eq] during manufacturing	-40 +80 °C 3M6, 3S2, 3B2, 3K6 (with relative air humidity of 10 95%, no condensation in operation permitted for all devices behind front panel) Yes 0.787 kg 0.566 kg
ambient temperature	-40 +80 °C 3M6, 3S2, 3B2, 3K6 (with relative air humidity of 10 95%, no condensation in operation permitted for all devices behind front panel) Yes 0.787 kg 0.566 kg 0.235 kg
ambient temperature • during operation • during storage environmental category during operation according to IEC 60721 Environmental footprint Environmental Product Declaration(EPD) Global Warming Potential [CO2 eq] total Global Warming Potential [CO2 eq] during manufacturing Global Warming Potential [CO2 eq] during operation Global Warming Potential [CO2 eq] after end of life	-40 +80 °C 3M6, 3S2, 3B2, 3K6 (with relative air humidity of 10 95%, no condensation in operation permitted for all devices behind front panel) Yes 0.787 kg 0.566 kg 0.235 kg -0.015 kg
ambient temperature • during operation • during storage environmental category during operation according to IEC 60721 Environmental footprint Environmental Product Declaration(EPD) Global Warming Potential [CO2 eq] total Global Warming Potential [CO2 eq] during manufacturing Global Warming Potential [CO2 eq] during operation Global Warming Potential [CO2 eq] after end of life Siemens Eco Profile (SEP)	-40 +80 °C 3M6, 3S2, 3B2, 3K6 (with relative air humidity of 10 95%, no condensation in operation permitted for all devices behind front panel) Yes 0.787 kg 0.566 kg 0.235 kg -0.015 kg
ambient temperature • during operation • during storage environmental category during operation according to IEC 60721 Environmental footprint Environmental Product Declaration(EPD) Global Warming Potential [CO2 eq] total Global Warming Potential [CO2 eq] during manufacturing Global Warming Potential [CO2 eq] during operation Global Warming Potential [CO2 eq] after end of life Siemens Eco Profile (SEP) Installation/ mounting/ dimensions	-40 +80 °C 3M6, 3S2, 3B2, 3K6 (with relative air humidity of 10 95%, no condensation in operation permitted for all devices behind front panel) Yes 0.787 kg 0.566 kg 0.235 kg -0.015 kg Siemens EcoTech
ambient temperature • during operation • during storage environmental category during operation according to IEC 60721 Environmental footprint Environmental Product Declaration(EPD) Global Warming Potential [CO2 eq] total Global Warming Potential [CO2 eq] during manufacturing Global Warming Potential [CO2 eq] during operation Global Warming Potential [CO2 eq] after end of life Siemens Eco Profile (SEP) Installation/ mounting/ dimensions fastening method	-40 +80 °C 3M6, 3S2, 3B2, 3K6 (with relative air humidity of 10 95%, no condensation in operation permitted for all devices behind front panel) Yes 0.787 kg 0.566 kg 0.235 kg -0.015 kg Siemens EcoTech front plate mounting
ambient temperature	-40 +80 °C 3M6, 3S2, 3B2, 3K6 (with relative air humidity of 10 95%, no condensation in operation permitted for all devices behind front panel) Yes 0.787 kg 0.566 kg 0.235 kg -0.015 kg Siemens EcoTech front plate mounting Front plate mounting
ambient temperature	-40 +80 °C 3M6, 3S2, 3B2, 3K6 (with relative air humidity of 10 95%, no condensation in operation permitted for all devices behind front panel) Yes 0.787 kg 0.566 kg 0.235 kg -0.015 kg Siemens EcoTech front plate mounting Front plate mounting Front plate mounting 40 mm
ambient temperature	-40 +80 °C 3M6, 3S2, 3B2, 3K6 (with relative air humidity of 10 95%, no condensation in operation permitted for all devices behind front panel) Yes 0.787 kg 0.566 kg 0.235 kg -0.015 kg Siemens EcoTech front plate mounting Front plate mounting Front plate mounting 40 mm 30 mm
ambient temperature	-40 +80 °C 3M6, 3S2, 3B2, 3K6 (with relative air humidity of 10 95%, no condensation in operation permitted for all devices behind front panel) Yes 0.787 kg 0.566 kg 0.235 kg -0.015 kg Siemens EcoTech front plate mounting Front plate mounting 40 mm 30 mm round
ambient temperature	-40 +80 °C 3M6, 3S2, 3B2, 3K6 (with relative air humidity of 10 95%, no condensation in operation permitted for all devices behind front panel) Yes 0.787 kg 0.566 kg 0.235 kg -0.015 kg Siemens EcoTech front plate mounting Front plate mounting 40 mm 30 mm round 22.3 mm
ambient temperature	-40 +80 °C 3M6, 3S2, 3B2, 3K6 (with relative air humidity of 10 95%, no condensation in operation permitted for all devices behind front panel) Yes 0.787 kg 0.566 kg 0.235 kg -0.015 kg Siemens EcoTech front plate mounting Front plate mounting 40 mm 30 mm round 22.3 mm 0.4 mm
ambient temperature • during operation • during storage environmental category during operation according to IEC 60721 Environmental footprint Environmental Product Declaration(EPD) Global Warming Potential [CO2 eq] total Global Warming Potential [CO2 eq] during manufacturing Global Warming Potential [CO2 eq] during operation Global Warming Potential [CO2 eq] after end of life Siemens Eco Profile (SEP) Installation/ mounting/ dimensions fastening method • of modules and accessories height width shape of the installation opening mounting diameter positive tolerance of installation diameter mounting height	-40 +80 °C 3M6, 3S2, 3B2, 3K6 (with relative air humidity of 10 95%, no condensation in operation permitted for all devices behind front panel) Yes 0.787 kg 0.566 kg 0.235 kg -0.015 kg Siemens EcoTech front plate mounting Front plate mounting 40 mm 30 mm round 22.3 mm 0.4 mm 11.8 mm
ambient temperature	-40 +80 °C 3M6, 3S2, 3B2, 3K6 (with relative air humidity of 10 95%, no condensation in operation permitted for all devices behind front panel) Yes 0.787 kg 0.566 kg 0.235 kg -0.015 kg Siemens EcoTech front plate mounting Front plate mounting Front plate mounting 20 mm 10 mm 11.8 mm 29.5 mm
ambient temperature • during operation • during storage environmental category during operation according to IEC 60721 Environmental Froduct Declaration(EPD) Global Warming Potential [CO2 eq] total Global Warming Potential [CO2 eq] during manufacturing Global Warming Potential [CO2 eq] during operation Global Warming Potential [CO2 eq] after end of life Siemens Eco Profile (SEP) Installation/ mounting/ dimensions fastening method • of modules and accessories height width shape of the installation opening mounting diameter positive tolerance of installation diameter mounting height installation width installation depth	-40 +80 °C 3M6, 3S2, 3B2, 3K6 (with relative air humidity of 10 95%, no condensation in operation permitted for all devices behind front panel) Yes 0.787 kg 0.566 kg 0.235 kg -0.015 kg Siemens EcoTech front plate mounting Front plate mounting Front plate mounting 20 mm 10 mm 11.8 mm 29.5 mm





Confirmation





Type Test Certificates/Test Report

Marine / Shipping other Environment









Confirmation



Environment



Further information

Information on the packaging

https://support.industry.siemens.com/cs/ww/en/view/109813875

Information- and Downloadcenter (Catalogs, Brochures,...)

https://www.siemens.com/ic10

Industry Mall (Online ordering system)

https://mall.industry.siemens.com/mall/en/en/Catalog/product?mlfb=3SU1102-6AA20-1AA0

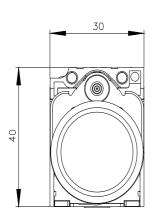
Cax online generator

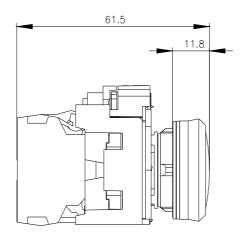
http://support.automation.siemens.com/WW/CAXorder/default.aspx?lang=en&mlfb=3SU1102-6AA20-1AA0

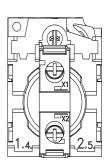
Service&Support (Manuals, Certificates, Characteristics, FAQs,...)

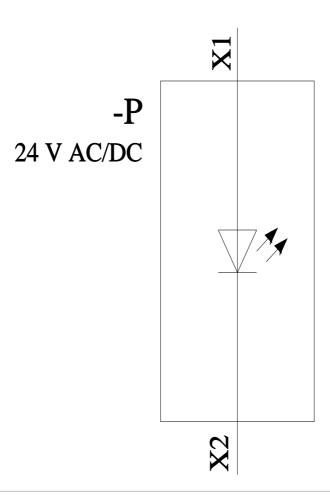
https://support.industry.siemens.com/cs/ww/en/ps/3SU1102-6AA20-1AA0

Image database (product images, 2D dimension drawings, 3D models, device circuit diagrams, EPLAN macros, ...) http://www.automation.siemens.com/bilddb/cax_de.aspx?mlfb=3SU1102-6AA20-1AA0&lang=en









last modified: 3/11/2024 🖸

Mouser Electronics

Authorized Distributor

Click to View Pricing, Inventory, Delivery & Lifecycle Information:

Siemens:

3SU11026AA201AA0