# **SIEMENS**

### **Data sheet**

### 3SU1100-2BM60-1NA0

Siemens EcoTech



Selector switch, illuminable, 22 mm, round, plastic, white, selector switch, short, 3 switch positions I>O<II, momentary contact type, 10:30h/12h/13:30h, with holder, 1 NO. 1 NO. screw terminal



product type designation design of the product product type designation product type designation product type designation product type designation product tine manufacturer's article number  • of supplied contact module at position 1 • of supplied contact module at position 2 • of the supplied contact module at position 2 • of the supplied holder • of the supplied actuator  • of the supplied actuator  Inclosure  number of command points 1 Actuator  design of the actuating element principle of operation of the actuating element principle of operation of the actuating element material of the actuating element material of the actuating element material of the actuating element plastic shape of the actuating element number of contact modules 2 number of switching positions 3 actuating angle • clockwise • anticlockwise  Front ring product component front ring design of the front ring material of the holder plastic black  Holder material of the holder  Plastic  Plastic  Plastic  Plastic  Plastic  Plastic  Plastic  Plastic  Product component light source No  No  No	production and the second seco	
product type designation product line product line manufacturer's article number  • of supplied contact module at position 1 • of supplied contact module at position 2 • of the supplied contact module at position 2 • of the supplied holder • of the supplied actuator  Inclusive supplied contact module at position 2 • of the supplied actuator  Inclusive supplied actuator  Inclusive supplied actuator  Inclusive supplied actuating element principle of operation of the actuating element principle of operation of the actuating element principle of operation of the actuating element white material of the actuating element white material of the actuating element put diameter of the actuating element supplied contact modules shape of the actuating element subter of contact modules 2 sumber of switching positions 3 actuating angle • clockwise • anticlockwise  Front ring product component front ring design of the front ring standard material of the holder  Plastic  Plastic  Plastic  Plastic  Plastic  Plastic  Plastic  Display  number of LED modules  0  Ceneral technical data  product function positive opening No	product designation	Selector switches
product line Plastic, black, 22 mm  manufacturer's article number  • of supplied contact module at position 1 • of supplied contact module at position 2 • of the supplied contact module at position 2 • of the supplied actuator 3SU1400-1AA10-1BA0 • of the supplied actuator 3SU1002-2BM60-0AA0  * of the supplied actuator 4Su1002-2BM60-0AA0  * of the supplied actuating element 5Su1002-2BM60-0AA0  * of the actuating element 6Su102-2BM60-0AA0  * of the actuating element 7Su102-2BM60-0AA0  * of the actuating element 8Su1002-2BM60-0AA0  * of the actuating element 9Dissilo 1Su102-2BM60-0AA0  * of the actuating element 9Dissilo 1Su102-2BM60-0	design of the product	Complete unit
manufacturer's article number  of supplied contact module at position 1 of supplied contact module at position 2 of the supplied contact module at position 2 of the supplied contact module at position 2 of the supplied actuator  Sul1400-1AA10-1BA0 of the supplied actuator  Sul1650-0AA10-0AA0  The supplied actuator  Selector, short  Selector,	product type designation	3SU1
of supplied contact module at position 1     of supplied contact module at position 2     of the supplied holder     of the supplied holder     of the supplied actuator     of the supplied actuator     substitution of the supplied actuator  Inclosure  number of command points  Actuator  design of the actuating element     principle of operation of the actuating element     principle of operation of the actuating element     principle of operation of the actuating element     principle of the actuating element     principle of the actuating element     product extension optional light source     color of the actuating element     plastic     shape of the actuating element     substituting element     outer diameter of the actuating element     number of switching positions     actuating angle     elockwise     enticloskwise     enticloskwise     enticloskwise     enticloskwise     enticloskwise     front ring     product component front ring     design of the front ring     material of the front ring     design of the front ring     plastic     color of the front ring     color of the	product line	Plastic, black, 22 mm
of supplied contact module at position 2     of the supplied holder     of the supplied actuator      design of the actuating element     principle of operation of the actuating element     product extension optional light source     color of the actuating element     product extension optional light source     ves     color of the actuating element     plastic     shape of the actuating element     outer diameter of the actuating element     supplied actuating element     outer diameter of the actuating element     as a manual el	manufacturer's article number	
of the supplied holder     of the supplied actuator      Sul1002-28M60-0AA0  Enclosure number of command points      1  Actuator  design of the actuating element     principle of operation of the actuating element     principle of operation of the actuating element     product extension optional light source     color of the actuating element     material of the actuating element     plastic     shape of the actuating element     outer diameter of the a	<ul> <li>of supplied contact module at position 1</li> </ul>	3SU1400-1AA10-1BA0
of the supplied actuator  Enclosure  number of command points  Actuator  design of the actuating element principle of operation of the actuating element product extension optional light source color of the actuating element material of the actuating element public design of the actuating element product extension optional light source color of the actuating element plastic shape of the actuating element outer diameter of the actuating element number of contact modules 2 number of switching positions 3 actuating angle clockwise anticlockwise 45°  Front ring product component front ring design of the front ring material of the front ring plastic color of the front ring plastic color of the front ring plastic plastic  Plastic  General tochnical data product function positive opening No	<ul> <li>of supplied contact module at position 2</li> </ul>	3SU1400-1AA10-1BA0
Enclosure number of command points 1 Actuator  design of the actuating element Selector, short principle of operation of the actuating element momentary contact, 2x45° (10:30 h/12 h/13:30 h), return on both sides product extension optional light source Yes color of the actuating element white material of the actuating element plastic shape of the actuating element round outer diameter of the actuating element 32.3 mm number of contact modules 2 number of switching positions 3 actuating angle elockwise 45° enticlockwise 45°  Front ring product component front ring Yes design of the front ring plastic color of the front ring black Holder material of the holder Plastic  Display number of LED modules 0 General technical data product function positive opening No	<ul> <li>of the supplied holder</li> </ul>	3SU1550-0AA10-0AA0
number of command points  Actuator  design of the actuating element momentary contact, 2x45° (10:30 h/12 h/13:30 h), return on both sides product extension optional light source Yes color of the actuating element white material of the actuating element plastic shape of the actuating element round outer diameter of the actuating element 32.3 mm number of contact modules 2 number of switching positions 3 actuating angle clockwise 45°  • anticlockwise 45°  Front ring yeroduct component front ring standard material of the front ring plastic color of the front ring black holder plastic color of the front ring black holder plastic color of the holder plastic color of the holder plastic color of the holder podules 0  General technical data product function positive opening No	<ul> <li>of the supplied actuator</li> </ul>	3SU1002-2BM60-0AA0
Actuator  design of the actuating element Selector, short principle of operation of the actuating element momentary contact, 2x45° (10:30 h/12 h/13:30 h), return on both sides product extension optional light source Yes color of the actuating element white material of the actuating element plastic shape of the actuating element round outer diameter of the actuating element 32.3 mm number of contact modules 2 number of switching positions 3 actuating angle	Enclosure	
design of the actuating element principle of operation of the actuating element product extension optional light source color of the actuating element material of the actuating element outer diameter of the actuating element number of contact modules electivities actuating angle electivities actuating angle product component front ring material of the front ring material of the holder Display number of LED modules  0 General technical data product function positive opening No  Pes  design of the actuating element momentary contact, 2x45° (10:30 h/12 h/13:30 h), return on both sides prometary contact, 2x45° (10:30 h/12 h/13:30 h), return on both sides prometary contact, 2x45° (10:30 h/12 h/13:30 h), return on both sides press yeas placed the section, actually	number of command points	1
principle of operation of the actuating element product extension optional light source color of the actuating element material of the actuating element shape of the actuating element outer diameter of the actuating element number of contact modules number of switching positions actuating angle clockwise anticlockwise anticlockwise front ring product component front ring design of the front ring material of the front ring tolor of the front ring black toloder material of the holder Display number of LED modules 0 General technical data product function positive opening No	Actuator	
product extension optional light source  color of the actuating element  material of the actuating element  shape of the actuating element  outer diameter of the actuating element  number of contact modules  number of switching positions  actuating angle  clockwise  shape of the actuating element  32.3 mm  number of switching positions  actuating angle  clockwise  shape of the front ring  product component front ring  front ring  product component front ring  front ring  product front ring  plastic  color of the front ring  black  Holder  material of the holder  Plastic  Display  number of LED modules  O  General technical data  product function positive opening  No	design of the actuating element	Selector, short
color of the actuating element plastic  shape of the actuating element round  outer diameter of the actuating element 32,3 mm  number of contact modules 2 number of switching positions 3 actuating angle  • clockwise 45°  • anticlockwise 45°  Front ring  product component front ring standard material of the front ring plastic  color of the front ring black  Holder  material of the holder Plastic  Display  number of LED modules 0  General technical data  product function positive opening No	principle of operation of the actuating element	momentary contact, 2x45° (10:30 h/12 h/13:30 h), return on both sides
material of the actuating element round outer diameter of the actuating element 32.3 mm number of contact modules 2 number of switching positions 3 actuating angle • clockwise 45° • anticlockwise 45° Front ring product component front ring 45andard 45anda	product extension optional light source	Yes
shape of the actuating element outer diameter of the actuating element number of contact modules 2 number of switching positions 3 actuating angle • clockwise • anticlockwise • anticlockwise  Front ring product component front ring design of the front ring material of the front ring tolor of the front ring material of the holder  material of the holder  plastic  plisplay number of LED modules 0 General technical data product function positive opening No	color of the actuating element	white
outer diameter of the actuating element number of contact modules 2 number of switching positions 3 actuating angle • clockwise • anticlockwise  • anticlockwise  Front ring  product component front ring design of the front ring material of the front ring tolor of the front ring material of the holder  material of the holder  Display number of LED modules  General technical data product function positive opening  No	material of the actuating element	plastic
number of contact modules 2 number of switching positions 3 actuating angle  • clockwise 45°  • anticlockwise 45°  Front ring  product component front ring Yes design of the front ring plastic color of the front ring black  Holder  material of the holder Plastic  Display number of LED modules 0  General technical data product function positive opening No	shape of the actuating element	round
number of switching positions  actuating angle  • clockwise • anticlockwise  • anticlockwise  Front ring  product component front ring  design of the front ring  material of the front ring  color of the front ring  material of the holder  material of the holder  Plastic  Display  number of LED modules  O  General technical data  product function positive opening  No	outer diameter of the actuating element	32.3 mm
actuating angle  • clockwise  • anticlockwise  45°  Front ring  product component front ring  design of the front ring  material of the front ring  color of the front ring  black  Holder  material of the holder  Plastic  Display  number of LED modules  General technical data  product function positive opening  No	number of contact modules	2
■ clockwise	number of switching positions	3
● anticlockwise 45°  Front ring  product component front ring Yes  design of the front ring standard material of the front ring plastic  color of the front ring black  Holder  material of the holder Plastic  Display number of LED modules 0  General technical data product function positive opening No	actuating angle	
Front ring product component front ring design of the front ring material of the front ring color of the front ring black Holder material of the holder Plastic  Display number of LED modules  General technical data product function positive opening  No	• clockwise	45°
product component front ring  design of the front ring  material of the front ring  color of the front ring  black  Holder  material of the holder  Plastic  Display  number of LED modules  General technical data  product function positive opening  Yes  standard  plastic  plastic  O  O  O  O  O  O  O  O  O  O  O  O  O	anticlockwise	45°
design of the front ring material of the front ring plastic color of the front ring black Holder material of the holder Plastic  Display number of LED modules  General technical data product function positive opening  standard plastic  plastic  0  No	Front ring	
material of the front ring plastic color of the front ring black  Holder material of the holder Plastic  Display number of LED modules 0  General technical data product function positive opening No	product component front ring	Yes
color of the front ring black  Holder  material of the holder Plastic  Display number of LED modules 0  General technical data product function positive opening No	design of the front ring	standard
Holder material of the holder  Plastic  Display number of LED modules  General technical data product function positive opening  No	material of the front ring	plastic
material of the holder Plastic  Display  number of LED modules 0  General technical data product function positive opening No	color of the front ring	black
Display  number of LED modules  General technical data product function positive opening  No	Holder	
number of LED modules 0  General technical data  product function positive opening No	material of the holder	Plastic
General technical data product function positive opening No	Display	
product function positive opening No	number of LED modules	0
· · · · · ·	General technical data	
product component light source No	product function positive opening	No
	product component light source	No

SIRIUS ACT

insulation voltage rated value	500 V
degree of pollution	3
type of voltage of the operating voltage	AC/DC
	6 kV
surge voltage resistance rated value	
protection class IP	IP66, IP67, IP69(IP69K)
• of the terminal	IP20
degree of protection NEMA rating	1, 2, 3, 3R, 4, 4X, 12, 13
shock resistance	
• according to IEC 60068-2-27	sinusoidal half-wave 15g / 11 ms
for railway applications according to EN 61373	Category 1, Class B
vibration resistance	
<ul> <li>according to IEC 60068-2-6</li> </ul>	10 500 Hz: 5g
<ul> <li>for railway applications according to EN 61373</li> </ul>	Category 1, Class B
operating frequency maximum	1 800 1/h
mechanical service life (operating cycles) typical	1 000 000
electrical endurance (operating cycles) typical	10 000 000
thermal current	10 A
reference code according to IEC 81346-2	S
continuous current of the C characteristic MCB	10 A; for a short-circuit current smaller than 400 A
continuous current of the quick DIAZED fuse link	10 A
continuous current of the DIAZED fuse link gG	10 A
Substance Prohibitance (Date)	10/01/2014
operating voltage	
• at AC	
— at 50 Hz rated value	5 500 V
— at 60 Hz rated value	5 500 V
at DC rated value	5 500 V
Power Electronics	·
contact reliability	One maloperation per 100 million (17 V, 5 mA), one maloperation per 10 million
	(5 V, 1 mA)
Auxiliary circuit	
design of the contact of auxiliary contacts	Silver alloy
design of the contact of auxiliary contacts number of NC contacts for auxiliary contacts	Silver alloy 0
· · ·	
number of NC contacts for auxiliary contacts	0
number of NC contacts for auxiliary contacts number of NO contacts for auxiliary contacts	0
number of NC contacts for auxiliary contacts number of NO contacts for auxiliary contacts Connections/ Terminals	0 2
number of NC contacts for auxiliary contacts number of NO contacts for auxiliary contacts Connections/ Terminals type of electrical connection	0 2 screw terminal
number of NC contacts for auxiliary contacts number of NO contacts for auxiliary contacts  Connections/ Terminals  type of electrical connection  • of modules and accessories  type of connectable conductor cross-sections	0 2 screw terminal Screw-type terminal
number of NC contacts for auxiliary contacts number of NO contacts for auxiliary contacts Connections/ Terminals type of electrical connection  • of modules and accessories	o 2 screw terminal Screw-type terminal  2x (0.5 0.75 mm²)
number of NC contacts for auxiliary contacts number of NO contacts for auxiliary contacts  Connections/ Terminals  type of electrical connection  • of modules and accessories  type of connectable conductor cross-sections  • solid with core end processing	screw terminal Screw-type terminal  2x (0.5 0.75 mm²) 2x (1.0 1.5 mm²)
number of NC contacts for auxiliary contacts number of NO contacts for auxiliary contacts  Connections/ Terminals  type of electrical connection	0 2 screw terminal Screw-type terminal  2x (0.5 0.75 mm²) 2x (1.0 1.5 mm²) 2x (0.5 1.5 mm²)
number of NC contacts for auxiliary contacts number of NO contacts for auxiliary contacts  Connections/ Terminals  type of electrical connection	0 2 screw terminal Screw-type terminal  2x (0.5 0.75 mm²) 2x (1.0 1.5 mm²) 2x (0.5 1.5 mm²) 2x (0.5 1.5 mm²)
number of NC contacts for auxiliary contacts number of NO contacts for auxiliary contacts  Connections/ Terminals  type of electrical connection	0 2 screw terminal Screw-type terminal  2x (0.5 0.75 mm²) 2x (1.0 1.5 mm²) 2x (0.5 1.5 mm²) 2x (1,0 1,5 mm²) 2x (1,0 1,5 mm²)
number of NC contacts for auxiliary contacts number of NO contacts for auxiliary contacts  Connections/ Terminals  type of electrical connection	0 2 screw terminal Screw-type terminal  2x (0.5 0.75 mm²) 2x (1.0 1.5 mm²) 2x (0.5 1.5 mm²) 2x (0.5 1.5 mm²) 2x (1,0 1,5 mm²) 2x (1,0 1,5 mm²) 1 1.2 N·m
number of NC contacts for auxiliary contacts number of NO contacts for auxiliary contacts  Connections/ Terminals  type of electrical connection	0 2 screw terminal Screw-type terminal  2x (0.5 0.75 mm²) 2x (1.0 1.5 mm²) 2x (0.5 1.5 mm²) 2x (1,0 1,5 mm²) 2x (1,0 1,5 mm²)
number of NC contacts for auxiliary contacts number of NO contacts for auxiliary contacts  Connections/ Terminals  type of electrical connection	0 2 screw terminal Screw-type terminal  2x (0.5 0.75 mm²) 2x (1.0 1.5 mm²) 2x (0.5 1.5 mm²) 2x (0.5 1.5 mm²) 2x (1,0 1,5 mm²) 2x (1,0 1,5 mm²) 1 1.2 N·m
number of NC contacts for auxiliary contacts number of NO contacts for auxiliary contacts  Connections/ Terminals  type of electrical connection	0 2 screw terminal Screw-type terminal  2x (0.5 0.75 mm²) 2x (1.0 1.5 mm²) 2x (0.5 1.5 mm²) 2x (0.5 1.5 mm²) 2x (1,0 1,5 mm²) 2x (1,0 1,5 mm²) 0x (18 14) 1 1.2 N·m 0.8 0.9 N·m
number of NC contacts for auxiliary contacts number of NO contacts for auxiliary contacts  Connections/ Terminals  type of electrical connection	0 2  screw terminal Screw-type terminal  2x (0.5 0.75 mm²) 2x (1.0 1.5 mm²) 2x (0.5 1.5 mm²) 2x (0.5 1.5 mm²) 2x (1,0 1,5 mm²) 2x (1,0 1,5 mm²) 0.8 0.9 N·m
number of NC contacts for auxiliary contacts number of NO contacts for auxiliary contacts  Connections/ Terminals  type of electrical connection	0 2  screw terminal Screw-type terminal  2x (0.5 0.75 mm²) 2x (1.0 1.5 mm²) 2x (0.5 1.5 mm²) 2x (0.5 1.5 mm²) 2x (1,0 1,5 mm²)
number of NC contacts for auxiliary contacts number of NO contacts for auxiliary contacts  Connections/ Terminals  type of electrical connection	0 2  screw terminal Screw-type terminal  2x (0.5 0.75 mm²) 2x (1.0 1.5 mm²) 2x (0.5 1.5 mm²) 2x (1,0 1,5 mm²) 2x (1,0 1,5 mm²) 2x (18 14) 1 1.2 N·m 0.8 0.9 N·m
number of NC contacts for auxiliary contacts number of NO contacts for auxiliary contacts  Connections/ Terminals  type of electrical connection	0 2  screw terminal Screw-type terminal  2x (0.5 0.75 mm²) 2x (1.0 1.5 mm²) 2x (0.5 1.5 mm²) 2x (0.5 1.5 mm²) 2x (1,0 1,5 mm²)
number of NC contacts for auxiliary contacts number of NO contacts for auxiliary contacts  Connections/ Terminals  type of electrical connection	0 2  screw terminal Screw-type terminal  2x (0.5 0.75 mm²) 2x (1.0 1.5 mm²) 2x (0.5 1.5 mm²) 2x (1,0 1,5 mm²) 2x (1,0 1,5 mm²) 2x (18 14) 1 1.2 N·m 0.8 0.9 N·m
number of NC contacts for auxiliary contacts number of NO contacts for auxiliary contacts  Connections/ Terminals  type of electrical connection	0 2  screw terminal Screw-type terminal  2x (0.5 0.75 mm²) 2x (1.0 1.5 mm²) 2x (0.5 1.5 mm²) 2x (1,0 1,5 mm²) 2x (1,0 1,5 mm²) 2x (18 14) 1 1.2 N·m 0.8 0.9 N·m
number of NC contacts for auxiliary contacts number of NO contacts for auxiliary contacts  Connections/ Terminals  type of electrical connection	0 2  screw terminal Screw-type terminal  2x (0.5 0.75 mm²) 2x (1.0 1.5 mm²) 2x (0.5 1.5 mm²) 2x (1,0 1,5 mm²) 2x (1,0 1,5 mm²) 2x (18 14) 1 1.2 N·m 0.8 0.9 N·m
number of NC contacts for auxiliary contacts number of NO contacts for auxiliary contacts  Connections/ Terminals  type of electrical connection	0 2  screw terminal Screw-type terminal  2x (0.5 0.75 mm²) 2x (1.0 1.5 mm²) 2x (0.5 1.5 mm²) 2x (1,0 1,5 mm²) 2x (18 14) 1 1.2 N·m 0.8 0.9 N·m  20 % 20 % 300 000 100 FIT
number of NC contacts for auxiliary contacts number of NO contacts for auxiliary contacts  Connections/ Terminals  type of electrical connection	0 2  screw terminal Screw-type terminal  2x (0.5 0.75 mm²) 2x (1.0 1.5 mm²) 2x (0.5 1.5 mm²) 2x (1,0 1,5 mm²) 2x (18 14) 1 1.2 N·m 0.8 0.9 N·m  20 % 20 % 300 000 100 FIT  -25 +70 °C -40 +80 °C
number of NC contacts for auxiliary contacts number of NO contacts for auxiliary contacts  Connections/ Terminals  type of electrical connection	0 2  screw terminal Screw-type terminal  2x (0.5 0.75 mm²) 2x (1.0 1.5 mm²) 2x (0.5 1.5 mm²) 2x (1,0 1,5 mm²) 2x (18 14) 1 1.2 N·m 0.8 0.9 N·m  20 % 20 % 300 000 100 FIT
number of NC contacts for auxiliary contacts number of NO contacts for auxiliary contacts  Connections/ Terminals  type of electrical connection	0 2  screw terminal Screw-type terminal  2x (0.5 0.75 mm²) 2x (1.0 1.5 mm²) 2x (0.5 1.5 mm²) 2x (1,0 1,5 mm²) 2x (1,0 1,5 mm²) 2x (18 14) 1 1.2 N·m 0.8 0.9 N·m  20 % 20 % 300 000 100 FIT  -25 +70 °C -40 +80 °C 3M6, 3S2, 3B2, 3C3, 3K6 (with relative air humidity of 10 95%, no
number of NC contacts for auxiliary contacts number of NO contacts for auxiliary contacts  Connections/ Terminals  type of electrical connection	0 2  screw terminal Screw-type terminal  2x (0.5 0.75 mm²) 2x (1.0 1.5 mm²) 2x (0.5 1.5 mm²) 2x (1,0 1,5 mm²) 2x (1,0 1,5 mm²) 2x (18 14) 1 1.2 N·m 0.8 0.9 N·m  20 % 20 % 300 000 100 FIT  -25 +70 °C -40 +80 °C 3M6, 3S2, 3B2, 3C3, 3K6 (with relative air humidity of 10 95%, no
number of NC contacts for auxiliary contacts number of NO contacts for auxiliary contacts  Connections/ Terminals  type of electrical connection	0 2  screw terminal Screw-type terminal  2x (0.5 0.75 mm²) 2x (1.0 1.5 mm²) 2x (0.5 1.5 mm²) 2x (1,0 1,5 mm²) 2x (1,0

0.566 kg
0.235 kg
-0.015 kg
Siemens EcoTech
Front plate mounting
40 mm
32.3 mm
round
22.3 mm
0.4 mm
28.8 mm
32.3 mm
49.7 mm

#### **General Product Approval**





Confirmation







**Test Certificates** 

Marine / Shipping

**Special Test Certific-**

Type Test Certificates/Test Report









other

Environment

Confirmation



Siemens EcoTech



**Environmental Confirmations** 

Information on the packaging

https://support.industry.siemens.com/cs/ww/en/view/109813875

Information- and Downloadcenter (Catalogs, Brochures,...)

https://www.siemens.com/ic10

Industry Mall (Online ordering system)

https://mall.industry.siemens.com/mall/en/en/Catalog/product?mlfb=3SU1100-2BM60-1NA0

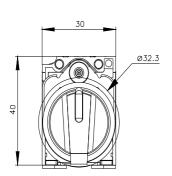
Cax online generator

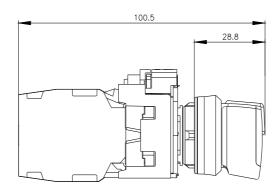
http://support.automation.siemens.com/WW/CAXorder/default.aspx?lang=en&mlfb=3SU1100-2BM60-1NA0

Service&Support (Manuals, Certificates, Characteristics, FAQs,...)

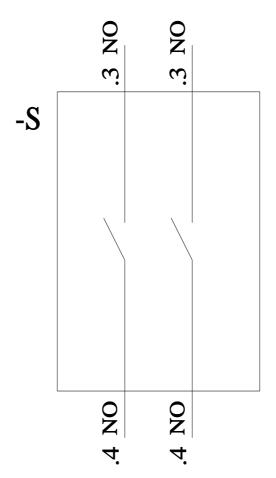
https://support.industry.siemens.com/cs/ww/en/ps/3SU1100-2BM60-1NA0

Image database (product images, 2D dimension drawings, 3D models, device circuit diagrams, EPLAN macros, ...) <a href="http://www.automation.siemens.com/bilddb/cax\_de.aspx?mlfb=3SU1100-2BM60-1NA0&lang=en">http://www.automation.siemens.com/bilddb/cax\_de.aspx?mlfb=3SU1100-2BM60-1NA0&lang=en</a>










last modified: 4/8/2024 🖸



## **Mouser Electronics**

**Authorized Distributor** 

Click to View Pricing, Inventory, Delivery & Lifecycle Information:

## Siemens:

3SU11002BM601NA0