SIEMENS

Data sheet

3SU1100-0AB10-1CA0



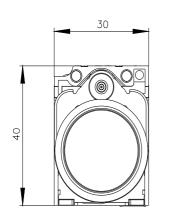
Pushbutton, 22 mm, round, plastic, black, pushbutton, flat, momentary contact type, with holder 1 NC, screw terminal

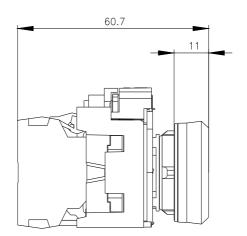
10.0 mm.0			
product brand name	SIRIUS ACT		
product designation	Pushbuttons		
design of the product	Complete unit		
product type designation	3SU1		
product line	Plastic, black, 22 mm		
manufacturer's article number			
 of supplied contact module at position 1 	<u>3SU1400-1AA10-1CA0</u>		
 of the supplied holder 	<u>3SU1550-0AA10-0AA0</u>		
 of the supplied actuator 	<u>3SU1000-0AB10-0AA0</u>		
number of command points	1		
Actuator			
design of the actuating element	Button, flat		
principle of operation of the actuating element	momentary contact type		
product extension optional light source	No		
color of the actuating element	black		
material of the actuating element	plastic		
shape of the actuating element	round		
outer diameter of the actuating element	29.45 mm		
number of contact modules	1		
Front ring			
product component front ring	Yes		
design of the front ring	Standard		
material of the front ring	plastic		
color of the front ring	black		
Holder			
material of the holder	Plastic		
Display			
number of LED modules	0		
General technical data			
product function positive opening	Yes		
product component light source	No		
insulation voltage rated value	500 V		
degree of pollution	3		
type of voltage of the operating voltage	AC/DC		
surge voltage resistance rated value	6 kV		
protection class IP	IP66, IP67, IP69(IP69K)		
• of the terminal	IP20		

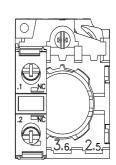
degree of protection NEMA rating	1, 2, 3, 3R, 4, 4X, 12, 13
shock resistance	
 according to IEC 60068-2-27 	sinusoidal half-wave 15g / 11 ms
 for railway applications according to EN 61373 	Category 1, Class B
vibration resistance	
 according to IEC 60068-2-6 	10 500 Hz: 5g
 for railway applications according to EN 61373 	Category 1, Class B
operating frequency maximum	3 600 1/h
mechanical service life (operating cycles) typical	10 000 000
electrical endurance (operating cycles) typical	10 000 000
thermal current	10 A
reference code according to IEC 81346-2	S
continuous current of the C characteristic MCB	10 A; for a short-circuit current smaller than 400 A
continuous current of the quick DIAZED fuse link	10 A
continuous current of the DIAZED fuse link gG	10 A
Substance Prohibitance (Date)	10/01/2014
operating voltage	
• at AC	
— at 50 Hz rated value	5 500 V
— at 60 Hz rated value	5 500 V
• at DC rated value	5 500 V
Power Electronics	
contact reliability	One maloperation per 100 million (17 V, 5 mA), one maloperation per 10 million
	(5 V, 1 mÅ)
Auxiliary circuit	
design of the contact of auxiliary contacts	Silver alloy
number of NC contacts for auxiliary contacts	1
number of NO contacts for auxiliary contacts	0
Connections/ Terminals	
type of electrical connection	screw terminal
 of modules and accessories 	Screw-type terminal
type of connectable conductor cross-sections	
 solid with core end processing 	2x (0.5 0.75 mm²)
 solid without core end processing 	2x (1.0 1.5 mm²)
 finely stranded with core end processing 	2x (0.5 1.5 mm²)
 finely stranded without core end processing 	2x (1,0 1,5 mm²)
 for AWG cables 	2x (18 14)
tightening torque of the screws in the bracket	1 1.2 N·m
tightening torque with screw-type terminals	0.8 0.9 N·m
Ambient conditions	
ambient temperature	
during operation	-25 +70 °C
during storage	-40 +80 °C
environmental category during operation according to IEC	3M6, 3S2, 3B2, 3C3, 3K6 (with relative air humidity of 10 95%, no
	condensation in operation permitted for all devices behind front panel)
Environmental footprint	
Environmental Product Declaration(EPD)	Yes
Global Warming Potential [CO2 eq] total	0.787 kg
Global Warming Potential [CO2 eq] during manufacturing	0.566 kg
Global Warming Potential [CO2 eq] during operation	0.235 kg
Global Warming Potential [CO2 eq] after end of life	-0.015 kg
Siemens Eco Profile (SEP)	Siemens EcoTech
Installation/ mounting/ dimensions	
fastening method	front plate mounting
of modules and accessories	Front plate mounting
height	40 mm
width	30 mm
shape of the installation opening	round
mounting diameter	22.3 mm
positive tolerance of installation diameter	0.4 mm
mounting height	11 mm

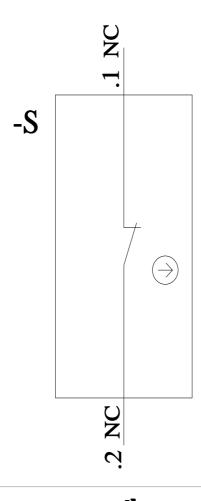
installation width		29.5	29.5 mm				
installation depth		49.7	mm				
Approvals Certificates							
General Product App	proval						
CE EG-Konf.	UK CA	<u>Confirmation</u>		cULus	EHC		
Test Certificates		Marine / Shipping					
Type Test Certific- ates/Test Report	<u>Special Test Certific-</u> <u>ate</u>	ABS	Lloyd's Register urs	PRS	RINA		
other	Environment						
<u>Confirmation</u>	EPD	Siemens EcoTech	Environmental Con- firmations				
Further information							
Information on the packaging https://support.industry.siemens.com/cs/ww/en/view/109813875 Information- and Downloadcenter (Catalogs, Brochures,) https://www.siemens.com/ic10							
Industry Mall (Online ordering system) https://mall.industry.siemens.com/mall/en/en/Catalog/product?mlfb=3SU1100-0AB10-1CA0							
Cax online generator http://support.automation.siemens.com/WW/CAXorder/default.aspx?lang=en&mlfb=3SU1100-0AB10-1CA0							
	Service&Support (Manuals, Certificates, Characteristics, FAQs,) https://support.industry.siemens.com/cs/ww/en/ps/3SU1100-0AB10-1CA0						

Image database (product images, 2D dimension drawings, 3D models, device circuit diagrams, EPLAN macros, ...) http://www.automation.siemens.com/bilddb/cax_de.aspx?mlfb=3SU1100-0AB10-1CA0&lang=en











4/8/2024 🖸

5/17/2024

Mouser Electronics

Authorized Distributor

Click to View Pricing, Inventory, Delivery & Lifecycle Information:

Siemens:

3SU11000AB101CA0