## **SIEMENS**

product brand name product category

Data sheet 3RW5526-3HA16

SIRIUS

Hybrid switching devices



SIRIUS soft starter 200-690 V 77 A, 110-250 V AC spring-type terminals

product category	Hybrid switching devices
product designation	Soft starter
product type designation	3RW55
manufacturer's article number	
<ul> <li>of high feature HMI module usable</li> </ul>	3RW5980-0HF00
<ul> <li>of communication module PROFINET standard usable</li> </ul>	3RW5980-0CS00
• of communication module PROFINET high-feature usable	3RW5950-0CH00
<ul> <li>of communication module PROFIBUS usable</li> </ul>	3RW5980-0CP00
<ul> <li>of communication module Modbus TCP usable</li> </ul>	3RW5980-0CT00
<ul> <li>of communication module Modbus RTU usable</li> </ul>	3RW5980-0CR00
<ul> <li>of communication module Ethernet/IP</li> </ul>	3RW5980-0CE00
<ul> <li>of circuit breaker usable at 400 V</li> </ul>	3VA2110-7MN32-0AA0; Type of coordination 1, Iq = 65 kA, CLASS 10
<ul> <li>of circuit breaker usable at 500 V</li> </ul>	3VA2110-7MN32-0AA0; Type of coordination 1, Iq = 20 kA, CLASS 10
• of circuit breaker usable at 400 V at inside-delta circuit	3VA2216-7MN32-0AA0; Type of coordination 1, Iq = 65 kA, CLASS 10
• of circuit breaker usable at 500 V at inside-delta circuit	3VA2216-7MN32-0AA0; Type of coordination 1, Iq = 65 kA, CLASS 10
<ul> <li>of the gG fuse usable up to 690 V</li> </ul>	3NA3132-6; Type of coordination 1, Iq = 65 kA
• of the gG fuse usable at inside-delta circuit up to 500 V	3NA3132-6; Type of coordination 1, Iq = 65 kA
<ul> <li>of full range R fuse link for semiconductor protection usable up to 690 V</li> </ul>	3NE1224-0; Type of coordination 2, Iq = 65 kA
<ul> <li>of back-up R fuse link for semiconductor protection usable up to 690 V</li> </ul>	3NE3227; Type of coordination 2, Iq = 65 kA
eneral technical data	
starting voltage [%]	20 100 %
stopping voltage [%]	50 %; non-adjustable
start-up ramp time of soft starter	0 360 s
ramp-down time of soft starter	0 360 s
start torque [%]	10 100 %
stopping torque [%]	10 100 %
torque limitation [%]	20 200 %
current limiting value [%] adjustable	125 800 %
breakaway voltage [%] adjustable	40 100 %
breakaway time adjustable	0 2 s
number of parameter sets	3
accuracy class	5 (based on IEC 61557-12)
certificate of suitability	
CE marking	Yes
UL approval	Yes
CSA approval	Yes
product component	
HMI-High Feature	Yes
3RW55263HA16	Subject to change without not

• is supported HMI-High Feature	Yes
product feature integrated bypass contact system	Yes
number of controlled phases	3
trip class	CLASS 10A / 10E (default) / 20E / 30E; acc. to IEC 60947-4-2
current unbalance limiting value [%]	10 60 %
ground-fault monitoring limiting value [%]	10 95 %
buffering time in the event of power failure	
for main current circuit	100 ms
• for control circuit	100 ms
idle time adjustable	0 255 s
insulation voltage rated value	690 V
degree of pollution	3, acc. to IEC 60947-4-2
impulse voltage rated value	8 kV
blocking voltage of the thyristor maximum	1 800 V
service factor	1.15
surge voltage resistance rated value	8 kV
maximum permissible voltage for protective separation	
between main and auxiliary circuit  about registered.	690 V; does not apply for thermistor connection
shock resistance vibration resistance	15 g / 11 ms, from 6 g / 11 ms with potential contact lifting
	15 mm up to 6 Hz; 2 g up to 500 Hz
recovery time after overload trip adjustable	60 1 800 s
utilization category according to IEC 60947-4-2	AC 53a
reference code according to IEC 81346-2	Q 02/15/2018
Substance Prohibitance (Date)	02/13/2018
product function	Yes
<ul><li>ramp-up (soft starting)</li><li>ramp-down (soft stop)</li></ul>	Yes
breakaway pulse	Yes
adjustable current limitation	Yes
creep speed in both directions of rotation	Yes
pump ramp down	Yes
DC braking	Yes
motor heating	Yes
slave pointer function	Yes
trace function	Yes
intrinsic device protection	Yes
motor overload protection	Yes; Full motor protection (thermistor motor protection and electronic motor overload protection)
<ul> <li>evaluation of thermistor motor protection</li> </ul>	Yes; Type A PTC or Klixon / Thermoclick
• inside-delta circuit	Yes; Only up to 600 V operating voltage
• auto-RESET	Yes
manual RESET	Yes
• remote reset	Yes
communication function	Yes
operating measured value display	Yes
• event list	Yes
• error logbook	Yes
• via software parameterizable	Yes
<ul> <li>via software configurable</li> </ul>	Yes
screw terminal	No
spring-loaded terminal	Yes
PROFlenergy	Yes; in connection with the PROFINET Standard and PROFINET High-Feature communication modules
• firmware update	Yes
<ul> <li>removable terminal for control circuit</li> </ul>	Yes
voltage ramp	Yes
• torque control	Yes
combined braking	Yes
analog output	Yes; 4 20 mA (default) / 0 10 V
<ul> <li>programmable control inputs/outputs</li> </ul>	Yes
<ul> <li>condition monitoring</li> </ul>	Yes

automatic parameterisation	Yes
application wizards	Yes
<ul> <li>alternative run-down</li> </ul>	Yes
<ul> <li>emergency operation mode</li> </ul>	Yes
<ul> <li>reversing operation</li> </ul>	Yes
soft starting at heavy starting conditions	Yes
Power Electronics	
operational current	
<ul> <li>at 40 °C rated value</li> </ul>	77 A
<ul> <li>at 40 °C rated value minimum</li> </ul>	16 A
<ul> <li>at 50 °C rated value</li> </ul>	68 A
• at 60 °C rated value	62 A
operational current at inside-delta circuit	
• at 40 °C rated value	133 A
• at 50 °C rated value	118 A
• at 60 °C rated value	107 A
operating voltage	
• rated value	200 690 V
at inside-delta circuit rated value	200 600 V
relative negative tolerance of the operating voltage	-15 %
relative positive tolerance of the operating voltage	10 %
relative negative tolerance of the operating voltage at inside-delta circuit	-15 %
relative positive tolerance of the operating voltage at inside-delta circuit	10 %
operating power for 3-phase motors	
• at 230 V at 40 °C rated value	22 kW
<ul> <li>at 230 V at inside-delta circuit at 40 °C rated value</li> </ul>	37 kW
• at 400 V at 40 °C rated value	37 kW
• at 400 V at inside-delta circuit at 40 °C rated value	75 kW
<ul> <li>at 500 V at 40 °C rated value</li> </ul>	45 kW
• at 500 V at inside-delta circuit at 40 °C rated value	90 kW
• at 690 V at 40 °C rated value	75 kW
Operating frequency 1 rated value	50 Hz
Operating frequency 2 rated value	60 Hz
relative negative tolerance of the operating frequency	-10 %
relative positive tolerance of the operating frequency	10 %
minimum load [%]	10 %; Relative to set le
power loss [W] for rated value of the current at AC	
• at 40 °C after startup	23 W
• at 50 °C after startup	20 W
• at 60 °C after startup	19 W
power loss [W] at AC at current limitation 350 %	
at 40 °C during startup	1 083 W
at 50 °C during startup	921 W
at 60 °C during startup	814 W
type of the motor protection	Electronic, tripping in the event of thermal overload of the motor
Control circuit/ Control	
type of voltage of the control supply voltage	AC
control supply voltage at AC	
• at 50 Hz	110 250 V
● at 60 Hz	110 250 V
relative negative tolerance of the control supply voltage at AC at 50 Hz	-15 %
relative positive tolerance of the control supply voltage at AC at 50 Hz	10 %
relative negative tolerance of the control supply voltage at AC at 60 Hz	-15 %
relative positive tolerance of the control supply voltage at AC at 60 Hz	10 %
control supply voltage frequency	50 60 Hz
relative negative tolerance of the control supply voltage	-10 %
frequency	

10 10 11 20 11 11	40.07
relative positive tolerance of the control supply voltage frequency	10 %
control supply current in standby mode rated value	100 mA
holding current in bypass operation rated value	180 mA
inrush current by closing the bypass contacts maximum	0.8 A
inrush current peak at application of control supply voltage maximum	43 A
duration of inrush current peak at application of control supply voltage	1.6 ms
design of the overvoltage protection	Varistor
design of short-circuit protection for control circuit	4 A gG fuse (Icu=1 kA), 6 A quick-acting fuse (Icu=1 kA), C1 miniature circuit breaker (Icu= 600 A), C6 miniature circuit breaker (Icu= 300 A); Is not part of scope of supply
Inputs/ Outputs	
number of digital inputs	4
parameterizable	4
number of digital outputs	4
number of digital outputs parameterizable	3
number of digital outputs not parameterizable	1
digital output version	3 normally-open contacts (NO) / 1 changeover contact (CO)
number of analog outputs	1
switching capacity current of the relay outputs	
at AC-15 at 250 V rated value	3 A
at DC-13 at 24 V rated value	1 A
Installation/ mounting/ dimensions	
mounting position	Vertical (can be rotated +/- 90° and tilted forward or backward +/- 22.5°)
fastening method	screw fixing
height	306 mm
width	185 mm
depth	203 mm
required spacing with side-by-side mounting	
• forwards	10 mm
backwards	0 mm
• upwards	100 mm
downwards	75 mm
at the side	5 mm
weight without packaging	7.15 kg
Connections/ Terminals	7.10 kg
type of electrical connection	
for main current circuit	hay tarminal
for control circuit	box terminal
width of connection bar maximum	spring-loaded terminals 25 mm
with of connection par maximum wire length for thermistor connection	20 11111
with conductor cross-section = 0.5 mm² maximum	50 m
with conductor cross-section = 0.5 min* maximum     with conductor cross-section = 1.5 mm² maximum	150 m
with conductor cross-section = 1.5 mm² maximum     with conductor cross-section = 2.5 mm² maximum	250 m
	200 111
type of connectable conductor cross-sections  • for main contacts for box terminal using the front clamping point solid	1x (2.5 16 mm²)
for main contacts for box terminal using the front clamping point finely stranded with core end processing	1x (2.5 50 mm²)
for main contacts for box terminal using the front clamping point stranded	1x (10 70 mm²)
for main contacts for box terminal using the back clamping point solid	1x (2.5 16 mm²)
<ul> <li>for AWG cables for main contacts for box terminal using the back clamping point</li> </ul>	1x (10 2/0)
<ul> <li>for main contacts for box terminal using both clamping points solid</li> </ul>	2x (2.5 16 mm²)
<ul> <li>for main contacts for box terminal using both clamping points finely stranded with core end processing</li> </ul>	2x (2.5 35 mm²)
<ul> <li>for main contacts for box terminal using both clamping points stranded</li> </ul>	2x (6 16 mm²), 2x (10 50 mm²)

	4 (0 7 70 0)
<ul> <li>for main contacts for box terminal using the back clamping point finely stranded with core end processing</li> </ul>	1x (2.5 50 mm²)
for main contacts for box terminal using the back	1x (10 70 mm²)
clamping point stranded	1X (10 10 mm)
type of connectable conductor cross-sections	
• for control circuit solid	2x (0.25 1.5 mm²)
• for control circuit finely stranded with core end processing	2x (0.25 1.5 mm²)
<ul> <li>for AWG cables for control circuit solid</li> </ul>	2x (24 16)
<ul> <li>for AWG cables for control circuit finely stranded with</li> </ul>	2x (24 16)
core end processing	
wire length	
between soft starter and motor maximum	800 m
at the digital inputs at DC maximum	1 000 m
tightening torque	
for main contacts with screw-type terminals	4.5 6 N·m
<ul> <li>for auxiliary and control contacts with screw-type terminals</li> </ul>	0.8 1.2 N·m
tightening torque [lbf·in]	
for main contacts with screw-type terminals	40 53 lbf·in
for auxiliary and control contacts with screw-type	7 10.3 lbf-in
terminals	
Ambient conditions	
installation altitude at height above sea level maximum	2 000 m; Derating as of 1000 m, see catalog
ambient temperature	
<ul> <li>during operation</li> </ul>	-25 +60 °C; Please observe derating at temperatures of 40 °C or above
during storage and transport	-40 +80 °C
environmental category	
<ul> <li>during operation according to IEC 60721</li> </ul>	3K6 (no ice formation, only occasional condensation), 3C3 (no salt mist), 3S2 (sand must not get into the devices), 3M6
<ul> <li>during storage according to IEC 60721</li> </ul>	1K6 (only occasional condensation), 1C2 (no salt mist), 1S2 (sand must not get inside the devices), 1M4
<ul> <li>during transport according to IEC 60721</li> </ul>	2K2, 2C1, 2S1, 2M2 (max. fall height 0.3 m)
EMC emitted interference	acc. to IEC 60947-4-2: Class A, Class B on request
Communication/ Protocol	
communication module is supported	
<ul> <li>PROFINET standard</li> </ul>	Yes
<ul> <li>PROFINET high-feature</li> </ul>	Yes
<ul><li>PROFINET high-feature</li><li>EtherNet/IP</li></ul>	Yes Yes
-	
EtherNet/IP	Yes
<ul><li>EtherNet/IP</li><li>Modbus RTU</li></ul>	Yes Yes
<ul><li>EtherNet/IP</li><li>Modbus RTU</li><li>Modbus TCP</li></ul>	Yes Yes Yes
<ul><li>EtherNet/IP</li><li>Modbus RTU</li><li>Modbus TCP</li><li>PROFIBUS</li></ul>	Yes Yes Yes
EtherNet/IP     Modbus RTU     Modbus TCP     PROFIBUS  UL/CSA ratings	Yes Yes Yes
EtherNet/IP     Modbus RTU     Modbus TCP     PROFIBUS  UL/CSA ratings  manufacturer's article number	Yes Yes Yes
EtherNet/IP     Modbus RTU     Modbus TCP     PROFIBUS  UL/CSA ratings  manufacturer's article number     of circuit breaker  — usable for Standard Faults at 460/480 V according	Yes Yes Yes Yes Yes
EtherNet/IP     Modbus RTU     Modbus TCP     PROFIBUS  UL/CSA ratings  manufacturer's article number     of circuit breaker     — usable for Standard Faults at 460/480 V according to UL	Yes Yes Yes Yes Yes Siemens type: 3VA51, max. 125 A; Iq = 10 kA
EtherNet/IP     Modbus RTU     Modbus TCP     PROFIBUS  UL/CSA ratings  manufacturer's article number     of circuit breaker     — usable for Standard Faults at 460/480 V according to UL     — usable for High Faults at 460/480 V according to UL     — usable for Standard Faults at 460/480 V at inside-	Yes Yes Yes Yes Yes Yes Siemens type: 3VA51, max. 125 A; Iq = 10 kA Siemens type: 3VA51, max. 125 A; Iq max = 65 kA
EtherNet/IP     Modbus RTU     Modbus TCP     PROFIBUS  UL/CSA ratings  manufacturer's article number     of circuit breaker     — usable for Standard Faults at 460/480 V according to UL     — usable for High Faults at 460/480 V according to UL     — usable for Standard Faults at 460/480 V at insidedelta circuit according to UL     — usable for High Faults at 460/480 V at insidedelta circuit according to UL     — usable for High Faults at 460/480 V at insidedelta	Yes Yes Yes Yes Yes Yes  Siemens type: 3VA51, max. 125 A; Iq = 10 kA  Siemens type: 3VA51, max. 125 A; Iq max = 65 kA Siemens type: 3VA51, max. 125 A; Iq = 10 kA
EtherNet/IP     Modbus RTU     Modbus TCP     PROFIBUS  UL/CSA ratings  manufacturer's article number     of circuit breaker     — usable for Standard Faults at 460/480 V according to UL     — usable for High Faults at 460/480 V according to UL     — usable for Standard Faults at 460/480 V at insidedelta circuit according to UL     — usable for High Faults at 460/480 V at insidedelta circuit according to UL     — usable for High Faults at 460/480 V at inside-delta circuit according to UL     — usable for Standard Faults at 575/600 V according to UL     — usable for High Faults at 575/600 V at inside-delta	Yes Yes Yes Yes Yes Yes  Siemens type: 3VA51, max. 125 A; Iq = 10 kA  Siemens type: 3VA51, max. 125 A; Iq max = 65 kA Siemens type: 3VA51, max. 125 A; Iq max = 65 kA Siemens type: 3VA51, max. 125 A; Iq max = 65 kA
EtherNet/IP     Modbus RTU     Modbus TCP     PROFIBUS  UL/CSA ratings  manufacturer's article number     of circuit breaker     — usable for Standard Faults at 460/480 V according to UL     — usable for High Faults at 460/480 V according to UL     — usable for Standard Faults at 460/480 V at insidedelta circuit according to UL     — usable for High Faults at 460/480 V at insidedelta circuit according to UL     — usable for High Faults at 460/480 V at inside-delta circuit according to UL     — usable for Standard Faults at 575/600 V according to UL     — usable for High Faults at 575/600 V at inside-delta circuit according to UL     — usable for Standard Faults at 575/600 V at inside-delta circuit according to UL     — usable for Standard Faults at 575/600 V at inside-	Yes Yes Yes Yes Yes Yes  Siemens type: 3VA51, max. 125 A; Iq = 10 kA  Siemens type: 3VA51, max. 125 A; Iq max = 65 kA Siemens type: 3VA51, max. 125 A; Iq max = 65 kA Siemens type: 3VA51, max. 125 A; Iq max = 65 kA Siemens type: 3VA51, max. 125 A; Iq max = 65 kA
EtherNet/IP     Modbus RTU     Modbus TCP     PROFIBUS  UL/CSA ratings  manufacturer's article number     of circuit breaker         — usable for Standard Faults at 460/480 V according to UL         — usable for High Faults at 460/480 V according to UL         — usable for Standard Faults at 460/480 V at insidedelta circuit according to UL         — usable for High Faults at 460/480 V at insidedelta circuit according to UL         — usable for High Faults at 460/480 V at inside-delta circuit according to UL         — usable for Standard Faults at 575/600 V according to UL         — usable for High Faults at 575/600 V at inside-delta circuit according to UL	Yes Yes Yes Yes Yes Yes  Siemens type: 3VA51, max. 125 A; Iq = 10 kA  Siemens type: 3VA51, max. 125 A; Iq max = 65 kA Siemens type: 3VA51, max. 125 A; Iq max = 65 kA Siemens type: 3VA51, max. 125 A; Iq max = 65 kA  Siemens type: 3VA51, max. 125 A; Iq max = 65 kA Siemens type: 3VA51, max. 125 A; Iq max = 65 kA
EtherNet/IP     Modbus RTU     Modbus TCP     PROFIBUS  UL/CSA ratings  manufacturer's article number     of circuit breaker          — usable for Standard Faults at 460/480 V according to UL         — usable for High Faults at 460/480 V according to UL         — usable for Standard Faults at 460/480 V at insidedelta circuit according to UL         — usable for High Faults at 460/480 V at insidedelta circuit according to UL         — usable for High Faults at 460/480 V at insidedelta circuit according to UL         — usable for Standard Faults at 575/600 V according to UL         — usable for High Faults at 575/600 V at insidedelta circuit according to UL         — usable for Standard Faults at 575/600 V at insidedelta circuit according to UL	Yes Yes Yes Yes Yes Yes  Siemens type: 3VA51, max. 125 A; Iq = 10 kA  Siemens type: 3VA51, max. 125 A; Iq max = 65 kA Siemens type: 3VA51, max. 125 A; Iq max = 65 kA Siemens type: 3VA51, max. 125 A; Iq max = 65 kA  Siemens type: 3VA51, max. 125 A; Iq max = 65 kA Siemens type: 3VA51, max. 125 A; Iq max = 65 kA
EtherNet/IP     Modbus RTU     Modbus TCP     PROFIBUS  UL/CSA ratings  manufacturer's article number     of circuit breaker         — usable for Standard Faults at 460/480 V according to UL         — usable for High Faults at 460/480 V according to UL         — usable for Standard Faults at 460/480 V at insidedelta circuit according to UL         — usable for High Faults at 460/480 V at insidedelta circuit according to UL         — usable for High Faults at 460/480 V at insidedelta circuit according to UL         — usable for Standard Faults at 575/600 V according to UL         — usable for High Faults at 575/600 V at insidedelta circuit according to UL         — usable for Standard Faults at 575/600 V at insidedelta circuit according to UL         — usable for Standard Faults up to 575/600 V  • of the fuse         — usable for Standard Faults up to 575/600 V	Yes Yes Yes Yes Yes Siemens type: 3VA51, max. 125 A; Iq = 10 kA Siemens type: 3VA51, max. 125 A; Iq max = 65 kA Siemens type: 3VA51, max. 125 A; Iq = 10 kA Siemens type: 3VA51, max. 125 A; Iq max = 65 kA Siemens type: 3VA51, max. 125 A; Iq max = 65 kA Siemens type: 3VA51, max. 125 A; Iq max = 65 kA Siemens type: 3VA51, max. 125 A; Iq max = 65 kA Siemens type: 3VA51, max. 125 A; Iq max = 65 kA
EtherNet/IP     Modbus RTU     Modbus TCP     PROFIBUS  UL/CSA ratings  manufacturer's article number     of circuit breaker	Yes Yes Yes Yes Yes Siemens type: 3VA51, max. 125 A; Iq = 10 kA Siemens type: 3VA51, max. 125 A; Iq max = 65 kA Siemens type: 3VA51, max. 125 A; Iq = 10 kA Siemens type: 3VA51, max. 125 A; Iq max = 65 kA Siemens type: 3VA51, max. 125 A; Iq max = 65 kA Siemens type: 3VA51, max. 125 A; Iq max = 65 kA Siemens type: 3VA51, max. 125 A; Iq max = 65 kA Siemens type: 3VA51, max. 125 A; Iq max = 65 kA Siemens type: 3VA51, max. 125 A; Iq = 10 kA

20 hp
25 hp
50 hp
60 hp
30 hp
40 hp
75 hp
100 hp
R300-B300
IP00; IP20 with cover
finger-safe, for vertical contact from the front with cover
acc. to IEC 60947-4-2
Yes
Yes
BVS 18 ATEX F 003 X
II (2)G [Ex eb Gb] [Ex db Gb] [Ex pxb Gb], II (2)D [Ex tb Db] [Ex pxb Db], I (M2) [Ex db Mb]
0
0.008
0.008 5E-7 1/h
5E-7 1/h

**General Product Approval** 

EMC



Confirmation









For use in hazardous locations

**Declaration of Conformity** 

**Test Certificates** 

Marine / Shipping







Type Test Certificates/Test Report





Marine / Shipping

other



LR:S



Confirmation

## Further information

Siemens has decided to exit the Russian market (see here).

https://press.siemens.com/global/en/pressrelease/siemens-wind-down-russian-business

Siemens is working on the renewal of the current EAC certificates.

Please contact your local Siemens office on the status of validity of the EAC certification if you intend to import or offer to supply these products to an EAC relevant market (other than the sanctioned EAEU member states Russia or Belarus).

Information on the packaging

https://support.industry.siemens.com/cs/ww/en/view/109813875

Information- and Downloadcenter (Catalogs, Brochures,...)

https://www.siemens.com/ic10

Industry Mall (Online ordering system)

https://mall.industry.siemens.com/mall/en/en/Catalog/product?mlfb=3RW5526-3HA16

Cax online generator

 $\underline{http://support.automation.siemens.com/WW/CAXorder/default.aspx?lang=en\&mlfb=3RW5526-3HA16}$ 

Service&Support (Manuals, Certificates, Characteristics, FAQs,...)

https://support.industry.siemens.com/cs/ww/en/ps/3RW5526-3HA16

 $Image\ database\ (product\ images,\ 2D\ dimension\ drawings,\ 3D\ models,\ device\ circuit\ diagrams,\ EPLAN\ macros,\ ...)$ 

http://www.automation.siemens.com/bilddb/cax\_de.aspx?mlfb=3RW5526-3HA16&lang=ei

Characteristic: Tripping characteristics, I2t, Let-through current

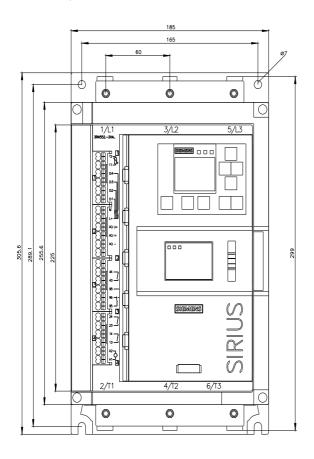
https://support.industry.siemens.com/cs/ww/en/ps/3RW5526-3HA16/char

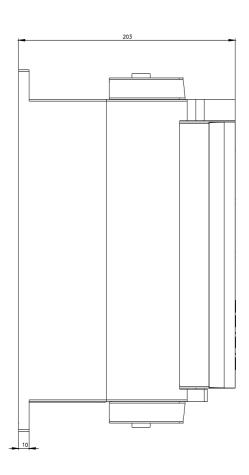
Characteristic: Installation altitude

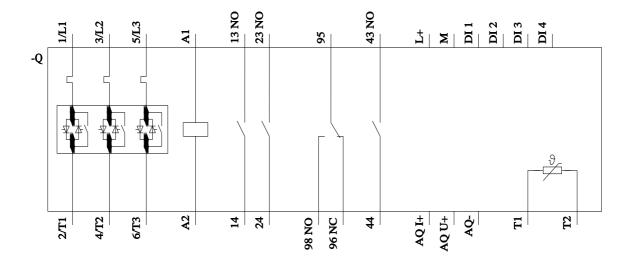
http://www.automation.siemens.com/bilddb/index.aspx?view=Search&mlfb=3RW5526-3HA16&objecttype=14&gridview=view1

Simulation Tool for Soft Starters (STS)

https://support.industry.siemens.com/cs/ww/en/view/101494917







last modified: 4/30/2023 🖸

## **Mouser Electronics**

**Authorized Distributor** 

Click to View Pricing, Inventory, Delivery & Lifecycle Information:

Siemens:

3RW55263HA16