SIEMENS

product brand name

Data sheet 3RW5217-1TC14

SIRIUS



SIRIUS soft starter 200-480 V 38 A, 110-250 V AC Screw terminals Thermistor input

product brand name	011100
product category	Hybrid switching devices
product designation	Soft starter
product type designation	3RW52
manufacturer's article number	
of standard HMI module usable	3RW5980-0HS00
of high feature HMI module usable	3RW5980-0HF00
of communication module PROFINET standard usable	3RW5980-0CS00
 of communication module PROFIBUS usable 	3RW5980-0CP00
 of communication module Modbus TCP usable 	3RW5980-0CT00
• of communication module Modbus RTU usable	3RW5980-0CR00
 of communication module Ethernet/IP 	3RW5980-0CE00
 of circuit breaker usable at 400 V 	3RV2032-4WA10; Type of coordination 1, Iq = 65 kA, CLASS 10
• of circuit breaker usable at 500 V	3RV2032-4WA10; Type of coordination 1, Iq = 10 kA, CLASS 10
• of circuit breaker usable at 400 V at inside-delta circuit	3RV2032-4RA10; Type of coordination 1, Iq = 65 kA, CLASS 10
• of circuit breaker usable at 500 V at inside-delta circuit	3RV2032-4RA10; Type of coordination 1, Iq = 10 kA, CLASS 10
 of the gG fuse usable up to 690 V 	3NA3824-6; Type of coordination 1, Iq = 65 kA
• of the gG fuse usable at inside-delta circuit up to 500 V	3NA3824-6; Type of coordination 1, Iq = 65 kA
 of full range R fuse link for semiconductor protection usable up to 690 V 	3NE1820-0; Type of coordination 2, Iq = 65 kA
 of back-up R fuse link for semiconductor protection usable up to 690 V 	3NE8024-1; Type of coordination 2, Iq = 65 kA
eneral technical data	
starting voltage [%]	30 100 %
stopping voltage [%]	50 %; non-adjustable
start-up ramp time of soft starter	0 20 s
current limiting value [%] adjustable	130 700 %
certificate of suitability	
CE marking	Yes
UL approval	Yes
CSA approval	Yes
product component	
HMI-High Feature	No
• is supported HMI-Standard	Yes
is supported HMI-High Feature	Yes
product feature integrated bypacs contact system	
product feature integrated bypass contact system	Yes
number of controlled phases	Yes 3
<u> </u>	
number of controlled phases	3
number of controlled phases trip class	3

insulation voltage rated value	600 V
degree of pollution	3, acc. to IEC 60947-4-2
impulse voltage rated value	5, acc. to fee 60947-4-2
blocking voltage of the thyristor maximum	1 600 V
service factor	1
surge voltage resistance rated value	1 6 kV
maximum permissible voltage for protective separation	O A V
between main and auxiliary circuit	600 V
shock resistance	15 g / 11 ms, from 12 g / 11 ms with potential contact lifting
vibration resistance	15 mm to 6 Hz; 2g to 500 Hz
	AC 53a
utilization category according to IEC 60947-4-2 reference code according to IEC 81346-2	Q
Substance Prohibitance (Date)	02/15/2018
product function	02/13/2010
• ramp-up (soft starting)	Yes
	Yes
ramp-down (soft stop) Soft Torque	Yes
Soft Torque adjustable current limitation	Yes
adjustable current limitationpump ramp down	Yes
intrinsic device protection	Yes
motor overload protection	Yes; Full motor protection (thermistor motor protection and electronic motor
- motor overload protection	overload protection)
evaluation of thermistor motor protection	Yes; Type A PTC or Klixon / Thermoclick
• inside-delta circuit	Yes
auto-RESET	Yes
• manual RESET	Yes
• remote reset	Yes; By turning off the control supply voltage
communication function	Yes
 operating measured value display 	Yes; Only in conjunction with special accessories
• error logbook	Yes; Only in conjunction with special accessories
via software parameterizable	No
 via software configurable 	Yes
PROFlenergy	Yes; in connection with the PROFINET Standard communication module
firmware update	Yes
 removable terminal for control circuit 	Yes
torque control	No
analog output	No
ower Electronics	
operational current	
• at 40 °C rated value	38 A
• at 50 °C rated value	33.5 A
• at 60 °C rated value	30.5 A
operational current at inside-delta circuit	
• at 40 °C rated value	65.8 A
• at 50 °C rated value	58 A
• at 60 °C rated value	52.8 A
operating voltage	
rated value	200 480 V
at inside-delta circuit rated value	200 480 V
relative negative tolerance of the operating voltage	-15 %
relative positive tolerance of the operating voltage	10 %
relative negative tolerance of the operating voltage at inside-delta circuit	-15 %
relative positive tolerance of the operating voltage at inside-delta circuit	10 %
operating power for 3-phase motors	
 at 230 V at 40 °C rated value 	11 kW
• at 230 V at inside-delta circuit at 40 °C rated value	18.5 kW
 at 400 V at 40 °C rated value 	18.5 kW
• at 400 V at inside-delta circuit at 40 °C rated value	30 kW
Operating frequency 1 rated value	50 Hz

relative negative tolerance of the operating frequency	-10 % 10 %
relative positive tolerance of the operating frequency	10 %
adjustable motor current	45.5 A
at rotary coding switch on switch position 1	15.5 A
at rotary coding switch on switch position 2	17 A
at rotary coding switch on switch position 3	18.5 A
 at rotary coding switch on switch position 4 	20 A
 at rotary coding switch on switch position 5 	21.5 A
 at rotary coding switch on switch position 6 	23 A
 at rotary coding switch on switch position 7 	24.5 A
 at rotary coding switch on switch position 8 	26 A
 at rotary coding switch on switch position 9 	27.5 A
 at rotary coding switch on switch position 10 	29 A
 at rotary coding switch on switch position 11 	30.5 A
 at rotary coding switch on switch position 12 	32 A
 at rotary coding switch on switch position 13 	33.5 A
 at rotary coding switch on switch position 14 	35 A
 at rotary coding switch on switch position 15 	36.5 A
 at rotary coding switch on switch position 16 	38 A
• minimum	15.5 A
adjustable motor current	
 for inside-delta circuit at rotary coding switch on switch position 1 	26.8 A
 for inside-delta circuit at rotary coding switch on switch position 2 	29.4 A
 for inside-delta circuit at rotary coding switch on switch position 3 	32 A
 for inside-delta circuit at rotary coding switch on switch position 4 	34.6 A
 for inside-delta circuit at rotary coding switch on switch position 5 	37.2 A
 for inside-delta circuit at rotary coding switch on switch position 6 	39.8 A
 for inside-delta circuit at rotary coding switch on switch position 7 	42.4 A
 for inside-delta circuit at rotary coding switch on switch position 8 	45 A
for inside-delta circuit at rotary coding switch on switch position 9	47.6 A
for inside-delta circuit at rotary coding switch on switch position 10 for inside delta circuit at retary coding switch on switch position.	50.2 A
 for inside-delta circuit at rotary coding switch on switch position 11 for inside-delta circuit at rotary coding switch on switch 	52.8 A 55.4 A
position 12 • for inside-delta circuit at rotary coding switch on switch	58 A
position 13 • for inside-delta circuit at rotary coding switch on switch	60.6 A
position 14 • for inside-delta circuit at rotary coding switch on switch	63.2 A
position 15 • for inside-delta circuit at rotary coding switch on switch	65.8 A
position 16 • at inside-delta circuit minimum	26.8 A
minimum load [%]	15 %; Relative to smallest settable le
power loss [W] for rated value of the current at AC	
• at 40 °C after startup	23 W
at 50 °C after startup	22 W
• at 60 °C after startup	21 W
	Z I VV
power loss [W] at AC at current limitation 350 %	620 W
• at 40 °C during startup	628 W
• at 50 °C during startup	526 W
at 60 °C during startup	464 W
ontrol circuit/ Control	

control supply voltage at AC	
• at 50 Hz	110 250 V
● at 60 Hz	110 250 V
relative negative tolerance of the control supply voltage at AC at 50 Hz	-15 %
relative positive tolerance of the control supply voltage at AC at 50 Hz	10 %
relative negative tolerance of the control supply voltage at AC at 60 Hz	-15 %
relative positive tolerance of the control supply voltage at AC at 60 Hz	10 %
control supply voltage frequency	50 60 Hz
relative negative tolerance of the control supply voltage frequency	-10 %
relative positive tolerance of the control supply voltage frequency	10 %
control supply current in standby mode rated value	30 mA
holding current in bypass operation rated value	75 mA
inrush current by closing the bypass contacts maximum	0.17 A
inrush current peak at application of control supply voltage maximum	12.2 A
duration of inrush current peak at application of control supply voltage	2.2 ms
design of the overvoltage protection	Varistor
design of short-circuit protection for control circuit	4 A gG fuse (Icu=1 kA), 6 A quick-acting fuse (Icu=1 kA), C1 miniature circuit breaker (Icu= 600 A), C6 miniature circuit breaker (Icu= 300 A); Is not part of scope of supply
Inputs/ Outputs	
number of digital inputs	1
number of digital outputs	3
not parameterizable	2
digital output version	
	2 normally-open contacts (NO) / 1 changeover contact (CO)
number of analog outputs	0
switching capacity current of the relay outputs	
140.45 1050.1/ 1 1	0.4
• at AC-15 at 250 V rated value	3 A
• at DC-13 at 24 V rated value	3 A 1 A
at DC-13 at 24 V rated value Installation/ mounting/ dimensions	1 A
at DC-13 at 24 V rated value Installation/ mounting/ dimensions mounting position	1 A with vertical mounting surface +/-90° rotatable, with vertical mounting surface +/- 22.5° tiltable to the front and back
at DC-13 at 24 V rated value Installation/ mounting/ dimensions mounting position fastening method	1 A with vertical mounting surface +/-90° rotatable, with vertical mounting surface +/- 22.5° tiltable to the front and back screw fixing
at DC-13 at 24 V rated value Installation/ mounting/ dimensions mounting position	1 A with vertical mounting surface +/-90° rotatable, with vertical mounting surface +/- 22.5° tiltable to the front and back
at DC-13 at 24 V rated value Installation/ mounting/ dimensions mounting position fastening method	1 A with vertical mounting surface +/-90° rotatable, with vertical mounting surface +/- 22.5° tiltable to the front and back screw fixing
at DC-13 at 24 V rated value Installation/ mounting/ dimensions mounting position fastening method height	with vertical mounting surface +/-90° rotatable, with vertical mounting surface +/- 22.5° tiltable to the front and back screw fixing 275 mm
at DC-13 at 24 V rated value Installation/ mounting/ dimensions mounting position fastening method height width	with vertical mounting surface +/-90° rotatable, with vertical mounting surface +/- 22.5° tiltable to the front and back screw fixing 275 mm 170 mm
at DC-13 at 24 V rated value Installation/ mounting/ dimensions mounting position fastening method height width depth	with vertical mounting surface +/-90° rotatable, with vertical mounting surface +/- 22.5° tiltable to the front and back screw fixing 275 mm 170 mm
at DC-13 at 24 V rated value Installation/ mounting/ dimensions mounting position fastening method height width depth required spacing with side-by-side mounting	with vertical mounting surface +/-90° rotatable, with vertical mounting surface +/- 22.5° tiltable to the front and back screw fixing 275 mm 170 mm 152 mm
at DC-13 at 24 V rated value Installation/ mounting/ dimensions mounting position fastening method height width depth required spacing with side-by-side mounting • forwards	with vertical mounting surface +/-90° rotatable, with vertical mounting surface +/- 22.5° tiltable to the front and back screw fixing 275 mm 170 mm 152 mm
at DC-13 at 24 V rated value Installation/ mounting/ dimensions mounting position fastening method height width depth required spacing with side-by-side mounting forwards backwards	with vertical mounting surface +/-90° rotatable, with vertical mounting surface +/- 22.5° tiltable to the front and back screw fixing 275 mm 170 mm 152 mm
at DC-13 at 24 V rated value Installation/ mounting/ dimensions mounting position fastening method height width depth required spacing with side-by-side mounting forwards backwards upwards	with vertical mounting surface +/-90° rotatable, with vertical mounting surface +/- 22.5° tiltable to the front and back screw fixing 275 mm 170 mm 152 mm
at DC-13 at 24 V rated value Installation/ mounting/ dimensions mounting position fastening method height width depth required spacing with side-by-side mounting forwards backwards upwards downwards downwards	with vertical mounting surface +/-90° rotatable, with vertical mounting surface +/- 22.5° tiltable to the front and back screw fixing 275 mm 170 mm 152 mm 10 mm 0 mm 100 mm 75 mm
at DC-13 at 24 V rated value Installation/ mounting/ dimensions mounting position fastening method height width depth required spacing with side-by-side mounting forwards backwards upwards downwards at the side	with vertical mounting surface +/-90° rotatable, with vertical mounting surface +/- 22.5° tiltable to the front and back screw fixing 275 mm 170 mm 152 mm 10 mm 0 mm 100 mm 75 mm 5 mm
at DC-13 at 24 V rated value Installation/ mounting/ dimensions mounting position fastening method height width depth required spacing with side-by-side mounting forwards backwards upwards upwards downwards at the side weight without packaging	with vertical mounting surface +/-90° rotatable, with vertical mounting surface +/- 22.5° tiltable to the front and back screw fixing 275 mm 170 mm 152 mm 10 mm 0 mm 100 mm 75 mm 5 mm
at DC-13 at 24 V rated value Installation/ mounting/ dimensions mounting position fastening method height width depth required spacing with side-by-side mounting forwards backwards upwards downwards downwards at the side weight without packaging Connections/ Terminals	with vertical mounting surface +/-90° rotatable, with vertical mounting surface +/- 22.5° tiltable to the front and back screw fixing 275 mm 170 mm 152 mm 10 mm 0 mm 100 mm 75 mm 5 mm
at DC-13 at 24 V rated value Installation/ mounting/ dimensions mounting position fastening method height width depth required spacing with side-by-side mounting forwards backwards upwards downwards at the side weight without packaging Connections/ Terminals type of electrical connection	with vertical mounting surface +/-90° rotatable, with vertical mounting surface +/- 22.5° tiltable to the front and back screw fixing 275 mm 170 mm 152 mm 100 mm 0 mm 100 mm 75 mm 5 mm 2.3 kg
at DC-13 at 24 V rated value Installation/ mounting/ dimensions mounting position fastening method height width depth required spacing with side-by-side mounting forwards forwards downwards downwards at the side weight without packaging Connections/ Terminals type of electrical connection for main current circuit for control circuit	with vertical mounting surface +/-90° rotatable, with vertical mounting surface +/- 22.5° tiltable to the front and back screw fixing 275 mm 170 mm 152 mm 100 mm 0 mm 100 mm 75 mm 5 mm 2.3 kg
at DC-13 at 24 V rated value Installation/ mounting/ dimensions mounting position fastening method height width depth required spacing with side-by-side mounting forwards forwards	with vertical mounting surface +/-90° rotatable, with vertical mounting surface +/- 22.5° tiltable to the front and back screw fixing 275 mm 170 mm 152 mm 10 mm 0 mm 100 mm 75 mm 5 mm 2.3 kg
at DC-13 at 24 V rated value Installation/ mounting/ dimensions mounting position fastening method height width depth required spacing with side-by-side mounting forwards backwards backwards upwards downwards at the side weight without packaging Connections/ Terminals type of electrical connection for main current circuit for control circuit wire length for thermistor connection with conductor cross-section = 0.5 mm² maximum	with vertical mounting surface +/-90° rotatable, with vertical mounting surface +/- 22.5° tiltable to the front and back screw fixing 275 mm 170 mm 152 mm 10 mm 0 mm 100 mm 75 mm 5 mm 2.3 kg screw-type terminals screw-type terminals
at DC-13 at 24 V rated value Installation/ mounting/ dimensions mounting position fastening method height width depth required spacing with side-by-side mounting	with vertical mounting surface +/-90° rotatable, with vertical mounting surface +/- 22.5° tiltable to the front and back screw fixing 275 mm 170 mm 152 mm 10 mm 0 mm 100 mm 75 mm 5 mm 2.3 kg screw-type terminals screw-type terminals
at DC-13 at 24 V rated value Installation/ mounting/ dimensions mounting position fastening method height width depth required spacing with side-by-side mounting forwards backwards backwards upwards downwards at the side weight without packaging Connections/ Terminals type of electrical connection for main current circuit for control circuit wire length for thermistor connection with conductor cross-section = 0.5 mm² maximum with conductor cross-section = 1.5 mm² maximum with conductor cross-section = 2.5 mm² maximum	with vertical mounting surface +/-90° rotatable, with vertical mounting surface +/- 22.5° tiltable to the front and back screw fixing 275 mm 170 mm 152 mm 100 mm 100 mm 75 mm 5 mm 2.3 kg
at DC-13 at 24 V rated value Installation/ mounting/ dimensions mounting position fastening method height width depth required spacing with side-by-side mounting a forwards backwards upwards downwards at the side weight without packaging Connections/ Terminals type of electrical connection for main current circuit for control circuit wire length for thermistor connection with conductor cross-section = 0.5 mm² maximum with conductor cross-section = 2.5 mm² maximum with conductor cross-section = 2.5 mm² maximum with conductor cross-sections	with vertical mounting surface +/-90° rotatable, with vertical mounting surface +/- 22.5° tiltable to the front and back screw fixing 275 mm 170 mm 152 mm 10 mm 0 mm 100 mm 75 mm 5 mm 2.3 kg screw-type terminals screw-type terminals
at DC-13 at 24 V rated value Installation/ mounting/ dimensions mounting position fastening method height width depth required spacing with side-by-side mounting forwards backwards upwards downwards at the side weight without packaging Connections/ Terminals type of electrical connection for main current circuit for control circuit wire length for thermistor connection with conductor cross-section = 0.5 mm² maximum with conductor cross-section = 1.5 mm² maximum with conductor cross-section = 2.5 mm² maximum with conductor cross-section = 2.5 mm² maximum fype of connectable conductor cross-sections for main contacts	with vertical mounting surface +/-90° rotatable, with vertical mounting surface +/- 22.5° tiltable to the front and back screw fixing 275 mm 170 mm 152 mm 100 mm 100 mm 2.3 kg screw-type terminals screw-type terminals screw-type terminals screw-type terminals 50 m 150 m 250 m
at DC-13 at 24 V rated value Installation/ mounting/ dimensions mounting position fastening method height width depth required spacing with side-by-side mounting	with vertical mounting surface +/-90° rotatable, with vertical mounting surface +/- 22.5° tiltable to the front and back screw fixing 275 mm 170 mm 152 mm 100 mm 0 mm 100 mm 75 mm 5 mm 2.3 kg screw-type terminals screw-type terminals screw-type terminals 150 m 150 m 250 m
at DC-13 at 24 V rated value Installation/ mounting/ dimensions mounting position fastening method height width depth required spacing with side-by-side mounting	with vertical mounting surface +/-90° rotatable, with vertical mounting surface +/- 22.5° tiltable to the front and back screw fixing 275 mm 170 mm 152 mm 100 mm 100 mm 100 mm 100 mm 2.3 kg screw-type terminals screw-type terminals screw-type terminals screw-type terminals screw-type terminals 150 m 150 m 250 m 2x (1.0 2.5 mm²), 2x (2.5 10 mm²) 2x (1.0 2.5 mm²), 2x (2.5 6.0 mm²)
at DC-13 at 24 V rated value Installation/ mounting/ dimensions mounting position fastening method height width depth required spacing with side-by-side mounting	with vertical mounting surface +/-90° rotatable, with vertical mounting surface +/- 22.5° tiltable to the front and back screw fixing 275 mm 170 mm 152 mm 100 mm 0 mm 100 mm 75 mm 5 mm 2.3 kg screw-type terminals screw-type terminals screw-type terminals 150 m 150

 for control circuit solid 	1x (0.5 4.0 mm²), 2x (0.5 2.5 mm²)
 for control circuit finely stranded with core end processing 	1x (0.5 2.5 mm²), 2x (0.5 1.5 mm²)
for AWG cables for control circuit solid	1x (20 12), 2x (20 14)
wire length	
 between soft starter and motor maximum 	800 m
at the digital inputs at AC maximum	100 m
tightening torque	
for main contacts with screw-type terminals	2 2.5 N·m
 for auxiliary and control contacts with screw-type terminals 	0.8 1.2 N·m
tightening torque [lbf·in]	
for main contacts with screw-type terminals	18 22 lbf·in
 for auxiliary and control contacts with screw-type terminals 	7 10.3 lbf-in
Ambient conditions	
installation altitude at height above sea level maximum	5 000 m; Derating as of 1000 m, see catalog
ambient temperature	
during operation	-25 +60 °C; Please observe derating at temperatures of 40 °C or above
during storage and transport	-40 +80 °C
environmental category	
during operation according to IEC 60721	3K6 (no ice formation, only occasional condensation), 3C3 (no salt mist), 3S2
	(sand must not get into the devices), 3M6 1K6 (only occasional condensation), 1C2 (no salt mist), 1S2 (sand must not get
during storage according to IEC 60721 during transport according to IEC 60721	inside the devices), 1M4
during transport according to IEC 60721 FMC amiltod interference.	2K2, 2C1, 2S1, 2M2 (max. fall height 0.3 m)
EMC emitted interference	acc. to IEC 60947-4-2: Class A
Communication/ Protocol	
communication module is supported	
PROFINET standard	Yes
EtherNet/IP	Yes
 Modbus RTU 	Yes
Modbus TCP	Yes
	Yes Yes
Modbus TCP	
Modbus TCP PROFIBUS	
Modbus TCP PROFIBUS UL/CSA ratings	
Modbus TCP PROFIBUS UL/CSA ratings manufacturer's article number	
Modbus TCP PROFIBUS UL/CSA ratings manufacturer's article number of circuit breaker — usable for Standard Faults at 460/480 V according	Yes
Modbus TCP PROFIBUS UL/CSA ratings manufacturer's article number of circuit breaker — usable for Standard Faults at 460/480 V according to UL	Yes Siemens type: 3RV2742, max. 70 A or 3VA51, max. 125 A; lq = 5 kA
Modbus TCP PROFIBUS UL/CSA ratings manufacturer's article number of circuit breaker	Yes Siemens type: 3RV2742, max. 70 A or 3VA51, max. 125 A; Iq = 5 kA Siemens type: 3RV2742, max.40 A or 3VA51, max. 60 A; Iq max = 65 kA
Modbus TCP PROFIBUS UL/CSA ratings manufacturer's article number of circuit breaker	Yes Siemens type: 3RV2742, max. 70 A or 3VA51, max. 125 A; Iq = 5 kA Siemens type: 3RV2742, max.40 A or 3VA51, max. 60 A; Iq max = 65 kA Siemens type: 3RV2742, max. 70 A or 3VA51, max. 125 A; Iq = 5 kA
Modbus TCP PROFIBUS UL/CSA ratings manufacturer's article number of circuit breaker	Siemens type: 3RV2742, max. 70 A or 3VA51, max. 125 A; Iq = 5 kA Siemens type: 3RV2742, max.40 A or 3VA51, max. 60 A; Iq max = 65 kA Siemens type: 3RV2742, max. 70 A or 3VA51, max. 125 A; Iq = 5 kA Siemens type: 3VA51, max. 60 A; Iq max = 65 kA
Modbus TCP PROFIBUS UL/CSA ratings manufacturer's article number of circuit breaker usable for Standard Faults at 460/480 V according to UL usable for High Faults at 460/480 V according to UL usable for Standard Faults at 460/480 V at insidedelta circuit according to UL usable for High Faults at 460/480 V at insidedelta circuit according to UL usable for High Faults at 460/480 V at inside-delta circuit according to UL usable for Standard Faults at 575/600 V according to UL usable for Standard Faults at 575/600 V at inside-	Siemens type: 3RV2742, max. 70 A or 3VA51, max. 125 A; Iq = 5 kA Siemens type: 3RV2742, max.40 A or 3VA51, max. 60 A; Iq max = 65 kA Siemens type: 3RV2742, max. 70 A or 3VA51, max. 125 A; Iq = 5 kA Siemens type: 3VA51, max. 60 A; Iq max = 65 kA Siemens type: 3RV2742, max. 70 A or 3VA51, max. 125 A; Iq = 5 kA
Modbus TCP PROFIBUS UL/CSA ratings manufacturer's article number of circuit breaker — usable for Standard Faults at 460/480 V according to UL — usable for High Faults at 460/480 V according to UL — usable for Standard Faults at 460/480 V at insidedelta circuit according to UL — usable for High Faults at 460/480 V at insidedelta circuit according to UL — usable for High Faults at 460/480 V at insidedelta circuit according to UL — usable for Standard Faults at 575/600 V according to UL — usable for Standard Faults at 575/600 V at insidedelta circuit according to UL • of the fuse — usable for Standard Faults up to 575/600 V	Siemens type: 3RV2742, max. 70 A or 3VA51, max. 125 A; Iq = 5 kA Siemens type: 3RV2742, max.40 A or 3VA51, max. 60 A; Iq max = 65 kA Siemens type: 3RV2742, max. 70 A or 3VA51, max. 125 A; Iq = 5 kA Siemens type: 3VA51, max. 60 A; Iq max = 65 kA Siemens type: 3RV2742, max. 70 A or 3VA51, max. 125 A; Iq = 5 kA
Modbus TCP PROFIBUS UL/CSA ratings manufacturer's article number of circuit breaker — usable for Standard Faults at 460/480 V according to UL — usable for High Faults at 460/480 V according to UL — usable for Standard Faults at 460/480 V at insidedelta circuit according to UL — usable for High Faults at 460/480 V at insidedelta circuit according to UL — usable for Standard Faults at 575/600 V according to UL — usable for Standard Faults at 575/600 V at insidedelta circuit according to UL — usable for Standard Faults at 575/600 V at insidedelta circuit according to UL • of the fuse	Siemens type: 3RV2742, max. 70 A or 3VA51, max. 125 A; Iq = 5 kA Siemens type: 3RV2742, max.40 A or 3VA51, max. 60 A; Iq max = 65 kA Siemens type: 3RV2742, max. 70 A or 3VA51, max. 125 A; Iq = 5 kA Siemens type: 3VA51, max. 60 A; Iq max = 65 kA Siemens type: 3RV2742, max. 70 A or 3VA51, max. 125 A; Iq = 5 kA Siemens type: 3RV2742, max. 70 A or 3VA51, max. 125 A; Iq = 5 kA
Modbus TCP PROFIBUS UL/CSA ratings manufacturer's article number of circuit breaker — usable for Standard Faults at 460/480 V according to UL — usable for High Faults at 460/480 V according to UL — usable for Standard Faults at 460/480 V at insidedelta circuit according to UL — usable for High Faults at 460/480 V at insidedelta circuit according to UL — usable for High Faults at 460/480 V at insidedelta circuit according to UL — usable for Standard Faults at 575/600 V according to UL — usable for Standard Faults at 575/600 V at insidedelta circuit according to UL • of the fuse — usable for Standard Faults up to 575/600 V according to UL — usable for High Faults up to 575/600 V according to UL — usable for Standard Faults at inside-delta circuit up	Siemens type: 3RV2742, max. 70 A or 3VA51, max. 125 A; Iq = 5 kA Siemens type: 3RV2742, max.40 A or 3VA51, max. 60 A; Iq max = 65 kA Siemens type: 3RV2742, max. 70 A or 3VA51, max. 125 A; Iq = 5 kA Siemens type: 3VA51, max. 60 A; Iq max = 65 kA Siemens type: 3RV2742, max. 70 A or 3VA51, max. 125 A; Iq = 5 kA Siemens type: 3RV2742, max. 70 A or 3VA51, max. 125 A; Iq = 5 kA Type: Class RK5 / K5, max. 150 A; Iq = 5 kA
Modbus TCP PROFIBUS UL/CSA ratings manufacturer's article number of circuit breaker usable for Standard Faults at 460/480 V according to UL usable for High Faults at 460/480 V according to UL usable for Standard Faults at 460/480 V at insidedelta circuit according to UL usable for High Faults at 460/480 V at insidedelta circuit according to UL usable for High Faults at 460/480 V at insidedelta circuit according to UL usable for Standard Faults at 575/600 V according to UL usable for Standard Faults at 575/600 V at insidedelta circuit according to UL of the fuse usable for Standard Faults up to 575/600 V according to UL usable for High Faults up to 575/600 V according to UL	Siemens type: 3RV2742, max. 70 A or 3VA51, max. 125 A; Iq = 5 kA Siemens type: 3RV2742, max.40 A or 3VA51, max. 60 A; Iq max = 65 kA Siemens type: 3RV2742, max. 70 A or 3VA51, max. 125 A; Iq = 5 kA Siemens type: 3VA51, max. 60 A; Iq max = 65 kA Siemens type: 3RV2742, max. 70 A or 3VA51, max. 125 A; Iq = 5 kA Siemens type: 3RV2742, max. 70 A or 3VA51, max. 125 A; Iq = 5 kA Type: Class RK5 / K5, max. 150 A; Iq = 5 kA Type: Class J / L, max. 150 A; Iq = 100 kA
Modbus TCP PROFIBUS UL/CSA ratings manufacturer's article number of circuit breaker usable for Standard Faults at 460/480 V according to UL usable for High Faults at 460/480 V according to UL usable for Standard Faults at 460/480 V at insidedelta circuit according to UL usable for High Faults at 460/480 V at insidedelta circuit according to UL usable for High Faults at 575/600 V according to UL usable for Standard Faults at 575/600 V according to UL usable for Standard Faults at 575/600 V at insidedelta circuit according to UL of the fuse usable for Standard Faults up to 575/600 V according to UL usable for High Faults up to 575/600 V according to UL usable for Standard Faults at inside-delta circuit up to 575/600 V according to UL usable for High Faults at inside-delta circuit up to 575/600 V according to UL	Siemens type: 3RV2742, max. 70 A or 3VA51, max. 125 A; Iq = 5 kA Siemens type: 3RV2742, max.40 A or 3VA51, max. 60 A; Iq max = 65 kA Siemens type: 3RV2742, max. 70 A or 3VA51, max. 125 A; Iq = 5 kA Siemens type: 3VA51, max. 60 A; Iq max = 65 kA Siemens type: 3RV2742, max. 70 A or 3VA51, max. 125 A; Iq = 5 kA Siemens type: 3RV2742, max. 70 A or 3VA51, max. 125 A; Iq = 5 kA Type: Class RK5 / K5, max. 150 A; Iq = 5 kA Type: Class RK5 / K5, max. 150 A; Iq = 100 kA Type: Class RK5 / K5, max. 150 A; Iq = 5 kA
Modbus TCP PROFIBUS UL/CSA ratings manufacturer's article number of circuit breaker usable for Standard Faults at 460/480 V according to UL usable for High Faults at 460/480 V according to UL usable for Standard Faults at 460/480 V at insidedelta circuit according to UL usable for High Faults at 460/480 V at insidedelta circuit according to UL usable for High Faults at 460/480 V at insidedelta circuit according to UL usable for Standard Faults at 575/600 V according to UL usable for Standard Faults at 575/600 V at insidedelta circuit according to UL of the fuse usable for Standard Faults up to 575/600 V according to UL usable for High Faults up to 575/600 V according to UL usable for Standard Faults at inside-delta circuit up to 575/600 V according to UL usable for High Faults at inside-delta circuit up to 575/600 V according to UL operating power [hp] for 3-phase motors	Siemens type: 3RV2742, max. 70 A or 3VA51, max. 125 A; Iq = 5 kA Siemens type: 3RV2742, max.40 A or 3VA51, max. 60 A; Iq max = 65 kA Siemens type: 3RV2742, max. 70 A or 3VA51, max. 125 A; Iq = 5 kA Siemens type: 3VA51, max. 60 A; Iq max = 65 kA Siemens type: 3RV2742, max. 70 A or 3VA51, max. 125 A; Iq = 5 kA Siemens type: 3RV2742, max. 70 A or 3VA51, max. 125 A; Iq = 5 kA Siemens type: 3RV2742, max. 70 A or 3VA51, max. 125 A; Iq = 5 kA Type: Class RK5 / K5, max. 150 A; Iq = 100 kA Type: Class RK5 / K5, max. 150 A; Iq = 100 kA Type: Class J / L, max. 150 A; Iq = 100 kA
Modbus TCP PROFIBUS UL/CSA ratings manufacturer's article number of circuit breaker usable for Standard Faults at 460/480 V according to UL usable for High Faults at 460/480 V according to UL usable for Standard Faults at 460/480 V at insidedelta circuit according to UL usable for High Faults at 460/480 V at insidedelta circuit according to UL usable for High Faults at 460/480 V at insidedelta circuit according to UL usable for Standard Faults at 575/600 V according to UL usable for Standard Faults at 575/600 V at insidedelta circuit according to UL of the fuse usable for Standard Faults up to 575/600 V according to UL usable for High Faults up to 575/600 V according to UL usable for High Faults at inside-delta circuit up to 575/600 V according to UL usable for High Faults at inside-delta circuit up to 575/600 V according to UL operating power [hp] for 3-phase motors at 200/208 V at 50 °C rated value	Siemens type: 3RV2742, max. 70 A or 3VA51, max. 125 A; Iq = 5 kA Siemens type: 3RV2742, max.40 A or 3VA51, max. 60 A; Iq max = 65 kA Siemens type: 3RV2742, max. 70 A or 3VA51, max. 125 A; Iq = 5 kA Siemens type: 3VA51, max. 60 A; Iq max = 65 kA Siemens type: 3RV2742, max. 70 A or 3VA51, max. 125 A; Iq = 5 kA Siemens type: 3RV2742, max. 70 A or 3VA51, max. 125 A; Iq = 5 kA Siemens type: 3RV2742, max. 70 A or 3VA51, max. 125 A; Iq = 5 kA Type: Class RK5 / K5, max. 150 A; Iq = 100 kA Type: Class RK5 / K5, max. 150 A; Iq = 100 kA Type: Class J / L, max. 150 A; Iq = 100 kA
Modbus TCP PROFIBUS UL/CSA ratings manufacturer's article number of circuit breaker usable for Standard Faults at 460/480 V according to UL usable for High Faults at 460/480 V according to UL usable for Standard Faults at 460/480 V at insidedelta circuit according to UL usable for High Faults at 460/480 V at insidedelta circuit according to UL usable for High Faults at 460/480 V at insidedelta circuit according to UL usable for Standard Faults at 575/600 V according to UL usable for Standard Faults at 575/600 V at insidedelta circuit according to UL of the fuse usable for Standard Faults up to 575/600 V according to UL usable for High Faults up to 575/600 V according to UL usable for Standard Faults at inside-delta circuit up to 575/600 V according to UL usable for High Faults at inside-delta circuit up to 575/600 V according to UL operating power [hp] for 3-phase motors at 200/208 V at 50 °C rated value at 220/230 V at 50 °C rated value	Siemens type: 3RV2742, max. 70 A or 3VA51, max. 125 A; Iq = 5 kA Siemens type: 3RV2742, max.40 A or 3VA51, max. 60 A; Iq max = 65 kA Siemens type: 3RV2742, max. 70 A or 3VA51, max. 125 A; Iq = 5 kA Siemens type: 3VA51, max. 60 A; Iq max = 65 kA Siemens type: 3RV2742, max. 70 A or 3VA51, max. 125 A; Iq = 5 kA Siemens type: 3RV2742, max. 70 A or 3VA51, max. 125 A; Iq = 5 kA Siemens type: 3RV2742, max. 70 A or 3VA51, max. 125 A; Iq = 5 kA Type: Class RK5 / K5, max. 150 A; Iq = 100 kA Type: Class RK5 / K5, max. 150 A; Iq = 100 kA Type: Class J / L, max. 150 A; Iq = 100 kA
Modbus TCP PROFIBUS UL/CSA ratings manufacturer's article number of circuit breaker usable for Standard Faults at 460/480 V according to UL usable for High Faults at 460/480 V according to UL usable for Standard Faults at 460/480 V at insidedelta circuit according to UL usable for High Faults at 460/480 V at insidedelta circuit according to UL usable for High Faults at 575/600 V according to UL usable for Standard Faults at 575/600 V according to UL usable for Standard Faults at 575/600 V at insidedelta circuit according to UL of the fuse usable for Standard Faults up to 575/600 V according to UL usable for High Faults up to 575/600 V according to UL usable for Standard Faults at inside-delta circuit up to 575/600 V according to UL usable for High Faults at inside-delta circuit up to 575/600 V according to UL operating power [hp] for 3-phase motors at 200/208 V at 50 °C rated value at 460/480 V at 50 °C rated value at 460/480 V at 50 °C rated value	Siemens type: 3RV2742, max. 70 A or 3VA51, max. 125 A; lq = 5 kA Siemens type: 3RV2742, max. 40 A or 3VA51, max. 60 A; lq max = 65 kA Siemens type: 3RV2742, max. 70 A or 3VA51, max. 125 A; lq = 5 kA Siemens type: 3VA51, max. 60 A; lq max = 65 kA Siemens type: 3RV2742, max. 70 A or 3VA51, max. 125 A; lq = 5 kA Siemens type: 3RV2742, max. 70 A or 3VA51, max. 125 A; lq = 5 kA Siemens type: 3RV2742, max. 70 A or 3VA51, max. 125 A; lq = 5 kA Type: Class RK5 / K5, max. 150 A; lq = 100 kA Type: Class RK5 / K5, max. 150 A; lq = 100 kA Type: Class J / L, max. 150 A; lq = 100 kA 10 hp 10 hp 20 hp
Modbus TCP PROFIBUS UL/CSA ratings manufacturer's article number of circuit breaker usable for Standard Faults at 460/480 V according to UL usable for High Faults at 460/480 V according to UL usable for Standard Faults at 460/480 V at insidedelta circuit according to UL usable for High Faults at 460/480 V at insidedelta circuit according to UL usable for High Faults at 575/600 V according to UL usable for Standard Faults at 575/600 V according to UL usable for Standard Faults at 575/600 V at insidedelta circuit according to UL of the fuse usable for Standard Faults up to 575/600 V according to UL usable for High Faults up to 575/600 V according to UL usable for High Faults at inside-delta circuit up to 575/600 V according to UL usable for High Faults at inside-delta circuit up to 575/600 V according to UL operating power [hp] for 3-phase motors at 200/208 V at 50 °C rated value at 460/480 V at 50 °C rated value at 200/208 V at inside-delta circuit at 50 °C rated value at 200/208 V at inside-delta circuit at 50 °C rated value	Siemens type: 3RV2742, max. 70 A or 3VA51, max. 125 A; Iq = 5 kA Siemens type: 3RV2742, max.40 A or 3VA51, max. 60 A; Iq max = 65 kA Siemens type: 3RV2742, max. 70 A or 3VA51, max. 125 A; Iq = 5 kA Siemens type: 3VA51, max. 60 A; Iq max = 65 kA Siemens type: 3RV2742, max. 70 A or 3VA51, max. 125 A; Iq = 5 kA Siemens type: 3RV2742, max. 70 A or 3VA51, max. 125 A; Iq = 5 kA Siemens type: 3RV2742, max. 70 A or 3VA51, max. 125 A; Iq = 5 kA Type: Class RK5 / K5, max. 150 A; Iq = 100 kA Type: Class RK5 / K5, max. 150 A; Iq = 100 kA Type: Class J / L, max. 150 A; Iq = 100 kA 10 hp 10 hp 20 hp 15 hp
Modbus TCP PROFIBUS UL/CSA ratings manufacturer's article number of circuit breaker usable for Standard Faults at 460/480 V according to UL usable for High Faults at 460/480 V according to UL usable for Standard Faults at 460/480 V at insidedelta circuit according to UL usable for High Faults at 460/480 V at insidedelta circuit according to UL usable for Standard Faults at 575/600 V according to UL usable for Standard Faults at 575/600 V according to UL usable for Standard Faults at 575/600 V at insidedelta circuit according to UL usable for Standard Faults up to 575/600 V according to UL usable for High Faults up to 575/600 V according to UL usable for High Faults up to 575/600 V according to UL usable for High Faults at inside-delta circuit up to 575/600 V according to UL usable for High Faults at inside-delta circuit up to 575/600 V according to UL operating power [hp] for 3-phase motors at 200/208 V at 50 °C rated value at 260/480 V at 50 °C rated value at 200/208 V at inside-delta circuit at 50 °C rated value at 220/230 V at inside-delta circuit at 50 °C rated value at 220/230 V at inside-delta circuit at 50 °C rated value	Siemens type: 3RV2742, max. 70 A or 3VA51, max. 125 A; lq = 5 kA Siemens type: 3RV2742, max.40 A or 3VA51, max. 60 A; lq max = 65 kA Siemens type: 3RV2742, max. 70 A or 3VA51, max. 125 A; lq = 5 kA Siemens type: 3VA51, max. 60 A; lq max = 65 kA Siemens type: 3RV2742, max. 70 A or 3VA51, max. 125 A; lq = 5 kA Siemens type: 3RV2742, max. 70 A or 3VA51, max. 125 A; lq = 5 kA Siemens type: 3RV2742, max. 70 A or 3VA51, max. 125 A; lq = 5 kA Type: Class RK5 / K5, max. 150 A; lq = 5 kA Type: Class J / L, max. 150 A; lq = 100 kA Type: Class J / L, max. 150 A; lq = 100 kA 10 hp 10 hp 20 hp 15 hp 20 hp
Modbus TCP PROFIBUS UL/CSA ratings manufacturer's article number of circuit breaker usable for Standard Faults at 460/480 V according to UL usable for High Faults at 460/480 V according to UL usable for Standard Faults at 460/480 V at insidedelta circuit according to UL usable for High Faults at 460/480 V at insidedelta circuit according to UL usable for High Faults at 575/600 V according to UL usable for Standard Faults at 575/600 V according to UL usable for Standard Faults at 575/600 V at insidedelta circuit according to UL of the fuse usable for Standard Faults up to 575/600 V according to UL usable for High Faults up to 575/600 V according to UL usable for High Faults at inside-delta circuit up to 575/600 V according to UL usable for High Faults at inside-delta circuit up to 575/600 V according to UL operating power [hp] for 3-phase motors at 200/208 V at 50 °C rated value at 460/480 V at 50 °C rated value at 200/208 V at inside-delta circuit at 50 °C rated value at 200/208 V at inside-delta circuit at 50 °C rated value	Siemens type: 3RV2742, max. 70 A or 3VA51, max. 125 A; Iq = 5 kA Siemens type: 3RV2742, max. 40 A or 3VA51, max. 60 A; Iq max = 65 kA Siemens type: 3RV2742, max. 70 A or 3VA51, max. 125 A; Iq = 5 kA Siemens type: 3VA51, max. 60 A; Iq max = 65 kA Siemens type: 3RV2742, max. 70 A or 3VA51, max. 125 A; Iq = 5 kA Siemens type: 3RV2742, max. 70 A or 3VA51, max. 125 A; Iq = 5 kA Siemens type: 3RV2742, max. 70 A or 3VA51, max. 125 A; Iq = 5 kA Type: Class RK5 / K5, max. 150 A; Iq = 100 kA Type: Class RK5 / K5, max. 150 A; Iq = 100 kA Type: Class J / L, max. 150 A; Iq = 100 kA 10 hp 10 hp 20 hp 15 hp

Safety related data		
protection class IP on the front according to IEC 60529	IP20	
touch protection on the front according to IEC 60529	finger-safe, for vertical contact from the front	
electromagnetic compatibility	in accordance with IEC 60947-4-2	
Certificates/ approvals		

Certificates/ approvals

General Product Approval

EMC





Confirmation







Declaration of Conformity

Test Certificates

Marine / Shipping





Type Test Certificates/Test Report







Marine / Shipping

other



Confirmation

Further information

Siemens has decided to exit the Russian market (see here).

https://press.siemens.com/global/en/pressrelease/siemens-wind-down-russian-business

Siemens is working on the renewal of the current EAC certificates.

Please contact your local Siemens office on the status of validity of the EAC certification if you intend to import or offer to supply these products to an EAC relevant market (other than the sanctioned EAEU member states Russia or Belarus).

Information on the packaging

https://support.industry.siemens.com/cs/ww/en/view/109813875

Information- and Downloadcenter (Catalogs, Brochures,...)

https://www.siemens.com/ic10

Industry Mall (Online ordering system)

https://mall.industry.siemens.com/mall/en/en/Catalog/product?mlfb=3RW5217-1TC14

Cax online generator

http://support.automation.siemens.com/WW/CAXorder/default.aspx?lang=en&mlfb=3RW5217-1TC14

Service&Support (Manuals, Certificates, Characteristics, FAQs,...)

https://support.industry.siemens.com/cs/ww/en/ps/3RW5217-1TC14

 $Image\ database\ (product\ images,\ 2D\ dimension\ drawings,\ 3D\ models,\ device\ circuit\ diagrams,\ EPLAN\ macros,\ ...)$

http://www.automation.siemens.com/bilddb/cax_de.aspx?mlfb=3RW5217-1TC14&lang=en

Characteristic: Tripping characteristics, I2t, Let-through current

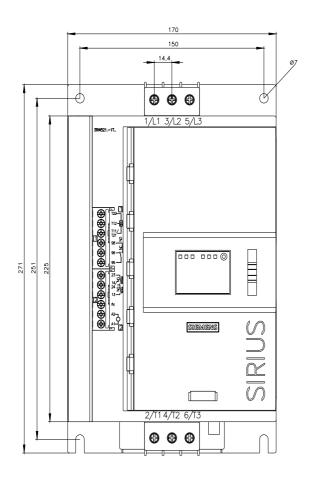
https://support.industry.siemens.com/cs/ww/en/ps/3RW5217-1TC14/char


Characteristic: Installation altitude

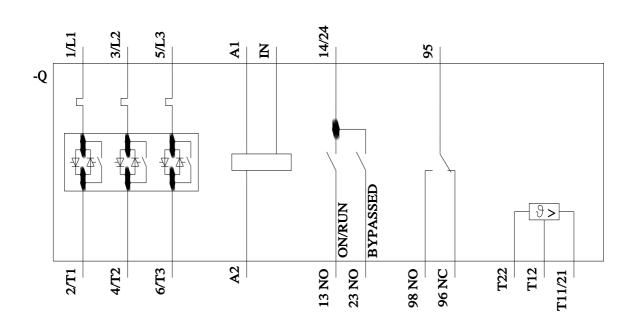
 $\underline{\text{http://www.automation.siemens.com/bilddb/index.aspx?view=Search\&mlfb=3RW5217-1TC14\&objecttype=14\&gridview=view1}$

Simulation Tool for Soft Starters (STS)

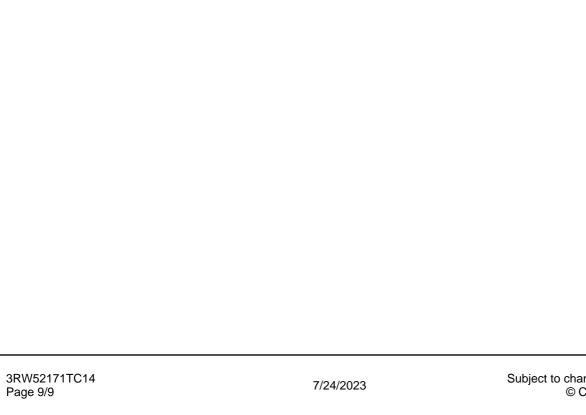
https://support.industry.siemens.com/cs/ww/en/view/101494917







last modified: 1/14/2023 🖸



Mouser Electronics

Authorized Distributor

Click to View Pricing, Inventory, Delivery & Lifecycle Information:

Siemens:

3RW52171TC14