SIEMENS

Data sheet 3RV2811-1GD10



Circuit breaker size S00 for transformer protection with approval circuit breaker UL 489, CSA C22.2 No.5-02 A-release 6.3 A N release 130 A screw terminal Standard switching capacity

product brand name	SIRIUS		
product designation	Circuit breaker		
design of the product	For transformer protection according to UL 489/CSA C22.2 No.5		
product type designation	3RV2		
General technical data			
size of the circuit-breaker	S00		
product extension auxiliary switch	Yes		
power loss [W] for rated value of the current			
 at AC in hot operating state 	7.25 W		
at AC in hot operating state per pole	2.4 W		
insulation voltage with degree of pollution 3 at AC rated value	690 V		
surge voltage resistance rated value	6 kV		
shock resistance according to IEC 60068-2-27	25 g / 11 ms (rectangular impulse and sine pulse)		
mechanical service life (operating cycles)			
 of the main contacts typical 	100 000		
of auxiliary contacts typical	100 000		
electrical endurance (operating cycles) typical	100 000		
reference code according to IEC 81346-2	Q		
Substance Prohibitance (Date)	10/01/2009		
Ambient conditions			
installation altitude at height above sea level maximum	2 000 m		
ambient temperature			
 during operation 	-20 +60 °C		
during storage	-50 +80 °C		
during transport	-50 +80 °C		
relative humidity during operation	10 95 %		
Main circuit			
number of poles for main current circuit	3		
operating voltage			
rated value	20 690 V		
 at AC-3 rated value maximum 	690 V		
at AC-3e rated value maximum	690 V		
operating frequency rated value	50 60 Hz		
operational current rated value	6.3 A		
operational current			
 at AC-3 at 400 V rated value 	6.3 A		
at AC-3e at 400 V rated value	6.3 A		
operating power			
• at AC-3			
— at 230 V rated value	1.5 kW		

— at 400 V rated value	2.2 kW
— at 500 V rated value	3 kW
— at 690 V rated value	4 kW
• at AC-3e	
— at 230 V rated value	1.5 kW
— at 400 V rated value	2.2 kW
— at 500 V rated value	3 kW
— at 690 V rated value	4 kW
operating frequency	
• at AC-3 maximum	15 1/h
• at AC-3e maximum	15 1/h
Protective and monitoring functions	
product function	
 ground fault detection 	No
phase failure detection	No
design of the overload release	thermal
maximum short-circuit current breaking capacity (Icu)	
at AC at 240 V rated value	100 kA
• at AC at 400 V rated value	100 kA
• at AC at 500 V rated value	100 kA
• at AC at 690 V rated value	6 kA
• at 480 AC Y/277 V according to UL 489 rated value	65 kA
operating short-circuit current breaking capacity (Ics) at AC	
• at 240 V rated value	100 kA
• at 400 V rated value	100 kA
• at 500 V rated value	100 kA
at 690 V rated value	4 kA
response value current of instantaneous short-circuit trip unit	130 A
Short-circuit protection	
product function short circuit protection	Yes
design of the short-circuit trip	magnetic
design of the fuse link for IT network for short-circuit protection of the main circuit	
● at 400 V	gG 50 A
● at 500 V	gG 40 A
● at 690 V	gG 35 A
Installation/ mounting/ dimensions	
mounting position	any
fastening method	screw and snap-on mounting onto 35 mm DIN rail according to DIN EN 60715
height	144 mm
width	45 mm
depth	97 mm
required spacing	
• for grounded parts at 400 V	
— downwards	30 mm
— upwards	30 mm
— at the side	30 mm
• for live parts at 400 V	
— downwards	30 mm
— upwards	30 mm
— at the side	30 mm
• for grounded parts at 500 V	
— downwards	30 mm
— upwards	30 mm
— at the side	30 mm
• for live parts at 500 V	
— downwards	30 mm
— upwards	30 mm
— at the side	30 mm
for grounded parts at 690 V	2.2
— downwards	70 mm

144 / 101 /		, ,
Confirmation	EHC	((
General Product Approval		Declaration of Con- formity
Certificates/ approvals		D 1 (1) 10
display version for switching status	Handle	
touch protection on the front according to IEC 60529	finger-safe, for vertical contact from the front	
protection class IP on the front according to IEC 60529	IP20	
T1 value for proof test interval or service life according to IEC 61508	10 a	
with low demand rate according to SN 31920	50 FIT	
failure rate [FIT]		
with high demand rate according to SN 31920	50 %	
with low demand rate according to SN 31920	50 %	
proportion of dangerous failures		
with high demand rate according to SN 31920	5 000	
B10 value		
Safety related data		
• for main contacts	M4	
design of the thread of the connection screw		
size of the screwdriver tip	Pozidriv size 2	
design of screwdriver shaft	Diameter 5 to 6 mm	
for main contacts with screw-type terminals	2.5 3 N·m	
tightening torque		
for AWG cables for main contacts	2x (14 10)	
 finely stranded with core end processing 	1 16 mm², max. 6 + 16 mm²	
— solid or stranded	1 10 mm², max. 2x 10 mm²	
for main contacts		
type of connectable conductor cross-sections		
circuit		
arrangement of electrical connectors for main current	Top and bottom	
for main current circuit	screw-type terminals	
type of electrical connection		
Connections/ Terminals		
— forwards	0 mm	
— at the side	30 mm	
— backwards	0 mm	
— upwards	70 mm	
— downwards	70 mm	
• for live parts at 690 V	O THILL	
— forwards	0 mm	
— at the side	30 mm	
— upwards — backwards	70 mm 0 mm	
umuumuda	70 mana	

Declaration of Conformity

Test Certificates

Marine / Shipping

other

Special Test Certific-<u>ate</u>

Type Test Certificates/Test Report





Confirmation

other Railway



Further information

Siemens has decided to exit the Russian market (see here).

https://press.siemens.com/global/en/pressrelease/siemens-wind-down-russian-business

Siemens is working on the renewal of the current EAC certificates.

Please contact your local Siemens office on the status of validity of the EAC certification if you intend to import or offer to supply these products to an EAC relevant market (other than the sanctioned EAEU member states Russia or Belarus).

Information on the packaging

https://support.industry.siemens.com/cs/ww/en/view/109813875

Information- and Downloadcenter (Catalogs, Brochures,...)

https://www.siemens.com/ic10

Industry Mall (Online ordering system)

https://mall.industry.siemens.com/mall/en/en/Catalog/product?mlfb=3RV2811-1GD10

Cax online generator

http://support.automation.siemens.com/WW/CAXorder/default.aspx?lang=en&mlfb=3RV2811-1GD10

Service&Support (Manuals, Certificates, Characteristics, FAQs,...)

https://support.industry.siemens.com/cs/ww/en/ps/3RV2811-1GD10

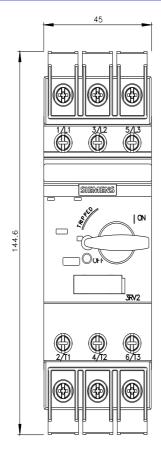
Image database (product images, 2D dimension drawings, 3D models, device circuit diagrams, EPLAN macros, ...)

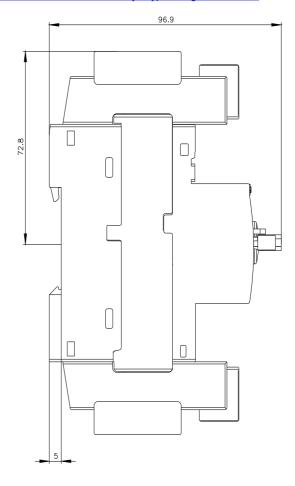
http://www.automation.siemens.com/bilddb/cax_de.aspx?mlfb=3RV2811-1GD10&lang=en

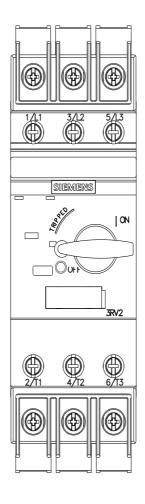
Characteristic: Tripping characteristics, I2t, Let-through current

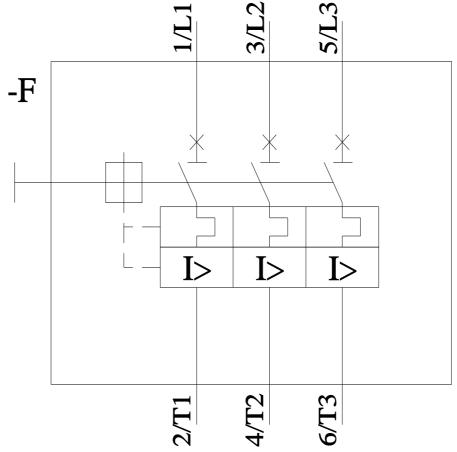
https://support.industry.siemens.com/cs/ww/en/ps/3RV2811-1GD10/char

Further characteristics (e.g. electrical endurance, switching frequency)
http://www.automation.siemens.com/bilddb/index.aspx?view=Search&mlfb=3RV2811-1GD10&objecttype=14&gridview=view1









last modified: 5/1/2023 🖸

Mouser Electronics

Authorized Distributor

Click to View Pricing, Inventory, Delivery & Lifecycle Information:

Siemens:

3RV28111GD10