SIEMENS

Data sheet

3RV2311-1CC10



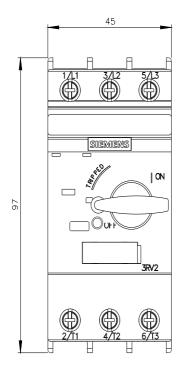
Circuit breaker size S00 for starter combination Rated current 2.5 A N-release 33 A screw terminal Standard switching capacity

product brand name	SIRIUS			
product designation	Circuit breaker			
design of the product	For starter combinations			
product type designation	3RV2			
General technical data				
size of the circuit-breaker	S00			
size of contactor can be combined company-specific	S00, S0			
product extension auxiliary switch	Yes			
power loss [W] for rated value of the current				
 at AC in hot operating state 	7.25 W			
 at AC in hot operating state per pole 	2.4 W			
insulation voltage with degree of pollution 3 at AC rated value	690 V			
surge voltage resistance rated value	6 kV			
shock resistance according to IEC 60068-2-27	25g / 11 ms			
mechanical service life (operating cycles)				
 of the main contacts typical 	100 000			
 of auxiliary contacts typical 	100 000			
electrical endurance (operating cycles) typical	100 000			
reference code according to IEC 81346-2	Q			
Substance Prohibitance (Date)	10/01/2009			
SVHC substance name	Lead - 7439-92-1			
Ambient conditions				
installation altitude at height above sea level maximum	2 000 m			
ambient temperature				
during operation	-20 +60 °C			
during storage	-50 +80 °C			
during transport	-50 +80 °C			
relative humidity during operation	10 95 %			
Main circuit				
number of poles for main current circuit	3			
operating voltage				
rated value	20 690 V			
 at AC-3 rated value maximum 	690 V			
• at AC-3e rated value maximum	690 V			
operating frequency rated value	50 60 Hz			
operational current rated value	2.5 A			
operational current				

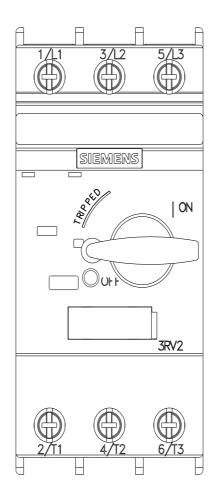
at AC-3 at 400 V rated value	2.5 A
at AC-3e at 400 V rated value	2.5 A
operating power	
• at AC-3	
— at 230 V rated value	0.4 kW
— at 400 V rated value	0.8 kW
— at 500 V rated value	1.1 kW
— at 690 V rated value	1.5 kW
• at AC-3e	
— at 230 V rated value	0.4 kW
— at 400 V rated value	0.8 kW
— at 500 V rated value	1.1 kW
— at 690 V rated value	1.5 kW
operating frequency	
• at AC-3 maximum	15 1/h
• at AC-3e maximum	15 1/h
Auxiliary circuit	
number of NC contacts for auxiliary contacts	0
number of NO contacts for auxiliary contacts	0
number of CO contacts for auxiliary contacts	0
Protective and monitoring functions	
product function	
 ground fault detection 	No
phase failure detection	No
maximum short-circuit current breaking capacity (Icu)	
at AC at 240 V rated value	100 kA
• at AC at 400 V rated value	100 kA
at AC at 500 V rated value	100 kA
at AC at 690 V rated value	10 kA
operating short-circuit current breaking capacity (lcs) at AC	
• at 240 V rated value	100 kA
• at 400 V rated value	100 kA
at 500 V rated value	100 kA
at 690 V rated value	10 kA
response value current of instantaneous short-circuit trip unit	33 A
UL/CSA ratings	
full-load current (FLA) for 3-phase AC motor	
• at 480 V rated value	2.5 A
at 600 V rated value	2.5 A
yielded mechanical performance [hp]	
for single-phase AC motor	
— at 230 V rated value	0.17 hp
• for 3-phase AC motor	0.5 hp
- at 200/208 V rated value	0.5 hp
- at 220/230 V rated value	0.5 hp
- at 460/480 V rated value	1 hp
- at 575/600 V rated value	1.5 hp
Short-circuit protection	Vee
product function short circuit protection	Yes
design of the short-circuit trip	magnetic
design of the fuse link for IT network for short-circuit protection of the main circuit	
• at 400 V	gL/gG 25 A
• at 500 V	gL/gG 25 A
• at 690 V	gL/gG 20 A
Installation/ mounting/ dimensions	
mounting position	any
fastening method	screw and snap-on mounting onto 35 mm DIN rail according to DIN EN 60715
height	97 mm
width	45 mm
depth	97 mm

required spacing	
 with side-by-side mounting at the side 	0 mm
 for grounded parts at 400 V 	
— downwards	30 mm
— upwards	30 mm
— at the side	9 mm
 for live parts at 400 V 	
— downwards	30 mm
— upwards	30 mm
— at the side	9 mm
 for grounded parts at 500 V 	
— downwards	30 mm
— upwards	30 mm
— at the side	9 mm
 for live parts at 500 V 	
— downwards	30 mm
— upwards	30 mm
— at the side	9 mm
• for grounded parts at 690 V	
— downwards	50 mm
— upwards	50 mm
— backwards	0 mm
— at the side	30 mm
— forwards	0 mm
 for live parts at 690 V 	
— downwards	50 mm
— upwards	50 mm
— backwards	0 mm
— at the side	30 mm
forwarde	0 mm
— forwards	
Connections/ Terminals	
Connections/ Terminals	screw-type terminals
Connections/ Terminals type of electrical connection • for main current circuit arrangement of electrical connectors for main current	
Connections/ Terminals type of electrical connection • for main current circuit arrangement of electrical connectors for main current circuit	screw-type terminals
Connections/ Terminals type of electrical connection • for main current circuit arrangement of electrical connectors for main current circuit type of connectable conductor cross-sections	screw-type terminals
Connections/ Terminals type of electrical connection • for main current circuit arrangement of electrical connectors for main current circuit type of connectable conductor cross-sections • for main contacts	screw-type terminals Top and bottom
Connections/ Terminals type of electrical connection • for main current circuit arrangement of electrical connectors for main current circuit type of connectable conductor cross-sections • for main contacts — solid or stranded	screw-type terminals Top and bottom 2x (0,75 2,5 mm²), 2x 4 mm²
Connections/ Terminals type of electrical connection • for main current circuit arrangement of electrical connectors for main current circuit type of connectable conductor cross-sections • for main contacts — solid or stranded — finely stranded with core end processing	screw-type terminals Top and bottom 2x (0,75 2,5 mm²), 2x 4 mm² 2x (0.5 1.5 mm²), 2x (0.75 2.5 mm²)
Connections/ Terminals type of electrical connection • for main current circuit arrangement of electrical connectors for main current circuit type of connectable conductor cross-sections • for main contacts — solid or stranded — finely stranded with core end processing • for AWG cables for main contacts	screw-type terminals Top and bottom 2x (0,75 2,5 mm²), 2x 4 mm²
Connections/ Terminals type of electrical connection • for main current circuit arrangement of electrical connectors for main current circuit type of connectable conductor cross-sections • for main contacts — solid or stranded — finely stranded with core end processing • for AWG cables for main contacts tightening torque	screw-type terminals Top and bottom 2x (0,75 2,5 mm²), 2x 4 mm² 2x (0.5 1.5 mm²), 2x (0.75 2.5 mm²) 2x (18 14), 2x 12
Connections/ Terminals type of electrical connection • for main current circuit arrangement of electrical connectors for main current circuit type of connectable conductor cross-sections • for main contacts solid or stranded finely stranded with core end processing • for AWG cables for main contacts tightening torque • for main contacts with screw-type terminals	screw-type terminals Top and bottom 2x (0,75 2,5 mm²), 2x 4 mm² 2x (0.5 1.5 mm²), 2x (0.75 2.5 mm²) 2x (18 14), 2x 12 0.8 1.2 N·m
Connections/ Terminals type of electrical connection for main current circuit arrangement of electrical connectors for main current circuit type of connectable conductor cross-sections for main contacts solid or stranded finely stranded with core end processing for AWG cables for main contacts tightening torque for main contacts with screw-type terminals design of screwdriver shaft 	screw-type terminals Top and bottom 2x (0,75 2,5 mm ²), 2x 4 mm ² 2x (0.5 1.5 mm ²), 2x (0.75 2.5 mm ²) 2x (18 14), 2x 12 0.8 1.2 N·m Diameter 5 to 6 mm
Connections/ Terminals type of electrical connection • for main current circuit arrangement of electrical connectors for main current circuit type of connectable conductor cross-sections • for main contacts - solid or stranded - finely stranded with core end processing • for AWG cables for main contacts tightening torque • for main contacts with screw-type terminals design of screwdriver shaft size of the screwdriver tip	screw-type terminals Top and bottom 2x (0,75 2,5 mm²), 2x 4 mm² 2x (0.5 1.5 mm²), 2x (0.75 2.5 mm²) 2x (18 14), 2x 12 0.8 1.2 N·m
Connections/ Terminals type of electrical connection • for main current circuit arrangement of electrical connectors for main current circuit type of connectable conductor cross-sections • for main contacts - solid or stranded - finely stranded with core end processing • for AWG cables for main contacts tightening torque • for main contacts with screw-type terminals design of screwdriver shaft size of the screwdriver tip design of the thread of the connection screw	screw-type terminals Top and bottom 2x (0,75 2,5 mm ²), 2x 4 mm ² 2x (0.5 1.5 mm ²), 2x (0.75 2.5 mm ²) 2x (18 14), 2x 12 0.8 1.2 N·m Diameter 5 to 6 mm Pozidriv size 2
Connections/ Terminals type of electrical connection • for main current circuit arrangement of electrical connectors for main current circuit type of connectable conductor cross-sections • for main contacts	screw-type terminals Top and bottom 2x (0,75 2,5 mm ²), 2x 4 mm ² 2x (0.5 1.5 mm ²), 2x (0.75 2.5 mm ²) 2x (18 14), 2x 12 0.8 1.2 N·m Diameter 5 to 6 mm
Connections/ Terminals type of electrical connection • for main current circuit arrangement of electrical connectors for main current circuit type of connectable conductor cross-sections • for main contacts - solid or stranded - finely stranded with core end processing • for AWG cables for main contacts tightening torque • for main contacts with screw-type terminals design of screwdriver shaft size of the screwdriver tip design of the thread of the connection screw • for main contacts	screw-type terminals Top and bottom 2x (0,75 2,5 mm ²), 2x 4 mm ² 2x (0.5 1.5 mm ²), 2x (0.75 2.5 mm ²) 2x (18 14), 2x 12 0.8 1.2 N·m Diameter 5 to 6 mm Pozidriv size 2 M3
Connections/ Terminals type of electrical connection • for main current circuit arrangement of electrical connectors for main current circuit type of connectable conductor cross-sections • for main contacts - solid or stranded - finely stranded with core end processing • for AWG cables for main contacts tightening torque • for main contacts with screw-type terminals design of screwdriver shaft size of the screwdriver tip design of the thread of the connection screw • for main contacts Safety related data product function suitable for safety function	screw-type terminals Top and bottom 2x (0,75 2,5 mm ²), 2x 4 mm ² 2x (0.5 1.5 mm ²), 2x (0.75 2.5 mm ²) 2x (18 14), 2x 12 0.8 1.2 N·m Diameter 5 to 6 mm Pozidriv size 2
Connections/ Terminals type of electrical connection • for main current circuit arrangement of electrical connectors for main current circuit type of connectable conductor cross-sections • for main contacts - solid or stranded - finely stranded with core end processing • for AWG cables for main contacts tightening torque • for main contacts with screw-type terminals design of screwdriver shaft size of the screwdriver tip design of the thread of the connection screw • for main contacts Safety related data product function suitable for safety function suitability for use	screw-type terminals Top and bottom 2x (0,75 2,5 mm ²), 2x 4 mm ² 2x (0.5 1.5 mm ²), 2x (0.75 2.5 mm ²) 2x (18 14), 2x 12 0.8 1.2 N·m Diameter 5 to 6 mm Pozidriv size 2 M3 Yes
Connections/ Terminals type of electrical connection • for main current circuit arrangement of electrical connectors for main current circuit type of connectable conductor cross-sections • for main contacts - solid or stranded - finely stranded with core end processing • for AWG cables for main contacts tightening torque • for main contacts with screw-type terminals design of screwdriver shaft size of the screwdriver tip design of the thread of the connection screw • for main contacts Safety related data product function suitable for safety function suitability for use • safety-related switching on	screw-type terminals Top and bottom 2x (0,75 2,5 mm ²), 2x 4 mm ² 2x (0.5 1.5 mm ²), 2x (0.75 2.5 mm ²) 2x (18 14), 2x 12 0.8 1.2 N·m Diameter 5 to 6 mm Pozidriv size 2 M3 Yes No
Connections/ Terminals type of electrical connection • for main current circuit arrangement of electrical connectors for main current circuit type of connectable conductor cross-sections • for main contacts - solid or stranded - finely stranded with core end processing • for AWG cables for main contacts tightening torque • for main contacts with screw-type terminals design of screwdriver shaft size of the screwdriver tip design of the thread of the connection screw • for main contacts Safety related data product function suitable for safety function suitability for use • safety-related switching OFF	screw-type terminals Top and bottom 2x (0,75 2,5 mm²), 2x 4 mm² 2x (0.5 1.5 mm²), 2x (0.75 2.5 mm²) 2x (18 14), 2x 12 0.8 1.2 N·m Diameter 5 to 6 mm Pozidriv size 2 M3 Yes No Yes
Connections/ Terminals type of electrical connection • for main current circuit arrangement of electrical connectors for main current circuit type of connectable conductor cross-sections • for main contacts - solid or stranded - finely stranded with core end processing • for AWG cables for main contacts tightening torque • for main contacts with screw-type terminals design of screwdriver shaft size of the screwdriver tip design of the thread of the connection screw • for main contacts Safety related data product function suitable for safety function suitability for use • safety-related switching on • safety-related switching OFF service life maximum	screw-type terminals Top and bottom 2x (0,75 2,5 mm²), 2x 4 mm² 2x (0.5 1.5 mm²), 2x (0.75 2.5 mm²) 2x (18 14), 2x 12 0.8 1.2 N·m Diameter 5 to 6 mm Pozidriv size 2 M3 Yes No Yes 10 a
Connections/ Terminals type of electrical connection • for main current circuit arrangement of electrical connectors for main current circuit type of connectable conductor cross-sections • for main contacts - solid or stranded - finely stranded with core end processing • for AWG cables for main contacts tightening torque • for main contacts with screw-type terminals design of screwdriver shaft size of the screwdriver tip design of the thread of the connection screw • for main contacts Safety related data product function suitable for safety function suitability for use • safety-related switching OFF service life maximum test wear-related service life necessary	screw-type terminals Top and bottom 2x (0,75 2,5 mm²), 2x 4 mm² 2x (0.5 1.5 mm²), 2x (0.75 2.5 mm²) 2x (18 14), 2x 12 0.8 1.2 N·m Diameter 5 to 6 mm Pozidriv size 2 M3 Yes No Yes
Connections/ Terminals type of electrical connection • for main current circuit arrangement of electrical connectors for main current circuit type of connectable conductor cross-sections • for main contacts - solid or stranded - finely stranded with core end processing • for AWG cables for main contacts tightening torque • for main contacts with screw-type terminals design of screwdriver shaft size of the screwdriver shaft size of the screwdriver tip design of the thread of the connection screw • for main contacts Safety related data product function suitable for safety function suitability for use • safety-related switching on • safety-related switching OFF service life maximum test wear-related service life necessary proportion of dangerous failures proportion of dangerous failures	screw-type terminals Top and bottom 2x (0,75 2,5 mm ²), 2x 4 mm ² 2x (0.5 1.5 mm ²), 2x (0.75 2.5 mm ²) 2x (18 14), 2x 12 0.8 1.2 N·m Diameter 5 to 6 mm Pozidriv size 2 M3 Yes No Yes 10 a Yes
Connections/ Terminals type of electrical connection • for main current circuit arrangement of electrical connectors for main current circuit type of connectable conductor cross-sections • for main contacts - solid or stranded - finely stranded with core end processing • for AWG cables for main contacts tightening torque • for main contacts with screw-type terminals design of screwdriver shaft size of the screwdriver shaft size of the screwdriver tip design of the thread of the connection screw • for main contacts Safety related data product function suitable for safety function suitability for use • safety-related switching on • safety-related switching OFF service life maximum test wear-related service life necessary proportion of dangerous failures • with low demand rate according to SN 31920	screw-type terminals Top and bottom 2x (0,75 2,5 mm²), 2x 4 mm² 2x (0.75 2,5 mm²), 2x 4 mm² 2x (0.5 1.5 mm²), 2x (0.75 2.5 mm²) 2x (18 14), 2x 12 0.8 1.2 N·m Diameter 5 to 6 mm Pozidriv size 2 M3 Yes No Yes 10 a Yes 40 %
Connections/ Terminals type of electrical connection • for main current circuit arrangement of electrical connectors for main current circuit arrangement of electrical connectors for main current circuit type of connectable conductor cross-sections • for main contacts	screw-type terminals Top and bottom 2x (0,75 2,5 mm²), 2x 4 mm² 2x (0.5 1.5 mm²), 2x (0.75 2.5 mm²) 2x (18 14), 2x 12 0.8 1.2 N·m Diameter 5 to 6 mm Pozidriv size 2 M3 Yes No Yes 10 a Yes
Connections/ Terminals type of electrical connection • for main current circuit arrangement of electrical connectors for main current circuit type of connectable conductor cross-sections • for main contacts	screw-type terminals Top and bottom 2x (0,75 2,5 mm²), 2x 4 mm² 2x (0.75 2,5 mm²), 2x 4 mm² 2x (0.5 1.5 mm²), 2x (0.75 2.5 mm²) 2x (18 14), 2x 12 0.8 1.2 N·m Diameter 5 to 6 mm Pozidriv size 2 M3 Yes No Yes 10 a Yes 40 %
Connections/ Terminals type of electrical connection • for main current circuit arrangement of electrical connectors for main current circuit type of connectable conductor cross-sections • for main contacts - solid or stranded - finely stranded with core end processing • for AWG cables for main contacts tightening torque • for main contacts with screw-type terminals design of screwdriver shaft size of the screwdriver stip design of the thread of the connection screw • for main contacts Safety related data product function suitable for safety function suitability for use • safety-related switching on • safety-related service life necessary proportion of dangerous failures • with low demand rate according to SN 31920 B10 value with high demand rate according to SN 31920 failure rate [FIT] with low demand rate according to SN 31920	screw-type terminals Top and bottom 2x (0,75 2,5 mm²), 2x 4 mm² 2x (0.5 1.5 mm²), 2x (0.75 2.5 mm²) 2x (18 14), 2x 12 0.8 1.2 N·m Diameter 5 to 6 mm Pozidriv size 2 M3 Yes 10 a Yes 40 % 50 %
Connections/ Terminals type of electrical connection • for main current circuit arrangement of electrical connectors for main current circuit type of connectable conductor cross-sections • for main contacts — solid or stranded — finely stranded with core end processing • for AWG cables for main contacts tightening torque • for main contacts with screw-type terminals design of screwdriver shaft size of the screwdriver tip design of the thread of the connection screw • for main contacts Safety related data product function suitable for safety function suitability for use • safety-related switching on • safety-related service life necessary proportion of dangerous failures • with low demand rate according to SN 31920 • with high demand rate according to SN 31920 B10 value with high demand rate according to SN 31920 failure rate [FIT] with low demand rate according to SN	screw-type terminals Top and bottom 2x (0,75 2,5 mm²), 2x 4 mm² 2x (0.5 1.5 mm²), 2x (0.75 2.5 mm²) 2x (18 14), 2x 12 0.8 1.2 N·m Diameter 5 to 6 mm Pozidriv size 2 M3 Yes 10 a Yes 40 % 50 % 5 000

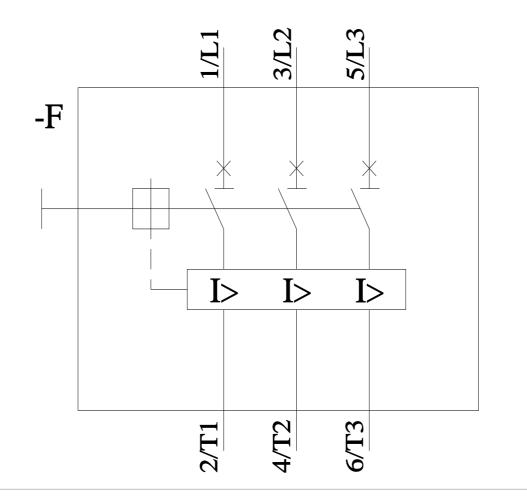
	ording to ISO 13849-2 I	necessary	Yes			
IEC 61508						
safety device type according to IEC 61508-2		Туре А				
 T1 value for proof test interval or service life according to IEC 61508 		10 a				
Electrical Safety						
•	the front according to	IEC 60529	IP20			
protection class IP on the front according to IEC 60529 touch protection on the front according to IEC 60529		finger-safe, for vertical contact from the front				
Display						
display version for switc	hing status		Handle		_	_
General Product Appr	oval					
C C EG-Konf.	UK CA	<u>Confirmatio</u>			(UL)	EAC
Test Certificates		Marine / Shipp	ing			
Special Test Certific- ate	Type Test Certific- ates/Test Report	ABS		E A U TA S		Lloyd's Register uts
Marine / Shipping		other				Railway
PRS	RINA	Miscellaneou	<u>us Confirr</u>	<u>mation</u>	VDE	<u>Special Test Certific-</u> <u>ate</u>
Railway	Environment					
<u>Confirmation</u>	EPD	Siemens EcoTech	Environme firma			
urther information						
	ckaging siemens.com/cs/ww/en/v nloadcenter (Catalogs,					
https://www.siemens.co		5.00nu163,)				
Industry Mall (Online ordering system) https://mall.industry.siemens.com/mall/en/en/Catalog/product?mlfb=3RV2311-1CC10						
Cax online generator						
Service&Support (Man	n.siemens.com/WW/CA) nuals, Certificates, Char siemens.com/cs/ww/en/p	racteristics, FAQs	.,)	<u>/2311-1CC10</u>		
Image database (produ	uct images, 2D dimensi	on drawings, 3D ı	models, device circ	uit diagrams,	EPLAN macros,)	
Characteristic: Trippin	siemens.com/bilddb/cax ng characteristics, I²t, L	et-through curren	t	en l		
Further characteristics	siemens.com/cs/ww/en/p s (e.g. electrical endura siemens.com/bilddb/inde	nce, switching fre	equency)	CC10&objectty	pe=14&gridview=view1	







4/19/2024



last modified:

4/12/2024 🖸

Mouser Electronics

Authorized Distributor

Click to View Pricing, Inventory, Delivery & Lifecycle Information:

Siemens:

3RV23111CC10