SIEMENS

Data sheet 3RV2021-1FA10



Circuit breaker size S0 for motor protection, CLASS 10 A-release 3.5...5 A N release 65 A screw terminal Standard switching capacity

product brand name	SIRIUS
product designation	Circuit breaker
design of the product	For motor protection
product type designation	3RV2
General technical data	
size of the circuit-breaker	S0
size of contactor can be combined company-specific	S00, S0
product extension auxiliary switch	Yes
power loss [W] for rated value of the current	
 at AC in hot operating state 	7.25 W
 at AC in hot operating state per pole 	2.4 W
insulation voltage with degree of pollution 3 at AC rated value	690 V
surge voltage resistance rated value	6 kV
shock resistance according to IEC 60068-2-27	25g / 11 ms
mechanical service life (operating cycles)	
 of the main contacts typical 	100 000
of auxiliary contacts typical	100 000
electrical endurance (operating cycles) typical	100 000
type of protection according to ATEX directive 2014/34/EU	Ex II (2) GD
certificate of suitability according to ATEX directive 2014/34/EU	DMT 02 ATEX F 001
reference code according to IEC 81346-2	Q
Substance Prohibitance (Date)	10/01/2009
Ambient conditions	
installation altitude at height above sea level maximum	2 000 m
ambient temperature	
 during operation 	-20 +60 °C
 during storage 	-50 +80 °C
during transport	-50 +80 °C
relative humidity during operation	10 95 %
Main circuit	
number of poles for main current circuit	3
adjustable current response value current of the current- dependent overload release	3.5 5 A
operating voltage	
rated value	20 690 V
 at AC-3 rated value maximum 	690 V
at AC-3e rated value maximum	690 V
operating frequency rated value	50 60 Hz
operational current rated value	5 A
operational current	

 at AC-3 at 400 V rated value 	5 A
 at AC-3e at 400 V rated value 	5 A
operating power	
• at AC-3	
— at 230 V rated value	1.1 kW
— at 400 V rated value	1.5 kW
— at 500 V rated value	2.2 kW
— at 690 V rated value	4 kW
• at AC-3e	
— at 230 V rated value	1.1 kW
— at 400 V rated value	1.5 kW
— at 500 V rated value	2.2 kW
— at 690 V rated value	4 kW
operating frequency	4 KW
at AC-3 maximum	15 1/h
at AC-3e maximum	15 1/h
	13 1/11
Auxiliary circuit	
number of NC contacts for auxiliary contacts	0
number of NO contacts for auxiliary contacts	0
number of CO contacts for auxiliary contacts	0
Protective and monitoring functions	
product function	
ground fault detection	No
phase failure detection	Yes
trip class	CLASS 10
design of the overload release	thermal
maximum short-circuit current breaking capacity (Icu)	
 at AC at 240 V rated value 	100 kA
 at AC at 400 V rated value 	100 kA
 at AC at 500 V rated value 	100 kA
 at AC at 690 V rated value 	6 kA
operating short-circuit current breaking capacity (Ics) at AC	
at 240 V rated value	100 kA
at 400 V rated value	100 kA
at 500 V rated value	100 kA
at 690 V rated value	4 kA
response value current of instantaneous short-circuit trip unit	65 A
UL/CSA ratings	
full-load current (FLA) for 3-phase AC motor	
full-load current (FLA) for 3-phase AC motor	5.0
• at 480 V rated value	5 A
at 480 V rated value at 600 V rated value	5 A 5 A
at 480 V rated value at 600 V rated value yielded mechanical performance [hp]	
at 480 V rated value at 600 V rated value yielded mechanical performance [hp] for single-phase AC motor	5 A
at 480 V rated value at 600 V rated value yielded mechanical performance [hp] for single-phase AC motor — at 110/120 V rated value	5 A 0.17 hp
at 480 V rated value at 600 V rated value yielded mechanical performance [hp] for single-phase AC motor at 110/120 V rated value at 230 V rated value	5 A
at 480 V rated value at 600 V rated value yielded mechanical performance [hp] for single-phase AC motor at 110/120 V rated value at 230 V rated value for 3-phase AC motor	5 A 0.17 hp 0.5 hp
at 480 V rated value at 600 V rated value yielded mechanical performance [hp] for single-phase AC motor — at 110/120 V rated value — at 230 V rated value for 3-phase AC motor — at 200/208 V rated value	5 A 0.17 hp 0.5 hp 1 hp
at 480 V rated value at 600 V rated value yielded mechanical performance [hp] for single-phase AC motor at 110/120 V rated value at 230 V rated value for 3-phase AC motor at 200/208 V rated value at 220/230 V rated value	5 A 0.17 hp 0.5 hp 1 hp 1 hp
at 480 V rated value at 600 V rated value yielded mechanical performance [hp] for single-phase AC motor at 110/120 V rated value at 230 V rated value for 3-phase AC motor at 200/208 V rated value at 220/230 V rated value at 460/480 V rated value	5 A 0.17 hp 0.5 hp 1 hp
 at 480 V rated value at 600 V rated value yielded mechanical performance [hp] for single-phase AC motor — at 110/120 V rated value — at 230 V rated value for 3-phase AC motor — at 200/208 V rated value — at 220/230 V rated value — at 460/480 V rated value — at 575/600 V rated value 	5 A 0.17 hp 0.5 hp 1 hp 1 hp
at 480 V rated value at 600 V rated value yielded mechanical performance [hp] for single-phase AC motor at 110/120 V rated value at 230 V rated value for 3-phase AC motor at 200/208 V rated value at 220/230 V rated value at 460/480 V rated value	5 A 0.17 hp 0.5 hp 1 hp 1 hp 3 hp
 at 480 V rated value at 600 V rated value yielded mechanical performance [hp] for single-phase AC motor — at 110/120 V rated value — at 230 V rated value for 3-phase AC motor — at 200/208 V rated value — at 220/230 V rated value — at 460/480 V rated value — at 575/600 V rated value 	5 A 0.17 hp 0.5 hp 1 hp 1 hp 3 hp
at 480 V rated value at 600 V rated value yielded mechanical performance [hp] for single-phase AC motor at 110/120 V rated value at 230 V rated value for 3-phase AC motor at 200/208 V rated value at 220/230 V rated value at 460/480 V rated value at 575/600 V rated value Short-circuit protection	5 A 0.17 hp 0.5 hp 1 hp 1 hp 3 hp 3 hp
at 480 V rated value at 600 V rated value yielded mechanical performance [hp] for single-phase AC motor at 110/120 V rated value at 230 V rated value for 3-phase AC motor at 200/208 V rated value at 220/230 V rated value at 460/480 V rated value at 575/600 V rated value Short-circuit protection product function short circuit protection	5 A 0.17 hp 0.5 hp 1 hp 1 hp 3 hp 3 hp
at 480 V rated value at 600 V rated value yielded mechanical performance [hp] for single-phase AC motor at 110/120 V rated value at 230 V rated value for 3-phase AC motor at 200/208 V rated value at 220/230 V rated value at 460/480 V rated value at 575/600 V rated value Short-circuit protection product function short circuit protection design of the short-circuit trip Installation/ mounting/ dimensions	5 A 0.17 hp 0.5 hp 1 hp 1 hp 3 hp 3 hp
at 480 V rated value at 600 V rated value yielded mechanical performance [hp] for single-phase AC motor at 110/120 V rated value at 230 V rated value for 3-phase AC motor at 200/208 V rated value at 220/230 V rated value at 460/480 V rated value at 575/600 V rated value short-circuit protection product function short circuit protection design of the short-circuit trip Installation/ mounting/ dimensions mounting position	5 A 0.17 hp 0.5 hp 1 hp 1 hp 3 hp 3 hp Yes magnetic
at 480 V rated value at 600 V rated value yielded mechanical performance [hp] for single-phase AC motor at 110/120 V rated value at 230 V rated value for 3-phase AC motor at 200/208 V rated value at 220/230 V rated value at 460/480 V rated value at 575/600 V rated value short-circuit protection product function short circuit protection design of the short-circuit trip Installation/ mounting/ dimensions mounting position fastening method	5 A 0.17 hp 0.5 hp 1 hp 1 hp 3 hp 3 hp Yes magnetic
at 480 V rated value at 600 V rated value yielded mechanical performance [hp] for single-phase AC motor — at 110/120 V rated value — at 230 V rated value for 3-phase AC motor — at 200/208 V rated value — at 220/230 V rated value — at 460/480 V rated value — at 575/600 V rated value Short-circuit protection product function short circuit protection design of the short-circuit trip Installation/ mounting/ dimensions mounting position	0.17 hp 0.5 hp 1 hp 1 hp 3 hp 3 hp Yes magnetic any screw and snap-on mounting onto 35 mm DIN rail according to DIN EN 60715
at 480 V rated value at 600 V rated value yielded mechanical performance [hp] for single-phase AC motor at 110/120 V rated value at 230 V rated value for 3-phase AC motor at 200/208 V rated value at 220/230 V rated value at 460/480 V rated value at 575/600 V rated value short-circuit protection product function short circuit protection design of the short-circuit trip Installation/ mounting/ dimensions mounting position fastening method height	0.17 hp 0.5 hp 1 hp 1 hp 3 hp 3 hp 3 hp Yes magnetic any screw and snap-on mounting onto 35 mm DIN rail according to DIN EN 60715 97 mm

with side-by-side mounting at the side	0 mm	
• for grounded parts at 400 V		
— downwards	30 mm	
— upwards	30 mm	
— at the side	9 mm	
• for live parts at 400 V		
— downwards	30 mm	
— upwards	30 mm	
— at the side	9 mm	
for grounded parts at 500 V	C 11111	
— downwards	30 mm	
— upwards	30 mm	
— at the side	9 mm	
• for live parts at 500 V		
— downwards	30 mm	
— upwards	30 mm	
— at the side	9 mm	
for grounded parts at 690 V	V IIIIII	
— downwards	50 mm	
— upwards	50 mm	
— upwards — backwards	0 mm	
— at the side	30 mm	
— forwards	0 mm	
• for live parts at 690 V	50 mm	
— downwards	50 mm	
— upwards	50 mm	
— backwards	0 mm	
— at the side	30 mm	
— forwards	0 mm	
Connections/ Terminals		
type of electrical connection		
for main current circuit	screw-type terminals	
arrangement of electrical connectors for main current circuit	Top and bottom	
type of connectable conductor cross-sections		
for main contacts		
— solid or stranded	2x (1 2.5 mm²), 2x (2.5 10 mm²)	
 finely stranded with core end processing 	2x (1 2.5 mm²), 2x (2.5 6 mm²), 1x 10 mm²	
for AWG cables for main contacts	2x (16 12), 2x (14 8)	
tightening torque		
for main contacts with screw-type terminals	2 2.5 N·m	
design of screwdriver shaft	Diameter 5 to 6 mm	
size of the screwdriver tip	Pozidriv size 2	
design of the thread of the connection screw		
• for main contacts	M4	
Safety related data		
B10 value		
with high demand rate according to SN 31920	5 000	
proportion of dangerous failures		
with low demand rate according to SN 31920	50 %	
with high demand rate according to SN 31920 with high demand rate according to SN 31920	50 %	
failure rate [FIT]	33 A	
with low demand rate according to SN 31920	50 FIT	
T1 value for proof test interval or service life according to IEC	10 a	
61508	10 0	
protection class IP on the front according to IEC 60529	IP20	
touch protection on the front according to IEC 60529	finger-safe, for vertical contact from the front	
display version for switching status	Handle	
Certificates/ approvals		
		For use in hazard-
General Product Approval		ous locations



Confirmation



FA



For use in hazardous locations

Declaration of Conformity

Test Certificates

Marine / Shipping







Special Test Certificate

<u>KC</u>

Type Test Certificates/Test Report



Marine / Shipping







LRS



Confirmation

other

other

Railway



Vibration and Shock

Confirmation

Further information

Siemens has decided to exit the Russian market (see here).

https://press.siemens.com/global/en/pressrelease/siemens-wind-down-russian-business

Siemens is working on the renewal of the current EAC certificates.

Please contact your local Siemens office on the status of validity of the EAC certification if you intend to import or offer to supply these products to an EAC relevant market (other than the sanctioned EAEU member states Russia or Belarus).

Information on the packaging

https://support.industry.siemens.com/cs/ww/en/view/109813875

Information- and Downloadcenter (Catalogs, Brochures,...)

https://www.siemens.com/ic10

Industry Mall (Online ordering system)

https://mall.industry.siemens.com/mall/en/en/Catalog/product?mlfb=3RV2021-1FA10

Cax online generator

 $\underline{\text{http://support.automation.siemens.com/WW/CAXorder/default.aspx?lang=en\&mlfb=3RV2021-1FA10}\\$

Service&Support (Manuals, Certificates, Characteristics, FAQs,...)

https://support.industry.siemens.com/cs/ww/en/ps/3RV2021-1FA10

Image database (product images, 2D dimension drawings, 3D models, device circuit diagrams, EPLAN macros, ...)

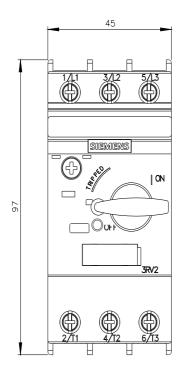
http://www.automation.siemens.com/bilddb/cax_de.aspx?mlfb=3RV2021-1FA10&lang=en

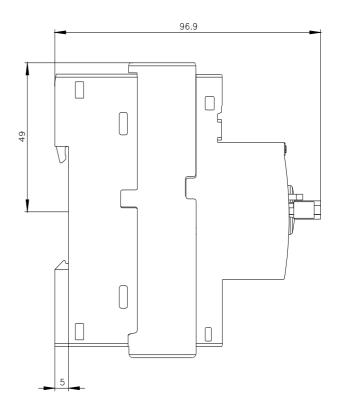
Characteristic: Tripping characteristics, I2t, Let-through current

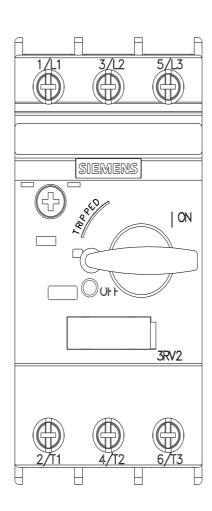
https://support.industry.siemens.com/cs/ww/en/ps/3RV2021-1FA10/char

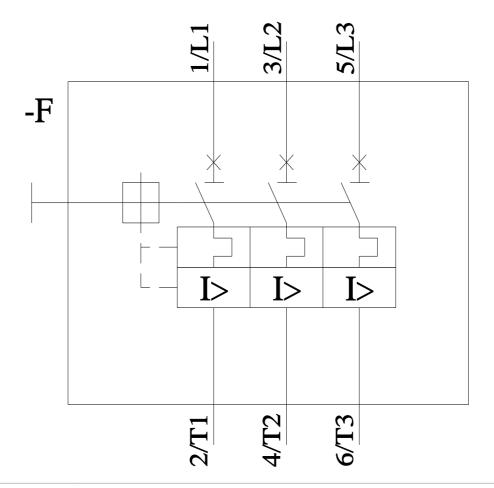
Further characteristics (e.g. electrical endurance, switching frequency)

http://www.automation.siemens.com/bilddb/index.aspx?view=Search&mlfb=3RV2021-1FA10&objecttype=14&gridview=view1









last modified: 11/21/2022 🖸

Mouser Electronics

Authorized Distributor

Click to View Pricing, Inventory, Delivery & Lifecycle Information:

Siemens:

3RV20211FA10