SIEMENS

Data sheet 3RV2011-1HA15





Circuit breaker size S00 for motor protection, CLASS 10 A-release 5.5...8 A N-release 104 A screw terminal Standard switching capacity with transverse auxiliary switches 1 NO+1 NC



product brand name	SIRIUS
product designation	Circuit breaker
design of the product	For motor protection
product type designation	3RV2
General technical data	
size of the circuit-breaker	S00
size of contactor can be combined company-specific	S00, S0
product extension auxiliary switch	Yes
power loss [W] for rated value of the current	
 at AC in hot operating state 	9.25 W
 at AC in hot operating state per pole 	3.1 W
insulation voltage with degree of pollution 3 at AC rated value	690 V
surge voltage resistance rated value	6 kV
shock resistance according to IEC 60068-2-27	25g / 11 ms
mechanical service life (operating cycles)	
 of the main contacts typical 	100 000
of auxiliary contacts typical	100 000
electrical endurance (operating cycles) typical	100 000
reference code according to IEC 81346-2	Q
Substance Prohibitance (Date)	10/01/2009
SVHC substance name	Lead - 7439-92-1
Ambient conditions	
installation altitude at height above sea level maximum	2 000 m
ambient temperature	
 during operation 	-20 +60 °C
during storage	-50 +80 °C
during transport	-50 +80 °C
relative humidity during operation	10 95 %
Main circuit	
	3
number of poles for main current circuit	3
number of poles for main current circuit adjustable current response value current of the current- dependent overload release	5.5 8 A
adjustable current response value current of the current-	
adjustable current response value current of the current- dependent overload release	
adjustable current response value current of the current- dependent overload release operating voltage	5.5 8 A
adjustable current response value current of the current- dependent overload release operating voltage • rated value	5.5 8 A 20 690 V

operational current rated value	8 A
operational current	
at AC-3 at 400 V rated value	8 A
at AC-3e at 400 V rated value	8 A
operating power	
• at AC-3	
— at 230 V rated value	1.5 kW
— at 400 V rated value	3 kW
— at 500 V rated value	4 kW
— at 690 V rated value	5.5 kW
• at AC-3e	3.5 KVV
	4 E IAM
— at 230 V rated value	1.5 kW
— at 400 V rated value	3 kW
— at 500 V rated value	4 kW
— at 690 V rated value	5.5 kW
operating frequency	
• at AC-3 maximum	15 1/h
at AC-3e maximum	15 1/h
Auxiliary circuit	
design of the auxiliary switch	transverse
number of NC contacts for auxiliary contacts	1
number of NO contacts for auxiliary contacts	1
number of CO contacts for auxiliary contacts	0
operational current of auxiliary contacts at AC-15	
● at 24 V	2 A
• at 120 V	0.5 A
● at 125 V	0.5 A
• at 230 V	0.5 A
operational current of auxiliary contacts at DC-13	
● at 24 V	1 A
• at 60 V	0.15 A
Protective and monitoring functions	
product function	
ground fault detection	No
• ground fault detection	110
phase failure detection	Yes
-	
phase failure detection	Yes
phase failure detection trip class	Yes CLASS 10
phase failure detection trip class design of the overload release	Yes CLASS 10
phase failure detection trip class design of the overload release maximum short-circuit current breaking capacity (Icu)	Yes CLASS 10 thermal
phase failure detection trip class design of the overload release maximum short-circuit current breaking capacity (Icu) at AC at 240 V rated value	Yes CLASS 10 thermal
phase failure detection trip class design of the overload release maximum short-circuit current breaking capacity (Icu) at AC at 240 V rated value at AC at 400 V rated value	Yes CLASS 10 thermal 100 kA 100 kA
phase failure detection trip class design of the overload release maximum short-circuit current breaking capacity (Icu) at AC at 240 V rated value at AC at 400 V rated value at AC at 500 V rated value	Yes CLASS 10 thermal 100 kA 100 kA 42 kA
phase failure detection trip class design of the overload release maximum short-circuit current breaking capacity (Icu) at AC at 240 V rated value at AC at 400 V rated value at AC at 500 V rated value at AC at 690 V rated value	Yes CLASS 10 thermal 100 kA 100 kA 42 kA
phase failure detection trip class design of the overload release maximum short-circuit current breaking capacity (Icu) at AC at 240 V rated value at AC at 400 V rated value at AC at 500 V rated value at AC at 690 V rated value operating short-circuit current breaking capacity (Ics) at AC	Yes CLASS 10 thermal 100 kA 100 kA 42 kA 6 kA
phase failure detection trip class design of the overload release maximum short-circuit current breaking capacity (Icu) at AC at 240 V rated value at AC at 400 V rated value at AC at 500 V rated value at AC at 690 V rated value operating short-circuit current breaking capacity (Ics) at AC at 240 V rated value	Yes CLASS 10 thermal 100 kA 100 kA 42 kA 6 kA
phase failure detection trip class design of the overload release maximum short-circuit current breaking capacity (Icu) at AC at 240 V rated value at AC at 500 V rated value at AC at 500 V rated value at AC at 690 V rated value operating short-circuit current breaking capacity (Ics) at AC at 240 V rated value at 400 V rated value	Yes CLASS 10 thermal 100 kA 100 kA 42 kA 6 kA
phase failure detection trip class design of the overload release maximum short-circuit current breaking capacity (Icu) at AC at 240 V rated value at AC at 500 V rated value at AC at 500 V rated value at AC at 690 V rated value operating short-circuit current breaking capacity (Ics) at AC at 240 V rated value at 400 V rated value at 500 V rated value at 500 V rated value at 690 V rated value	Yes CLASS 10 thermal 100 kA 100 kA 42 kA 6 kA 100 kA 100 kA 42 kA
phase failure detection trip class design of the overload release maximum short-circuit current breaking capacity (Icu) at AC at 240 V rated value at AC at 500 V rated value at AC at 500 V rated value at AC at 690 V rated value operating short-circuit current breaking capacity (Ics) at AC at 240 V rated value at 400 V rated value at 500 V rated value at 500 V rated value response value current of instantaneous short-circuit trip unit	Yes CLASS 10 thermal 100 kA 100 kA 42 kA 6 kA 100 kA 100 kA 42 kA
phase failure detection trip class design of the overload release maximum short-circuit current breaking capacity (Icu) at AC at 240 V rated value at AC at 500 V rated value at AC at 500 V rated value at AC at 690 V rated value operating short-circuit current breaking capacity (Ics) at AC at 240 V rated value at 400 V rated value at 500 V rated value at 690 V rated value at 690 V rated value response value current of instantaneous short-circuit trip unit UL/CSA ratings	Yes CLASS 10 thermal 100 kA 100 kA 42 kA 6 kA 100 kA 100 kA 42 kA
phase failure detection trip class design of the overload release maximum short-circuit current breaking capacity (Icu) at AC at 240 V rated value at AC at 500 V rated value at AC at 500 V rated value at AC at 690 V rated value operating short-circuit current breaking capacity (Ics) at AC at 240 V rated value at 400 V rated value at 500 V rated value at 500 V rated value response value current of instantaneous short-circuit trip unit UL/CSA ratings full-load current (FLA) for 3-phase AC motor	Yes CLASS 10 thermal 100 kA 100 kA 42 kA 6 kA 100 kA 100 kA 100 kA 100 kA 100 kA
phase failure detection trip class design of the overload release maximum short-circuit current breaking capacity (Icu) at AC at 240 V rated value at AC at 500 V rated value at AC at 500 V rated value at AC at 690 V rated value operating short-circuit current breaking capacity (Ics) at AC at 240 V rated value at 400 V rated value at 500 V rated value at 500 V rated value at 690 V rated value response value current of instantaneous short-circuit trip unit UL/CSA ratings full-load current (FLA) for 3-phase AC motor at 480 V rated value	Yes CLASS 10 thermal 100 kA 100 kA 42 kA 6 kA 100 kA 100 kA 100 kA 100 kA 100 kA 100 kA
phase failure detection trip class design of the overload release maximum short-circuit current breaking capacity (Icu) at AC at 240 V rated value at AC at 500 V rated value at AC at 690 V rated value operating short-circuit current breaking capacity (Ics) at AC at 240 V rated value at 400 V rated value at 500 V rated value at 500 V rated value at 690 V rated value tat 690 V rated value at 690 V rated value response value current of instantaneous short-circuit trip unit UL/CSA ratings full-load current (FLA) for 3-phase AC motor at 480 V rated value at 600 V rated value at 600 V rated value	Yes CLASS 10 thermal 100 kA 100 kA 42 kA 6 kA 100 kA 100 kA 100 kA 100 kA 100 kA
phase failure detection trip class design of the overload release maximum short-circuit current breaking capacity (Icu) at AC at 240 V rated value at AC at 500 V rated value at AC at 500 V rated value at AC at 690 V rated value operating short-circuit current breaking capacity (Ics) at AC at 240 V rated value at 400 V rated value at 690 V rated value response value current of instantaneous short-circuit trip unit UL/CSA ratings full-load current (FLA) for 3-phase AC motor at 480 V rated value at 600 V rated value yielded mechanical performance [hp]	Yes CLASS 10 thermal 100 kA 100 kA 42 kA 6 kA 100 kA 100 kA 100 kA 100 kA 100 kA 100 kA
phase failure detection trip class design of the overload release maximum short-circuit current breaking capacity (Icu) at AC at 240 V rated value at AC at 500 V rated value at AC at 690 V rated value operating short-circuit current breaking capacity (Ics) at AC at 240 V rated value operating short-circuit current breaking capacity (Ics) at AC at 240 V rated value at 500 V rated value at 690 V rated value response value current of instantaneous short-circuit trip unit UL/CSA ratings full-load current (FLA) for 3-phase AC motor at 480 V rated value at 600 V rated value for single-phase AC motor	Yes CLASS 10 thermal 100 kA 100 kA 42 kA 6 kA 100 kA 100 kA 100 kA 100 kA 42 kA 4 kA 4 kA 104 A
phase failure detection trip class design of the overload release maximum short-circuit current breaking capacity (Icu) at AC at 240 V rated value at AC at 500 V rated value at AC at 500 V rated value at AC at 690 V rated value operating short-circuit current breaking capacity (Ics) at AC at 240 V rated value at 400 V rated value at 500 V rated value at 690 V rated value at 690 V rated value at 690 V rated value response value current of instantaneous short-circuit trip unit UL/CSA ratings full-load current (FLA) for 3-phase AC motor at 480 V rated value at 600 V rated value for single-phase AC motor at 110/120 V rated value for single-phase AC motor at 110/120 V rated value	Yes CLASS 10 thermal 100 kA 100 kA 42 kA 6 kA 100 kA 100 kA 42 kA 42 kA 4 kA 104 A
phase failure detection trip class design of the overload release maximum short-circuit current breaking capacity (Icu) at AC at 240 V rated value at AC at 500 V rated value at AC at 690 V rated value operating short-circuit current breaking capacity (Ics) at AC at 240 V rated value operating short-circuit current breaking capacity (Ics) at AC at 240 V rated value at 500 V rated value at 690 V rated value response value current of instantaneous short-circuit trip unit UL/CSA ratings full-load current (FLA) for 3-phase AC motor at 480 V rated value oat 600 V rated value for single-phase AC motor at 110/120 V rated value at 230 V rated value at 230 V rated value	Yes CLASS 10 thermal 100 kA 100 kA 42 kA 6 kA 100 kA 100 kA 100 kA 100 kA 42 kA 4 kA 4 kA 104 A
phase failure detection trip class design of the overload release maximum short-circuit current breaking capacity (Icu) at AC at 240 V rated value at AC at 500 V rated value at AC at 690 V rated value operating short-circuit current breaking capacity (Ics) at AC at 240 V rated value at 400 V rated value at 500 V rated value at 690 V rated value at 690 V rated value response value current of instantaneous short-circuit trip unit UL/CSA ratings full-load current (FLA) for 3-phase AC motor at 480 V rated value for 3-phase AC motor at 110/120 V rated value for 3-phase AC motor at 230 V rated value for 3-phase AC motor	Yes CLASS 10 thermal 100 kA 100 kA 42 kA 6 kA 100 kA 42 kA 44 kA 404 A 104 A 0.33 hp 1 hp
phase failure detection trip class design of the overload release maximum short-circuit current breaking capacity (Icu) at AC at 240 V rated value at AC at 500 V rated value at AC at 690 V rated value operating short-circuit current breaking capacity (Ics) at AC at 240 V rated value at 400 V rated value at 500 V rated value at 690 V rated value at 690 V rated value response value current of instantaneous short-circuit trip unit UL/CSA ratings full-load current (FLA) for 3-phase AC motor at 480 V rated value for 3-phase AC motor at 110/120 V rated value for 3-phase AC motor at 230 V rated value for 3-phase AC motor at 200/208 V rated value for 3-phase AC motor at 200/208 V rated value	Yes CLASS 10 thermal 100 kA 100 kA 42 kA 6 kA 100 kA 42 kA 44 kA 104 A 8 A 8 A 0.33 hp 1 hp 2 hp
phase failure detection trip class design of the overload release maximum short-circuit current breaking capacity (Icu) at AC at 240 V rated value at AC at 500 V rated value at AC at 690 V rated value operating short-circuit current breaking capacity (Ics) at AC at 240 V rated value at 400 V rated value at 500 V rated value at 500 V rated value at 690 V rated value response value current of instantaneous short-circuit trip unit UL/CSA ratings full-load current (FLA) for 3-phase AC motor at 480 V rated value for 3-phase AC motor at 110/120 V rated value for 3-phase AC motor at 230 V rated value for 3-phase AC motor	Yes CLASS 10 thermal 100 kA 100 kA 42 kA 6 kA 100 kA 42 kA 44 kA 404 A 104 A 0.33 hp 1 hp

— at 575/600 V rated value	5 hp
contact rating of auxiliary contacts according to UL	C300 / R300
Short-circuit protection	
product function short circuit protection	Yes
design of the short-circuit trip	magnetic
design of the fuse link	magnetto
for short-circuit protection of the auxiliary switch required	Fuse gL/gG: 10 A, miniature circuit breaker C 6 A (short-circuit current lk < 400 A)
design of the fuse link for IT network for short-circuit protection of the main circuit	
• at 400 V	gL/gG 50 A
● at 500 V	gL/gG 40 A
• at 690 V	gL/gG 35 A
Installation/ mounting/ dimensions	
mounting position	any
fastening method	screw and snap-on mounting onto 35 mm DIN rail according to DIN EN 60715
height	97 mm
width	45 mm
depth	97 mm
required spacing	
 with side-by-side mounting at the side 	0 mm
• for grounded parts at 400 V	
— downwards	30 mm
— upwards	30 mm
— at the side	9 mm
• for live parts at 400 V	
— downwards	30 mm
— upwards	30 mm
— at the side	9 mm
• for grounded parts at 500 V	
— downwards	30 mm
— upwards	30 mm
— at the side	9 mm
• for live parts at 500 V	
— downwards	30 mm
— upwards	30 mm
— at the side	9 mm
for grounded parts at 690 V	
— downwards	50 mm
— upwards	50 mm
— backwards	0 mm
— at the side	30 mm
— forwards	0 mm
• for live parts at 690 V	
— downwards	50 mm
— upwards	50 mm
— upwarus — backwards	0 mm
— at the side	30 mm
— forwards	0 mm
Connections/ Terminals	V 11111
type of electrical connection	
for main current circuit	screw-type terminals
for auxiliary and control circuit arrangement of electrical connectors for main current circuit	screw-type terminals Top and bottom
type of connectable conductor cross-sections	
• for main contacts	
— solid or stranded	2x (0,75 2,5 mm²), 2x 4 mm²
Solid of Stranded finely stranded with core end processing	2x (0.75 2,5 mm²), 2x 4 mm² 2x (0.5 1.5 mm²), 2x (0.75 2.5 mm²)
for AWG cables for main contacts	2x (0.5 1.5 min), 2x (0.75 2.5 min) 2x (18 14), 2x 12
	2A (10 17), 2A 12
type of connectable conductor cross-sections	

for auxiliary contacts	
— solid or stranded	2x (0.5 1.5 mm²), 2x (0.75 2.5 mm²)
— finely stranded with core end processing	2x (0.5 1.5 mm²), 2x (0.75 2.5 mm²)
for AWG cables for auxiliary contacts	2x (20 16), 2x (18 14)
tightening torque	
 for main contacts with screw-type terminals 	0.8 1.2 N·m
for auxiliary contacts with screw-type terminals	0.8 1.2 N·m
design of screwdriver shaft	Diameter 5 to 6 mm
size of the screwdriver tip	Pozidriv size 2
design of the thread of the connection screw	
for main contacts	M3
 of the auxiliary and control contacts 	M3
Safety related data	
product function suitable for safety function	Yes
suitability for use	
 safety-related switching on 	No
 safety-related switching OFF 	Yes
service life maximum	10 a
test wear-related service life necessary	Yes
proportion of dangerous failures	
 with low demand rate according to SN 31920 	40 %
 with high demand rate according to SN 31920 	50 %
B10 value with high demand rate according to SN 31920	5 000
failure rate [FIT] with low demand rate according to SN 31920	50 FIT
ISO 13849	
device type according to ISO 13849-1	3
overdimensioning according to ISO 13849-2 necessary	Yes
IEC 61508	
safety device type according to IEC 61508-2	Type A
T1 value	
 for proof test interval or service life according to IEC 61508 	10 a
Electrical Safety	
protection class IP on the front according to IEC 60529	IP20
touch protection on the front according to IEC 60529	finger-safe, for vertical contact from the front
Display	
display version for switching status	Handle
Approvals Certificates	
General Product Approval	

General Product Approval







Confirmation



<u>KC</u>

General Product Approval

For use in hazardous locations

Test Certificates

Marine / Shipping







Type Test Certificates/Test Report

Special Test Certificate



Marine / Shipping











Miscellaneous

other Railway **Environment**

Confirmation



Special Test Certific-<u>ate</u>

Confirmation







Environment

Environmental Confirmations

Further information

Information on the packaging

https://support.industry.siemens.com/cs/ww/en/view/109813875

Information- and Downloadcenter (Catalogs, Brochures,...)

https://www.siemens.com/ic10

Industry Mall (Online ordering system)

https://mall.industry.siemens.com/mall/en/en/Catalog/product?mlfb=3RV2011-1HA15

Cax online generator

http://support.automation.siemens.com/WW/CAXorder/default.aspx?lang=en&mlfb=3RV2011-1HA15

Service&Support (Manuals, Certificates, Characteristics, FAQs,...)

https://support.industry.siemens.com/cs/ww/en/ps/3RV2011-1HA15

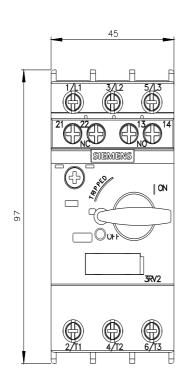
Image database (product images, 2D dimension drawings, 3D models, device circuit diagrams, EPLAN macros, ...)

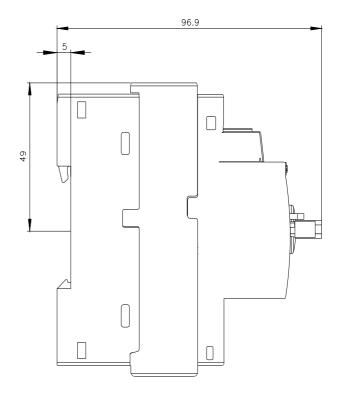
http://www.automation.siemens.com/bilddb/cax_de.aspx?mlfb=3RV2011-1HA15&lang=en

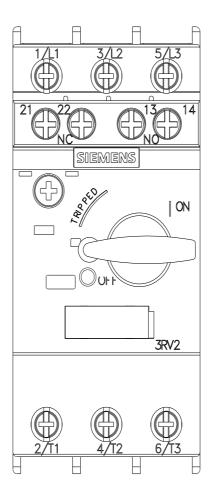
Characteristic: Tripping characteristics, I2t, Let-through current

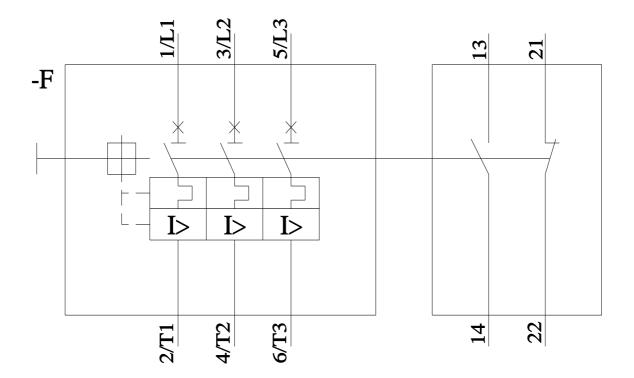
https://support.industry.siemens.com/cs/ww/en/ps/3RV2011-1HA15/char

Further characteristics (e.g. electrical endurance, switching frequency)
http://www.automation.siemens.com/bilddb/index.aspx?view=Search&mlfb=3RV2011-1HA15&objecttype=14&gridview=view1









last modified: 4/12/2024 🖸

Mouser Electronics

Authorized Distributor

Click to View Pricing, Inventory, Delivery & Lifecycle Information:

Siemens:

3RV20111HA15