SIEMENS

Data sheet 3RU2146-4LB0



Overload relay 70...90 A Thermal For motor protection Size S3, Class 10 Contactor mounting Main circuit: Screw Auxiliary circuit: Screw Manual-Automatic-Reset

product brand name	SIRIUS
product designation	thermal overload relay
product type designation	3RU2
General technical data	
size of overload relay	S3
size of contactor can be combined company-specific	S3
power loss [W] for rated value of the current at AC in hot operating state	21 W
• per pole	7 W
insulation voltage with degree of pollution 3 at AC rated value	1 000 V
surge voltage resistance rated value	8 kV
maximum permissible voltage for protective separation in networks with grounded star point	
 between auxiliary and auxiliary circuit 	440 V
 between auxiliary and auxiliary circuit 	440 V
 between main and auxiliary circuit 	440 V
between main and auxiliary circuit	440 V
shock resistance according to IEC 60068-2-27	8g / 11 ms
type of protection according to ATEX directive 2014/34/EU	Ex II (2) GD
certificate of suitability according to ATEX directive 2014/34/EU	DMT 98 ATEX G 001
reference code according to IEC 81346-2	F
Substance Prohibitance (Date)	03/01/2017
Ambient conditions	
installation altitude at height above sea level maximum	2 000 m
ambient temperature	
 during operation 	-40 +70 °C
during storage	-55 +80 °C
during transport	-55 +80 °C
temperature compensation	-40 +60 °C
relative humidity during operation	10 95 %
Main circuit	
number of poles for main current circuit	3
adjustable current response value current of the current- dependent overload release	70 90 A
operating voltage	
• rated value	690 V
at AC-3e rated value maximum	1 000 V
operating frequency rated value	50 60 Hz
operational current rated value	90 A
operational current at AC-3e at 400 V rated value	90 A
operating power	

a at AC 2			
• at AC-3	AE IJAN		
— at 400 V rated value	45 kW		
— at 500 V rated value	55 kW		
— at 690 V rated value	75 kW		
• at AC-3e			
— at 400 V rated value	45 kW		
— at 500 V rated value	55 kW		
— at 690 V rated value	75 kW		
Auxiliary circuit			
design of the auxiliary switch	integrated		
number of NC contacts for auxiliary contacts	1		
• note	for contactor disconnection		
number of NO contacts for auxiliary contacts	1		
• note	for message "Tripped"		
number of CO contacts for auxiliary contacts	0		
operational current of auxiliary contacts at AC-15			
• at 24 V	3 A		
• at 110 V	3 A		
• at 120 V	3 A		
• at 125 V	3 A		
• at 230 V	2 A		
• at 400 V	1 A		
• at 690 V	0.75 A		
operational current of auxiliary contacts at DC-13			
• at 24 V	2 A		
• at 60 V	0.3 A		
• at 110 V	0.22 A		
• at 125 V	0.22 A		
• at 220 V	0.11 A		
design of the miniature circuit breaker for short-circuit protection of the auxiliary switch required	6A (SCC less than equal to 0.5 kA; U less than equal to 260V)		
contact rating of auxiliary contacts according to UL	B600 / R300		
contact rating of auxiliary contacts according to UL Protective and monitoring functions	B600 / R300		
	B600 / R300 CLASS 10		
Protective and monitoring functions trip class design of the overload release			
Protective and monitoring functions trip class	CLASS 10		
Protective and monitoring functions trip class design of the overload release	CLASS 10		
Protective and monitoring functions trip class design of the overload release UL/CSA ratings	CLASS 10		
Protective and monitoring functions trip class design of the overload release UL/CSA ratings full-load current (FLA) for 3-phase AC motor	CLASS 10 thermal		
Protective and monitoring functions trip class design of the overload release UL/CSA ratings full-load current (FLA) for 3-phase AC motor • at 480 V rated value	CLASS 10 thermal		
Protective and monitoring functions trip class design of the overload release UL/CSA ratings full-load current (FLA) for 3-phase AC motor • at 480 V rated value • at 600 V rated value	CLASS 10 thermal		
Protective and monitoring functions trip class design of the overload release UL/CSA ratings full-load current (FLA) for 3-phase AC motor • at 480 V rated value • at 600 V rated value Short-circuit protection	CLASS 10 thermal		
Protective and monitoring functions trip class design of the overload release UL/CSA ratings full-load current (FLA) for 3-phase AC motor • at 480 V rated value • at 600 V rated value Short-circuit protection design of the fuse link	CLASS 10 thermal		
Protective and monitoring functions trip class design of the overload release UL/CSA ratings full-load current (FLA) for 3-phase AC motor • at 480 V rated value • at 600 V rated value Short-circuit protection design of the fuse link • for short-circuit protection of the main circuit	CLASS 10 thermal 77 A 77 A		
Protective and monitoring functions trip class design of the overload release UL/CSA ratings full-load current (FLA) for 3-phase AC motor • at 480 V rated value • at 600 V rated value Short-circuit protection design of the fuse link • for short-circuit protection of the main circuit — with type of coordination 1 required	CLASS 10 thermal 77 A 77 A gG: 250 A		
Protective and monitoring functions trip class design of the overload release UL/CSA ratings full-load current (FLA) for 3-phase AC motor • at 480 V rated value • at 600 V rated value Short-circuit protection design of the fuse link • for short-circuit protection of the main circuit — with type of coordination 1 required — with type of assignment 2 required	CLASS 10 thermal 77 A 77 A gG: 250 A gG: 160 A		
Protective and monitoring functions trip class design of the overload release UL/CSA ratings full-load current (FLA) for 3-phase AC motor • at 480 V rated value • at 600 V rated value Short-circuit protection design of the fuse link • for short-circuit protection of the main circuit — with type of coordination 1 required — with type of assignment 2 required • for short-circuit protection of the auxiliary switch required	CLASS 10 thermal 77 A 77 A gG: 250 A gG: 160 A		
Protective and monitoring functions trip class design of the overload release UL/CSA ratings full-load current (FLA) for 3-phase AC motor • at 480 V rated value • at 600 V rated value Short-circuit protection design of the fuse link • for short-circuit protection of the main circuit — with type of coordination 1 required — with type of assignment 2 required • for short-circuit protection of the auxiliary switch required Installation/ mounting/ dimensions	CLASS 10 thermal 77 A 77 A 77 A gG: 250 A gG: 160 A fuse gG: 6 A, quick: 10 A		
Protective and monitoring functions trip class design of the overload release UL/CSA ratings full-load current (FLA) for 3-phase AC motor • at 480 V rated value • at 600 V rated value Short-circuit protection design of the fuse link • for short-circuit protection of the main circuit — with type of coordination 1 required — with type of assignment 2 required • for short-circuit protection of the auxiliary switch required Installation/ mounting/ dimensions mounting position	CLASS 10 thermal 77 A 77 A 77 A gG: 250 A gG: 160 A fuse gG: 6 A, quick: 10 A		
Protective and monitoring functions trip class design of the overload release UL/CSA ratings full-load current (FLA) for 3-phase AC motor • at 480 V rated value • at 600 V rated value Short-circuit protection design of the fuse link • for short-circuit protection of the main circuit — with type of coordination 1 required — with type of assignment 2 required • for short-circuit protection of the auxiliary switch required Installation/ mounting/ dimensions mounting position fastening method	CLASS 10 thermal 77 A 77 A 77 A gG: 250 A gG: 160 A fuse gG: 6 A, quick: 10 A any Contactor mounting		
Protective and monitoring functions trip class design of the overload release UL/CSA ratings full-load current (FLA) for 3-phase AC motor • at 480 V rated value • at 600 V rated value Short-circuit protection design of the fuse link • for short-circuit protection of the main circuit — with type of coordination 1 required — with type of assignment 2 required • for short-circuit protection of the auxiliary switch required Installation/ mounting/ dimensions mounting position fastening method height	CLASS 10 thermal 77 A 77 A 77 A gG: 250 A gG: 160 A fuse gG: 6 A, quick: 10 A any Contactor mounting 105 mm		
Protective and monitoring functions trip class design of the overload release UL/CSA ratings full-load current (FLA) for 3-phase AC motor • at 480 V rated value • at 600 V rated value Short-circuit protection design of the fuse link • for short-circuit protection of the main circuit — with type of coordination 1 required — with type of assignment 2 required • for short-circuit protection of the auxiliary switch required Installation/ mounting/ dimensions mounting position fastening method height width	CLASS 10 thermal 77 A 77 A 77 A gG: 250 A gG: 160 A fuse gG: 6 A, quick: 10 A any Contactor mounting 105 mm 70 mm		
trip class design of the overload release UL/CSA ratings full-load current (FLA) for 3-phase AC motor • at 480 V rated value • at 600 V rated value Short-circuit protection design of the fuse link • for short-circuit protection of the main circuit — with type of coordination 1 required — with type of assignment 2 required • for short-circuit protection of the auxiliary switch required Installation/ mounting/ dimensions mounting position fastening method height width depth	CLASS 10 thermal 77 A 77 A 77 A gG: 250 A gG: 160 A fuse gG: 6 A, quick: 10 A any Contactor mounting 105 mm 70 mm		
Protective and monitoring functions trip class design of the overload release UL/CSA ratings full-load current (FLA) for 3-phase AC motor • at 480 V rated value • at 600 V rated value Short-circuit protection design of the fuse link • for short-circuit protection of the main circuit — with type of coordination 1 required — with type of assignment 2 required • for short-circuit protection of the auxiliary switch required Installation/ mounting/ dimensions mounting position fastening method height width depth Connections/ Terminals product component removable terminal for auxiliary and	CLASS 10 thermal 77 A 77 A 77 A gG: 250 A gG: 160 A fuse gG: 6 A, quick: 10 A any Contactor mounting 105 mm 70 mm 125 mm		
Protective and monitoring functions trip class design of the overload release UL/CSA ratings full-load current (FLA) for 3-phase AC motor • at 480 V rated value • at 600 V rated value Short-circuit protection design of the fuse link • for short-circuit protection of the main circuit — with type of coordination 1 required — with type of assignment 2 required • for short-circuit protection of the auxiliary switch required Installation/ mounting/ dimensions mounting position fastening method height width depth Connections/ Terminals product component removable terminal for auxiliary and control circuit	CLASS 10 thermal 77 A 77 A 77 A gG: 250 A gG: 160 A fuse gG: 6 A, quick: 10 A any Contactor mounting 105 mm 70 mm 125 mm		
Protective and monitoring functions trip class design of the overload release UL/CSA ratings full-load current (FLA) for 3-phase AC motor • at 480 V rated value • at 600 V rated value Short-circuit protection design of the fuse link • for short-circuit protection of the main circuit — with type of coordination 1 required — with type of assignment 2 required • for short-circuit protection of the auxiliary switch required Installation/ mounting/ dimensions mounting position fastening method height width depth Connections/ Terminals product component removable terminal for auxiliary and control circuit type of electrical connection • for main current circuit	CLASS 10 thermal 77 A 77 A 77 A 77 A gG: 250 A gG: 160 A fuse gG: 6 A, quick: 10 A any Contactor mounting 105 mm 70 mm 125 mm No screw-type terminals		
Protective and monitoring functions trip class design of the overload release UL/CSA ratings full-load current (FLA) for 3-phase AC motor • at 480 V rated value • at 600 V rated value Short-circuit protection design of the fuse link • for short-circuit protection of the main circuit — with type of coordination 1 required — with type of assignment 2 required • for short-circuit protection of the auxiliary switch required Installation/ mounting/ dimensions mounting position fastening method height width depth Connections/ Terminals product component removable terminal for auxiliary and control circuit type of electrical connection	CLASS 10 thermal 77 A 77 A 77 A gG: 250 A gG: 160 A fuse gG: 6 A, quick: 10 A any Contactor mounting 105 mm 70 mm 125 mm		
trip class design of the overload release UL/CSA ratings full-load current (FLA) for 3-phase AC motor • at 480 V rated value • at 600 V rated value Short-circuit protection design of the fuse link • for short-circuit protection of the main circuit — with type of coordination 1 required — with type of assignment 2 required • for short-circuit protection of the auxiliary switch required Installation/ mounting/ dimensions mounting position fastening method height width depth Connections/ Terminals product component removable terminal for auxiliary and control circuit type of electrical connection • for main current circuit • for auxiliary and control circuit arrangement of electrical connectors for main current circuit	CLASS 10 thermal 77 A 77 A 77 A 77 A gG: 250 A gG: 160 A fuse gG: 6 A, quick: 10 A any Contactor mounting 105 mm 70 mm 125 mm No screw-type terminals screw-type terminals		
Protective and monitoring functions trip class design of the overload release UL/CSA ratings full-load current (FLA) for 3-phase AC motor • at 480 V rated value • at 600 V rated value Short-circuit protection design of the fuse link • for short-circuit protection of the main circuit — with type of coordination 1 required — with type of assignment 2 required • for short-circuit protection of the auxiliary switch required Installation/ mounting/ dimensions mounting position fastening method height width depth Connections/ Terminals product component removable terminal for auxiliary and control circuit type of electrical connection • for main current circuit • for auxiliary and control circuit arrangement of electrical connectors for main current	CLASS 10 thermal 77 A 77 A 77 A 77 A gG: 250 A gG: 160 A fuse gG: 6 A, quick: 10 A any Contactor mounting 105 mm 70 mm 125 mm No screw-type terminals screw-type terminals		

— solid	2x (2.5 16 mm²)		
— stranded	2x (6 16 mm²), 2x (10 50 mm²), 1x (10 70 mm²)		
— solid or stranded	2x (2,5 50 mm²), 1x (10 70 mm²)		
 finely stranded with core end processing 	2x (2.5 35 mm²), 1x (2.5 50 mm²)		
 for AWG cables for main contacts 	2x (10 1/0), 1x (10 2/0)		
type of connectable conductor cross-sections			
 for auxiliary contacts 			
— solid or stranded	2x (0.5 1.5 mm²), 2x (0.75 2.5 mm²)		
 finely stranded with core end processing 	2x (0.5 1.5 mm²), 2x (0.75 2.5 mm²)		
 for AWG cables for auxiliary contacts 	2x (20 16), 2x (18 14)		
tightening torque			
for main contacts for ring cable lug	4.5 6 N·m		
outer diameter of the usable ring cable lug maximum	19 mm		
tightening torque			
 for main contacts with screw-type terminals 	4.5 6 N·m		
 for auxiliary contacts with screw-type terminals 	0.8 1.2 N·m		
design of screwdriver shaft	Hexagonal socket		
size of the screwdriver tip	4 mm hexagon socket		
design of the thread of the connection screw			
• for main contacts	M8		
 of the auxiliary and control contacts 	M3		
Safety related data			
T1 value for proof test interval or service life according to IEC 61508	20 a		
protection class IP on the front according to IEC 60529	IP20		
touch protection on the front according to IEC 60529	finger-safe, for vertical contact from the front		
Display			
display version for switching status	Slide switch		
Certificates/ approvals			
General Product Approval		For use in hazardous locations	

Confirmation











Declaration of Conformity

Test Certificates

Marine / Shipping





Type Test Certificates/Test Report

Special Test Certificate





Marine / Shipping











Confirmation

other

Railway

Special Test Certificate

urther information

Siemens has decided to exit the Russian market (see here). https://press.siemens.com/global/en/pressrelease/siemens-wind-down-russian-business Siemens is working on the renewal of the current EAC certificates. Please contact your local Siemens office on the status of validity of the EAC certification if you intend to import or offer to supply these products to an EAC relevant market (other than the sanctioned EAEU member states Russia or Belarus).

Information on the packaging

https://support.industry.siemens.com/cs/ww/en/view/109813875

Information- and Downloadcenter (Catalogs, Brochures,...)

https://www.siemens.com/ic10

Industry Mall (Online ordering system)

https://mall.industry.siemens.com/mall/en/en/Catalog/product?mlfb=3RU2146-4LB0

Cax online generator

http://support.automation.siemens.com/WW/CAXorder/default.aspx?lang=en&mlfb=3RU2146-4LB0

Service&Support (Manuals, Certificates, Characteristics, FAQs,...)

https://support.industry.siemens.com/cs/ww/en/ps/3RU2146-4LB0

Image database (product images, 2D dimension drawings, 3D models, device circuit diagrams, EPLAN macros, ...)

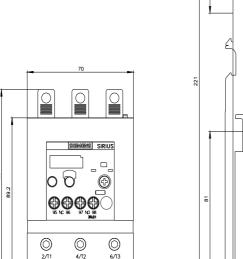
http://www.automation.siemens.com/bilddb/cax_de.aspx?mlfb=3RU2146-4LB0&lang=en

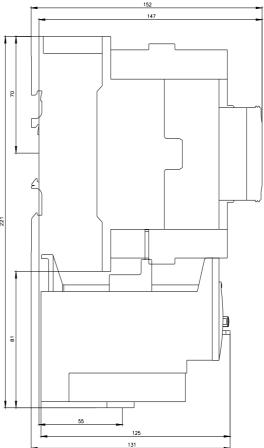
Characteristic: Tripping characteristics, I2t, Let-through current

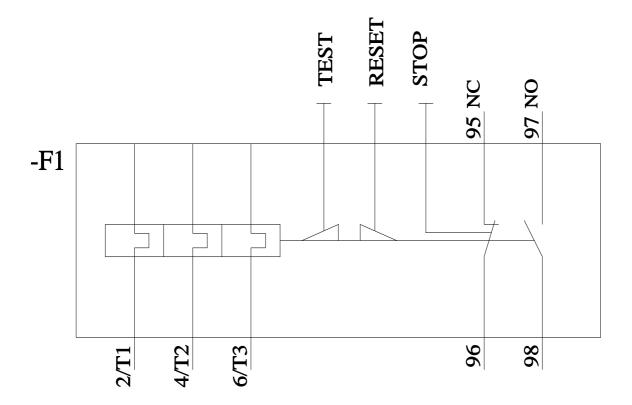
https://support.industry.siemens.com/cs/ww/en/ps/3RU2146-4LB0/char

Further characteristics (e.g. electrical endurance, switching frequency)

http://www.automation.siemens.com/bilddb/index.aspx?view=Search&mlfb=3RU2146-4LB0&objecttype=14&gridview=view1







last modified: 3/8/2022 🖸

Mouser Electronics

Authorized Distributor

Click to View Pricing, Inventory, Delivery & Lifecycle Information:

Siemens:

3RU21464LB0