SIEMENS

Data sheet 3RT2038-3AF04



power contactor, AC-3e/AC-3, 80 A, 37 kW / 400 V, 3-pole, 110 V AC, 50 Hz, auxiliary contacts: 2 NO + 2 NC, main circuit: screw terminal, control and auxiliary circuit: spring-loaded terminal, size: S2, removable auxiliary switch

| product brand name | SIRIUS |
|--|-----------------------------|
| product designation | Power contactor |
| product type designation | 3RT2 |
| General technical data | |
| size of contactor | S2 |
| product extension | |
| function module for communication | No |
| auxiliary switch | No |
| power loss [W] for rated value of the current | |
| at AC in hot operating state | 17.1 W |
| at AC in hot operating state per pole | 5.7 W |
| without load current share typical | 6 W |
| insulation voltage | |
| of main circuit with degree of pollution 3 rated value | 690 V |
| of auxiliary circuit with degree of pollution 3 rated value | 690 V |
| surge voltage resistance | |
| of main circuit rated value | 6 kV |
| of auxiliary circuit rated value | 6 kV |
| maximum permissible voltage for protective separation between coil and main contacts according to EN 60947-1 | 400 V |
| shock resistance at rectangular impulse | |
| • at AC | 9.8g / 5 ms, 6.5g / 10 ms |
| shock resistance with sine pulse | |
| • at AC | 15.3g / 5 ms, 10.1g / 10 ms |
| mechanical service life (operating cycles) | |
| of contactor typical | 10 000 000 |
| of the contactor with added electronically optimized auxiliary switch block typical | 5 000 000 |
| of the contactor with added auxiliary switch block typical | 10 000 000 |
| reference code according to IEC 81346-2 | Q |
| Substance Prohibitance (Date) | 10/01/2014 |
| Ambient conditions | |
| installation altitude at height above sea level maximum | 2 000 m |
| ambient temperature | |
| during operation | -25 +60 °C |
| during storage | -55 +80 °C |
| relative humidity minimum | 10 % |
| relative humidity at 55 °C according to IEC 60068-2-30 maximum | 95 % |
| Main circuit | |
| number of poles for main current circuit | 3 |

| 3 |
|--|
| |
| 690 V |
| 690 V |
| |
| 90 A |
| |
| |
| 90 A |
| 80 A |
| |
| |
| 80 A |
| 80 A |
| 58 A |
| |
| 80 A |
| 80 A |
| 58 A |
| 55 A |
| 79.2 A |
| 66.4 A |
| |
| 70 A |
| 70 A |
| 70 A |
| 58 A |
| |
| 46.7 A |
| 46.7 A |
| 46.7 A |
| 46.7 A |
| 35 mm² |
| |
| |
| 30 A |
| 24 A |
| |
| |
| 55 A |
| 23 A |
| |
| 4.5 A |
| 4.5 A 1 A |
| |
| 1 A |
| 1 A 0.4 A |
| 1 A 0.4 A |
| 1 A 0.4 A 0.25 A |
| 1 A 0.4 A 0.25 A 55 A 45 A |
| 1 A 0.4 A 0.25 A 55 A 45 A |
| 1 A 0.4 A 0.25 A 55 A 45 A 45 A 5 A |
| 1 A 0.4 A 0.25 A 55 A 45 A 45 A 5 A 1 A |
| 1 A 0.4 A 0.25 A 55 A 45 A 45 A 5 A |
| 1 A 0.4 A 0.25 A 55 A 45 A 45 A 5 A 1 A 0.8 A |
| 1 A 0.4 A 0.25 A 55 A 45 A 45 A 5 A 1 A 0.8 A |
| 1 A 0.4 A 0.25 A 55 A 45 A 45 A 5 A 1 A 0.8 A |
| 1 A 0.4 A 0.25 A 55 A 45 A 45 A 1 A 0.8 A |
| 1 A 0.4 A 0.25 A 55 A 45 A 5 A 1 A 0.8 A 55 A 55 A 55 A 55 A |
| 1 A 0.4 A 0.25 A 55 A 45 A 45 A 5 A 1 A 0.8 A |
| |

| | — at 24 V rated value | 35 A |
|--|---|---|
| | | |
| | — at 220 V rated value | |
| with 2 current paths in series at DC-3 at DC-5 | — at 440 V rated value | 0.1 A |
| | — at 600 V rated value | 0.06 A |
| | with 2 current paths in series at DC-3 at DC-5 | |
| | — at 24 V rated value | 55 A |
| = at 220 V rated value | — at 60 V rated value | 45 A |
| | — at 110 V rated value | 25 A |
| | — at 220 V rated value | 5 A |
| - with 3 current paths in series at DC-3 at DC-5 - at 24 V rated value - at 10 V rated value - at 11 V rated value - at 25 A - at 20 V rated value - at 20 V rated value - at 440 V rated value - at 440 V rated value - at 600 V rated value - at 400 V rated value - at 600 V rournet peak value n=20 rated value - at 600 V for current peak value n=30 rated value - at 600 V for current peak value n=30 rated value - at 600 V for current peak value n=30 rated value - at 600 V for current peak value n=30 rated value - at 600 V for current peak value n=30 rated value - at 600 V for current peak value n=30 rated value - at 600 V for current peak value n=30 rated value - at 600 V for current peak value n=30 rated value - at 600 V for current peak value n=30 rated value - at 600 V for current peak value n=30 rated value - at 600 V for current peak valu | — at 440 V rated value | 0.27 A |
| at 24 V rated value | — at 600 V rated value | 0.16 A |
| | with 3 current paths in series at DC-3 at DC-5 | |
| al 110 V rated value at 220 V rated value 25 A at 220 V rated value 0.6 A at 500 V rated value 0.5 A | — at 24 V rated value | 55 A |
| al 110 V rated value at 220 V rated value 25 A at 220 V rated value 0.6 A at 500 V rated value 0.5 A | — at 60 V rated value | 55 A |
| | | |
| | | |
| at AC-2 at 40 V rated value | | |
| Operating power at AC-2 at 400 V rated value 37 kW at AC-3 at AC-2 at 400 V rated value 22 kW | | |
| • at AC-2 at 400 V rated value • at AC-3 — at 230 V rated value — at 400 V rated value — at 500 V rated value — at 690 V rated value — at 400 V rated value — at 500 V rated value — at 500 V rated value — at 500 V rated value — at 600 V rated value • at 600 V rated value • at 600 V rated value • at 600 V rated value • at 600 V rated value • up to 400 V for current peak value n=20 rated value • up to 600 V for current peak value n=20 rated value • up to 500 V for current peak value n=20 rated value • up to 500 V for current peak value n=20 rated value • up to 500 V for current peak value n=30 rated value | | 0.0071 |
| - at 230 V rated value | | 37 P/W |
| at 230 V rated value at 400 V rated value at 690 V rated value value rated value at 690 V rated value value value rated value at 690 V rated value value value value | | OF NVV |
| at 400 V rated value at 690 V rated value at 690 V rated value at 809 V rated value at 400 V rated value at 690 V roted value at 690 V rote current peak value n=20 rated value at 690 V for current peak value n=20 rated value up to 400 V for current peak value n=20 rated value up to 500 V for current peak value n=20 rated value up to 500 V for current peak value n=30 rated value up to 400 V for current peak value n=30 rated value up to 690 V | | 22 144 |
| - at 500 V rated value - at 690 V rated value - 45 kW | | |
| - at 690 V rated value | | |
| | | |
| - at 230 V rated value | | 45 kW |
| - at 400 V rated value - at 500 V rated value - at 690 V rated value operating power for approx. 200000 operating cycles at AC-4 • at 400 V rated value • at 690 V rated value • up to 230 V for current peak value n=20 rated value • up to 600 V for current peak value n=20 rated value • up to 690 V for current peak value n=20 rated value • up to 690 V for current peak value n=20 rated value operating apparent power at AC-6a • up to 690 V for current peak value n=30 rated value operating apparent power at AC-6a • up to 500 V for current peak value n=30 rated value • up to 500 V for current peak value n=30 rated value • up to 500 V for current peak value n=30 rated value • up to 500 V for current peak value n=30 rated value • up to 500 V for current peak value n=30 rated value • up to 500 V for current peak value n=30 rated value • up to 500 V for current peak value n=30 rated value • up to 500 V for current peak value n=30 rated value • up to 500 V for current peak value n=30 rated value • up to 500 V for current peak value n=30 rated value • up to 500 V for current peak value n=30 rated value • up to 500 V for current peak value n=30 rated value • up to 500 V for current peak value n=30 rated value • up to 500 V for current peak value n=30 rated value • up to 500 V for current peak value n=30 rated value • up to 500 V for current peak value n=30 rated value • limited to 1 s switching at zero current maximum • limited to 5 s switching at zero current maximum • limited to 60 s switching at zero current maximum • limited to 60 s switching at zero current maximum • limited to 60 s switching at zero current maximum • limited to 60 s switching at zero current maximum • limited to 60 s switching at zero current maximum • limited to 60 s switching at zero current maximum • limited to 60 s switching at zero current maximum • limited to 60 s switching at zero current maximum • limited | • at AC-3e | |
| - at 590 V rated value - at 690 V rated value - at 690 V rated value operating power for approx. 200000 operating cycles at AC-4 • at 400 V rated value • at 690 V rated value • at 690 V rated value • at 690 V rated value • up to 230 V for current peak value n=20 rated value • up to 400 V for current peak value n=20 rated value • up to 500 V for current peak value n=20 rated value • up to 690 V for current peak value n=20 rated value • up to 500 V for current peak value n=20 rated value • up to 230 V for current peak value n=20 rated value operating apparent power at AC-6a • up to 230 V for current peak value n=30 rated value • up to 500 V for current peak value n=30 rated value • up to 690 V for current peak value n=30 rated value • up to 690 V for current peak value n=30 rated value • up to 690 V for current peak value n=30 rated value • up to 690 V for current peak value n=30 rated value • limited to 1 s switching at zero current maximum • limited to 10 s switching at zero current maximum • limited to 30 s switching at zero current maximum • limited to 30 s switching at zero current maximum • limited to 60 s switching at zero current maximum • limited to 60 s switching at zero current maximum • limited to 60 s switching at zero current maximum • limited to 60 s switching at zero current maximum • limited to 60 s switching at zero current maximum • limited to 60 s switching at zero current maximum • limited to 60 s switching at zero current maximum • limited to 60 s switching at zero current maximum • limited to 60 s switching at zero current maximum • limited to 60 s switching at zero current maximum • limited to 60 s switching at zero current maximum • limited to 60 s switching at zero current maximum • limited to 60 s switching at zero current maximum • limited to 60 s switching at zero current maximum • limited to 60 s switching at zero current maximum • limited to 60 s switching at zero current maximum • limited to 60 s switching at zero current maximum • limited to 60 s switching at zero current maxim | — at 230 V rated value | 22 kW |
| operating power for approx. 200000 operating cycles at AC-4 at 400 V rated value at 690 V rated value to perating apparent power at AC-6a up to 230 V for current peak value n=20 rated value up to 530 V for current peak value n=20 rated value up to 690 V for current peak value n=20 rated value up to 690 V for current peak value n=20 rated value up to 690 V for current peak value n=20 rated value up to 690 V for current peak value n=30 rated value up to 500 V for current peak value n=30 rated value up to 500 V for current peak value n=30 rated value up to 500 V for current peak value n=30 rated value up to 500 V for current peak value n=30 rated value up to 500 V for current peak value n=30 rated value up to 500 V for current peak value n=30 rated value sup to 500 V for current peak value n=30 rated value up to 500 V for surrent peak value n=30 rated value up to 500 V for surrent peak value n=30 rated value short-time withstand current in cold operating state up to 40 °C ilimited to 1 s switching at zero current maximum ilimited to 30 s switching at zero current maximum ilimited to 30 s switching at zero current maximum ilimited to 60 s switching at zero current maximum ilimited to 60 s switching at zero current maximum ilimited to 60 s switching at zero current maximum at AC-3 maximum at AC-3 maximum at AC-3 maximum at AC-3 maximum at AC-4 maximum at AC-4 maximum 500 1/h at AC-4 maximum at AC-4 maximum 500 1/h | — at 400 V rated value | 37 kW |
| operating power for approx. 200000 operating cycles at AC- 4 • at 400 V rated value • at 690 V rated value • up to 230 V for current peak value n=20 rated value • up to 500 V for current peak value n=20 rated value • up to 500 V for current peak value n=20 rated value • up to 690 V for current peak value n=20 rated value • up to 690 V for current peak value n=20 rated value • up to 500 V for current peak value n=30 rated value • up to 230 V for current peak value n=30 rated value • up to 230 V for current peak value n=30 rated value • up to 230 V for current peak value n=30 rated value • up to 500 V for current peak value n=30 rated value • up to 500 V for current peak value n=30 rated value • up to 500 V for current peak value n=30 rated value • up to 500 V for current peak value n=30 rated value • up to 500 V for current peak value n=30 rated value • but 690 V for current peak value n=30 rated value • but 690 V for current peak value n=30 rated value • limited to 1 s switching at zero current maximum • limited to 5 s switching at zero current maximum • limited to 5 s switching at zero current maximum • limited to 30 s switching at zero current maximum • limited to 60 s switching at zero current maximum • limited to 60 s switching at zero current maximum • limited to 60 s switching at zero current maximum • limited to 60 s switching at zero current maximum • limited to 60 s switching at zero current maximum • limited to 60 s switching at zero current maximum • limited to 60 s switching at zero current maximum • limited to 60 s switching at zero current maximum • limited to 60 s switching at zero current maximum • limited to 60 s switching at zero current maximum • limited to 60 s switching at zero current maximum • limited to 60 s switching at zero current maximum • limited to 60 s switching at zero current maximum • limited to 60 s switching at zero current maximum • limited to 60 switching at zero current maximum • limited to 60 s switching at zero current maximum • limited to 60 s switching at zero current | — at 500 V rated value | 37 kW |
| at 400 V rated value at 690 V rated value 21.8 kW operating apparent power at AC-6a up to 230 V for current peak value n=20 rated value up to 400 V for current peak value n=20 rated value up to 500 V for current peak value n=20 rated value up to 690 V for current peak value n=20 rated value up to 690 V for current peak value n=20 rated value operating apparent power at AC-6a up to 230 V for current peak value n=30 rated value up to 500 V for current peak value n=30 rated value up to 500 V for current peak value n=30 rated value up to 500 V for current peak value n=30 rated value up to 500 V for current peak value n=30 rated value up to 500 V for current peak value n=30 rated value sup to 690 V for current peak value n=30 rated value ip to 690 V for current peak value n=30 rated value up to 500 V for current peak value n=30 rated value short-time withstand current in cold operating state up to 40 °C ilimited to 1 s switching at zero current maximum ilimited to 5 s switching at zero current maximum ilimited to 5 s switching at zero current maximum ilimited to 60 s switching at zero current maximum ilimited to 60 s switching at zero current maximum ilimited to 60 s switching at zero current maximum at AC-3 maximum at AC-2 maximum at AC-3 maximum at AC-3 maximum at AC-3 maximum 500 1/h at AC-4 maximum 15.8 kVA 27.8 kVA 27.8 kVA 27.8 kVA 48.4 kVA 49.4 kVA 49.4 kVA 49.4 kVA 49.5 kVA 40.4 kVA | — at 690 V rated value | 45 kW |
| • at 400 V rated value • at 690 V rated value 21.8 kW operating apparent power at AC-6a • up to 230 V for current peak value n=20 rated value • up to 500 V for current peak value n=20 rated value • up to 690 V for current peak value n=20 rated value • up to 690 V for current peak value n=20 rated value • up to 230 V for current peak value n=20 rated value • up to 690 V for current peak value n=30 rated value • up to 400 V for current peak value n=30 rated value • up to 500 V for current peak value n=30 rated value • up to 500 V for current peak value n=30 rated value • up to 500 V for current peak value n=30 rated value • up to 690 V for current peak value n=30 rated value • up to 690 V for current peak value n=30 rated value • up to 690 V for current peak value n=30 rated value • up to 690 V for current peak value n=30 rated value • up to 500 V for current peak value n=30 rated value • up to 690 V for current peak value n=30 rated value • up to 500 V for current peak value n=30 rated value • up to 500 V for current peak value n=30 rated value • up to 500 V for current peak value n=30 rated value • up to 500 V for current peak value n=30 rated value • timited to 1 s switching at zero current maximum • limited to 1 s switching at zero current maximum • limited to 10 s switching at zero current maximum • limited to 10 s switching at zero current maximum • limited to 60 s switching at zero current maximum • limited to 60 s switching at zero current maximum • limited to 60 s switching at zero current maximum at AC-3 maximum • at AC-4 maximum • at AC-4 maximum • at AC-4 maximum • at AC-3 maximum • at AC-4 maximum • at AC-4 maximum | | |
| • at 690 V rated value operating apparent power at AC-6a • up to 230 V for current peak value n=20 rated value • up to 500 V for current peak value n=20 rated value • up to 500 V for current peak value n=20 rated value • up to 690 V for current peak value n=20 rated value • up to 690 V for current peak value n=20 rated value operating apparent power at AC-6a • up to 230 V for current peak value n=30 rated value • up to 500 V for current peak value n=30 rated value • up to 500 V for current peak value n=30 rated value • up to 690 V for current peak value n=30 rated value • up to 690 V for current peak value n=30 rated value short-time withstand current in cold operating state up to 40 °C • limited to 1 s switching at zero current maximum • limited to 5 s switching at zero current maximum • limited to 30 s switching at zero current maximum • limited to 30 s switching at zero current maximum • limited to 30 s switching at zero current maximum • limited to 60 s switching at zero current maxi | | 4-0114 |
| operating apparent power at AC-6a • up to 230 V for current peak value n=20 rated value • up to 400 V for current peak value n=20 rated value • up to 500 V for current peak value n=20 rated value • up to 500 V for current peak value n=20 rated value • up to 500 V for current peak value n=20 rated value • up to 690 V for current peak value n=20 rated value operating apparent power at AC-6a • up to 230 V for current peak value n=30 rated value • up to 400 V for current peak value n=30 rated value • up to 500 V for current peak value n=30 rated value • up to 690 V for current peak value n=30 rated value • up to 690 V for current peak value n=30 rated value • up to 690 V for current peak value n=30 rated value • up to 690 V for current peak value n=30 rated value • limited to 1 s switching at zero current maximum • limited to 1 s switching at zero current maximum • limited to 10 s switching at zero current maximum • limited to 10 s switching at zero current maximum • limited to 10 s switching at zero current maximum • limited to 60 s switching at zero current maximum • limited to 60 s switching at zero current maximum olimited to 60 s switching at zero current maximum alt AC-3 maximum • at AC-2 maximum • at AC-3 maximum • at AC-3 maximum • at AC-3 maximum • at AC-3 maximum • at AC-4 maximum • at AC-3 maximum • at AC-3 maximum • at AC-4 maximum | | |
| up to 230 V for current peak value n=20 rated value up to 400 V for current peak value n=20 rated value up to 500 V for current peak value n=20 rated value up to 690 V for current peak value n=20 rated value up to 690 V for current peak value n=20 rated value up to 230 V for current peak value n=30 rated value up to 400 V for current peak value n=30 rated value up to 500 V for current peak value n=30 rated value up to 500 V for current peak value n=30 rated value up to 690 V for current peak value n=30 rated value short-time withstand current in cold operating state up to up to 690 V for current peak value n=30 rated value limited to 1 s switching at zero current maximum limited to 10 s switching at zero current maximum limited to 10 s switching at zero current maximum limited to 10 s switching at zero current maximum limited to 60 s switching at zero current maximum limited to 60 s switching at zero current maximum limited to 60 s switching at zero current maximum at AC-3 maximum at AC-3 maximum at AC-3 maximum at AC-3 maximum state AC-4 maximum | | 21.8 kW |
| up to 400 V for current peak value n=20 rated value up to 500 V for current peak value n=20 rated value up to 690 V for current peak value n=20 rated value up to 690 V for current peak value n=30 rated value up to 230 V for current peak value n=30 rated value up to 400 V for current peak value n=30 rated value up to 500 V for current peak value n=30 rated value up to 500 V for current peak value n=30 rated value up to 690 V for current peak value n=30 rated value up to 690 V for current peak value n=30 rated value up to 690 V for current peak value n=30 rated value up to 690 V for current peak value n=30 rated value short-time withstand current in cold operating state up to 40 °C ilmited to 1 s switching at zero current maximum ilmited to 1 s switching at zero current maximum ilmited to 10 s switching at zero current maximum ilmited to 30 s switching at zero current maximum ilmited to 60 s switching at zero current maximum ilmited to 60 s switching at zero current maximum ilmited to 60 s switching at zero current maximum no-load switching frequency at AC operating frequency at AC-1 maximum at AC-2 maximum at AC-3 maximum 500 1/h at AC-3 maximum at AC-3 maximum 500 1/h at AC-4 maximum 500 1/h 150 1/h | operating apparent power at AC-6a | |
| up to 500 V for current peak value n=20 rated value up to 690 V for current peak value n=20 rated value up to 230 V for current peak value n=30 rated value up to 400 V for current peak value n=30 rated value up to 500 V for current peak value n=30 rated value up to 500 V for current peak value n=30 rated value up to 690 V for current peak value n=30 rated value up to 690 V for current peak value n=30 rated value up to 690 V for current peak value n=30 rated value up to 690 V for current peak value n=30 rated value up to 690 V for current peak value n=30 rated value short-time withstand current in cold operating state up to 40 °C ulimited to 1 s switching at zero current maximum ulimited to 5 s switching at zero current maximum ulimited to 10 s switching at zero current maximum ulimited to 30 s switching at zero current maximum ulimited to 60 s switching at zero current max | up to 230 V for current peak value n=20 rated value | 27.8 kVA |
| up to 690 V for current peak value n=20 rated value operating apparent power at AC-6a up to 230 V for current peak value n=30 rated value up to 400 V for current peak value n=30 rated value up to 500 V for current peak value n=30 rated value up to 690 V for current peak value n=30 rated value up to 690 V for current peak value n=30 rated value value n=30 rated value value n=30 rated value short-time withstand current in cold operating state up to 40 °C value limited to 1 s switching at zero current maximum value limited to 1 s switching at zero current maximum value limited to 10 s switching at zero current maximum value limited to 30 s switching at zero current maximum value limited to 60 s switching at zero current | up to 400 V for current peak value n=20 rated value | 48.4 kVA |
| operating apparent power at AC-6a • up to 230 V for current peak value n=30 rated value • up to 400 V for current peak value n=30 rated value • up to 500 V for current peak value n=30 rated value • up to 690 V for current peak value n=30 rated value • up to 690 V for current peak value n=30 rated value • up to 690 V for current in cold operating state up to 40 °C • limited to 1 s switching at zero current maximum • limited to 5 s switching at zero current maximum • limited to 10 s switching at zero current maximum • limited to 30 s switching at zero current maximum • limited to 30 s switching at zero current maximum • limited to 60 s switching at zero current maximum • limited to 60 s switching at zero current maximum • limited for 60 s switching at zero current maximum • limited for 60 s switching at zero current maximum • limited for 60 s switching at zero current maximum • limited for 60 s switching at zero current maximum • limited for 60 s switching at zero current maximum • limited for 60 s switching at zero current maximum • limited for 60 s switching at zero current maximum • limited for 60 s switching at zero current maximum • limited for 60 s switching at zero current maximum 500 1/h • at AC-1 maximum • at AC-2 maximum • at AC-3 maximum • at AC-3 maximum • at AC-3 maximum • at AC-4 maximum | up to 500 V for current peak value n=20 rated value | 60.6 kVA |
| up to 230 V for current peak value n=30 rated value up to 400 V for current peak value n=30 rated value up to 500 V for current peak value n=30 rated value up to 690 V for current peak value n=30 rated value up to 690 V for current peak value n=30 rated value short-time withstand current in cold operating state up to 40 °C ilimited to 1 s switching at zero current maximum ilimited to 5 s switching at zero current maximum ilimited to 10 s switching at zero current maximum ilimited to 30 s switching at zero current maximum ilimited to 30 s switching at zero current maximum ilimited to 60 s switching at zero current | • up to 690 V for current peak value n=20 rated value | 69.3 kVA |
| up to 400 V for current peak value n=30 rated value up to 500 V for current peak value n=30 rated value up to 690 V for current peak value n=30 rated value short-time withstand current in cold operating state up to 40 °C limited to 1 s switching at zero current maximum limited to 5 s switching at zero current maximum limited to 10 s switching at zero current maximum limited to 30 s switching at zero current maximum limited to 60 s switching | operating apparent power at AC-6a | |
| up to 500 V for current peak value n=30 rated value up to 690 V for current peak value n=30 rated value short-time withstand current in cold operating state up to 40 °C limited to 1 s switching at zero current maximum limited to 5 s switching at zero current maximum limited to 10 s switching at zero current maximum limited to 30 s switching at zero current maximum limited to 60 s switching a | • up to 230 V for current peak value n=30 rated value | 18.6 kVA |
| • up to 690 V for current peak value n=30 rated value short-time withstand current in cold operating state up to 40 °C • limited to 1 s switching at zero current maximum • limited to 5 s switching at zero current maximum • limited to 10 s switching at zero current maximum • limited to 10 s switching at zero current maximum • limited to 30 s switching at zero current maximum • limited to 30 s switching at zero current maximum • limited to 60 s switching at zero current maximum • limited to 60 s switching at zero current maximum • limited to 60 s switching frequency • at AC 5 000 1/h operating frequency • at AC-1 maximum 700 1/h • at AC-2 maximum 500 1/h • at AC-3 maximum 500 1/h • at AC-4 maximum 500 1/h • at AC-4 maximum 150 1/h | • up to 400 V for current peak value n=30 rated value | 32.3 kVA |
| short-time withstand current in cold operating state up to 40 °C • limited to 1 s switching at zero current maximum • limited to 5 s switching at zero current maximum • limited to 10 s switching at zero current maximum • limited to 10 s switching at zero current maximum • limited to 30 s switching at zero current maximum • limited to 30 s switching at zero current maximum • limited to 60 s switching at zero current maximum • limited to 60 s switching at zero current maximum • limited to 60 s switching at zero current maximum 700 1/h • at AC • at AC-2 maximum • at AC-3 maximum • at AC-3 maximum • at AC-4 maximum | • up to 500 V for current peak value n=30 rated value | 40.4 kVA |
| Ilimited to 1 s switching at zero current maximum Ilimited to 5 s switching at zero current maximum Ilimited to 10 s switching at zero current maximum Ilimited to 10 s switching at zero current maximum Ilimited to 30 s switching at zero current maximum Ilimited to 30 s switching at zero current maximum Ilimited to 60 s switching at zero current maximum Ilimited to 60 s switching at zero current maximum Ilimited to 60 s switching at zero current maximum Inoload switching frequency at AC Indicated value Inoload switching frequency at AC-1 maximum Inoload switching frequency at AC-2 maximum Inoload switching frequency at AC-3 maximum Inoload switching frequency Inoload swit | • up to 690 V for current peak value n=30 rated value | 55.8 kVA |
| limited to 1 s switching at zero current maximum limited to 5 s switching at zero current maximum limited to 10 s switching at zero current maximum limited to 10 s switching at zero current maximum limited to 30 s switching at zero current maximum limited to 60 s switching at zero current maximum limited to 60 s switching at zero current maximum limited to 60 s switching at zero current maximum limited to 60 s switching at zero current maximum 333 A; Use minimum cross-section acc. to AC-1 rated value no-load switching frequency at AC 5 000 1/h at AC-1 maximum at AC-2 maximum at AC-3 maximum at AC-3 maximum at AC-3 e maximum at AC-4 maximum | | |
| limited to 5 s switching at zero current maximum limited to 10 s switching at zero current maximum limited to 30 s switching at zero current maximum limited to 60 s switching at zero current maximum limited to 60 s switching at zero current maximum limited to 60 s switching at zero current maximum no-load switching frequency at AC operating frequency at AC-1 maximum at AC-2 maximum at AC-3 maximum at AC-3e maximum at AC-4 maximum 150 1/h | 40 °C | |
| limited to 10 s switching at zero current maximum limited to 30 s switching at zero current maximum limited to 60 s switching at zero current maximum limited to 60 s switching at zero current maximum no-load switching frequency at AC at AC-1 maximum at AC-2 maximum at AC-3 maximum at AC-3 e maximum at AC-4 maximum at AC-4 maximum 150 1/h | limited to 1 s switching at zero current maximum | 1 298 A; Use minimum cross-section acc. to AC-1 rated value |
| limited to 30 s switching at zero current maximum limited to 60 s switching at zero current maximum no-load switching frequency at AC at AC-1 maximum at AC-2 maximum at AC-3 maximum at AC-3 e maximum at AC-4 maximum at AC-4 maximum 150 1/h | limited to 5 s switching at zero current maximum | 898 A; Use minimum cross-section acc. to AC-1 rated value |
| limited to 60 s switching at zero current maximum no-load switching frequency at AC operating frequency at AC-1 maximum at AC-2 maximum at AC-3 maximum at AC-3e maximum at AC-3e maximum at AC-4 maximum 150 1/h | limited to 10 s switching at zero current maximum | 640 A; Use minimum cross-section acc. to AC-1 rated value |
| no-load switching frequency at AC 5 000 1/h operating frequency at AC-1 maximum 700 1/h at AC-2 maximum 350 1/h at AC-3 maximum 500 1/h at AC-3e maximum 500 1/h at AC-4 maximum 150 1/h | limited to 30 s switching at zero current maximum | 414 A; Use minimum cross-section acc. to AC-1 rated value |
| at AC 5 000 1/h operating frequency at AC-1 maximum at AC-2 maximum at AC-3 maximum at AC-3e maximum at AC-3e maximum at AC-4 maximum 500 1/h at AC-4 maximum 150 1/h | • limited to 60 s switching at zero current maximum | 333 A; Use minimum cross-section acc. to AC-1 rated value |
| operating frequency • at AC-1 maximum 700 1/h • at AC-2 maximum 350 1/h • at AC-3 maximum 500 1/h • at AC-3e maximum 500 1/h • at AC-4 maximum 150 1/h | no-load switching frequency | |
| at AC-1 maximum at AC-2 maximum at AC-3 maximum at AC-3e maximum at AC-3e maximum at AC-4 maximum 150 1/h | • at AC | 5 000 1/h |
| at AC-2 maximum at AC-3 maximum at AC-3e maximum at AC-4 maximum at AC-4 maximum at AC-4 maximum | operating frequency | |
| at AC-3 maximum at AC-3e maximum at AC-4 maximum 500 1/h 150 1/h | | 700 1/h |
| at AC-3 maximum at AC-3e maximum at AC-4 maximum 500 1/h 150 1/h | • at AC-2 maximum | 350 1/h |
| at AC-3e maximum at AC-4 maximum 500 1/h 150 1/h | | |
| • at AC-4 maximum 150 1/h | | |
| | | |
| | Control circuit/ Control | |

| type of voltage of the control supply voltage | AC |
|--|---|
| control supply voltage at AC | |
| at 50 Hz rated value | 110 V |
| operating range factor control supply voltage rated value of magnet coil at AC | |
| • at 50 Hz | 0.8 1.1 |
| apparent pick-up power of magnet coil at AC | |
| • at 50 Hz | 190 VA |
| inductive power factor with closing power of the coil | |
| • at 50 Hz | 0.72 |
| apparent holding power of magnet coil at AC | - |
| • at 50 Hz | 16 VA |
| inductive power factor with the holding power of the coil | |
| • at 50 Hz | 0.37 |
| closing delay | |
| • at AC | 10 80 ms |
| opening delay | |
| • at AC | 10 18 ms |
| arcing time | 10 20 ms |
| control version of the switch operating mechanism | Standard A1 - A2 |
| Auxiliary circuit | |
| number of NC contacts for auxiliary contacts instantaneous contact | 2 |
| number of NO contacts for auxiliary contacts instantaneous contact | 2 |
| operational current at AC-12 maximum | 10 A |
| operational current at AC-15 | 10 A |
| at 230 V rated value | 6 A |
| at 400 V rated value | 3 A |
| at 500 V rated value | 2 A |
| at 690 V rated value | 1 A |
| operational current at DC-12 | |
| at 24 V rated value | 10 A |
| at 48 V rated value | 6 A |
| at 60 V rated value | 6 A |
| at 110 V rated value | 3 A |
| at 125 V rated value | 2 A |
| at 220 V rated value | 1 A |
| at 600 V rated value | 0.15 A |
| operational current at DC-13 | |
| at 24 V rated value | 6 A |
| at 48 V rated value | 2 A |
| at 60 V rated value | 2 A |
| • at 110 V rated value | 1 A |
| • at 125 V rated value | 0.9 A |
| • at 220 V rated value | 0.3 A |
| • at 600 V rated value | 0.1 A |
| contact reliability of auxiliary contacts | 1 faulty switching per 100 million (17 V, 1 mA) |
| UL/CSA ratings | |
| full-load current (FLA) for 3-phase AC motor | |
| • at 480 V rated value | 65 A |
| at 600 V rated value | 62 A |
| yielded mechanical performance [hp] | |
| for single-phase AC motor | |
| — at 110/120 V rated value | 5 hp |
| — at 230 V rated value | 15 hp |
| • for 3-phase AC motor | |
| — at 200/208 V rated value | 20 hp |
| — at 220/230 V rated value | 25 hp |
| — at 460/480 V rated value | 50 hp |
| — at 575/600 V rated value | 60 hp |
| | |

| contact rating of auxiliary contacts according to UL | A600 / Q600 | |
|---|--|--|
| Short-circuit protection | | |
| design of the fuse link | | |
| for short-circuit protection of the main circuit | | |
| — with type of coordination 1 required | gG: 250 A (690 V, 100 kA), aM: 160 A (690 V, 100 kA), BS88: 200 A (415 V, 80 kA) | |
| — with type of assignment 2 required | gG: 160A (690V,100kA), aM: 80A (690V,100kA), BS88: 125A (415V,80kA) | |
| for short-circuit protection of the auxiliary switch required | gG: 10 A (500 V, 1 kA) | |
| Installation/ mounting/ dimensions | | |
| mounting position | +/-180° rotation possible on vertical mounting surface; can be tilted forward and backward by +/- 22.5° on vertical mounting surface | |
| fastening method | screw and snap-on mounting onto 35 mm DIN rail according to DIN EN 60715 | |
| side-by-side mounting | Yes | |
| height | 114 mm | |
| width | 55 mm | |
| depth | 178 mm | |
| required spacing | | |
| with side-by-side mounting | | |
| — forwards | 10 mm | |
| — upwards | 10 mm | |
| — downwards | 10 mm | |
| — at the side | 0 mm | |
| for grounded parts | | |
| — forwards | 10 mm | |
| — upwards | 10 mm | |
| — at the side | 6 mm | |
| — downwards | 10 mm | |
| for live parts | | |
| — forwards | 10 mm | |
| — upwards | 10 mm | |
| — downwards | 10 mm | |
| — at the side | 6 mm | |
| Connections/ Terminals | | |
| type of electrical connection | | |
| for main current circuit | screw-type terminals | |
| for auxiliary and control circuit | spring-loaded terminals | |
| at contactor for auxiliary contacts | Spring-type terminals | |
| • of magnet coil | Spring-type terminals | |
| type of connectable conductor cross-sections for main contacts | | |
| solid or stranded | 2x (1 35 mm²), 1x (1 50 mm²) | |
| finely stranded with core end processing | 2x (1 25 mm²), 1x (1 35 mm²) | |
| connectable conductor cross-section for main contacts | (, , , ,) | |
| finely stranded with core end processing | 1 35 mm² | |
| connectable conductor cross-section for auxiliary contacts | | |
| solid or stranded | 0.5 2.5 mm² | |
| finely stranded with core end processing | 0.5 1.5 mm² | |
| finely stranded without core end processing | 0.5 2.5 mm² | |
| type of connectable conductor cross-sections | | |
| for auxiliary contacts | | |
| — solid or stranded | 2x (0.5 2.5 mm²) | |
| finely stranded with core end processing | 2x (0.5 1.5 mm²) | |
| — finely stranded with core end processing — finely stranded without core end processing | 2x (0.5 2.5 mm²) | |
| Interly stranded without core end processing for AWG cables for auxiliary contacts | 2x (0.5 2.5 mini-) 2x (20 14) | |
| AWG number as coded connectable conductor cross section | £A (£0 17) | |
| • for main contacts | 18 1 | |
| for auxiliary contacts | 20 14 | |
| Safety related data | | |
| | | |
| product function | | |
| mirror contact according to IEC 60047 4 1 | Vae | |
| mirror contact according to IEC 60947-4-1 positively driven operation according to IEC 60947-5-1 | Yes No | |

| suitability for use safety-related switching OFF | Yes |
|---|--|
| B10 value with high demand rate according to SN 31920 | 1 000 000 |
| proportion of dangerous failures | |
| with low demand rate according to SN 31920 | 40 % |
| with high demand rate according to SN 31920 | 73 % |
| failure rate [FIT] with low demand rate according to SN 31920 | 100 FIT |
| T1 value for proof test interval or service life according to IEC 61508 | 20 a |
| protection class IP on the front according to IEC 60529 | IP20 |
| touch protection on the front according to IEC 60529 | finger-safe, for vertical contact from the front |

Certificates/ approvals

General Product Approval



Confirmation





<u>KC</u>



| EMC Functi Safety chiner | /Safety of Ma- Declaration of Conformity | Test Certificates |
|--------------------------------|--|-------------------|
|--------------------------------|--|-------------------|



Type Examination Certificate





Type Test Certificates/Test Report

Special Test Certificate

Marine / Shipping













| Marine / Shipping | other | Railway | Dangerous Good | Environment |
|-------------------|-------|---------|----------------|-------------|
| | | | | |



Confirmation

Confirmation

Vibration and Shock

Transport Information

Environmental Confirmations

Further information

Siemens has decided to exit the Russian market (see here).

https://press.siemens.com/global/en/pressrelease/siemens-wind-down-russian-business

Siemens is working on the renewal of the current EAC certificates.

Please contact your local Siemens office on the status of validity of the EAC certification if you intend to import or offer to supply these products to an EAC relevant market (other than the sanctioned EAEU member states Russia or Belarus).

Information on the packaging

https://support.industry.siemens.com/cs/ww/en/view/109813875

Information- and Downloadcenter (Catalogs, Brochures,...)

https://www.siemens.com/ic10

Industry Mall (Online ordering system)

https://mall.industry.siemens.com/mall/en/en/Catalog/product?mlfb=3RT2038-3AF04

Cax online generator

http://support.automation.siemens.com/WW/CAXorder/default.aspx?lang=en&mlfb=3RT2038-3AF04

Service&Support (Manuals, Certificates, Characteristics, FAQs,...)

https://support.industry.siemens.com/cs/ww/en/ps/3RT2038-3AF04

Image database (product images, 2D dimension drawings, 3D models, device circuit diagrams, EPLAN macros, ...)

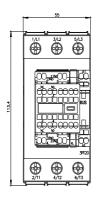
http://www.automation.siemens.com/bilddb/cax_de.aspx?mlfb=3RT2038-3AF04&lang=en

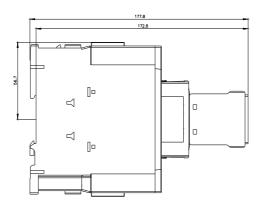
Characteristic: Tripping characteristics, I2t, Let-through current

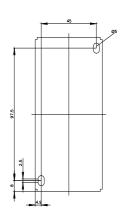
https://support.industry.siemens.com/cs/ww/en/ps/3RT2038-3AF04/char

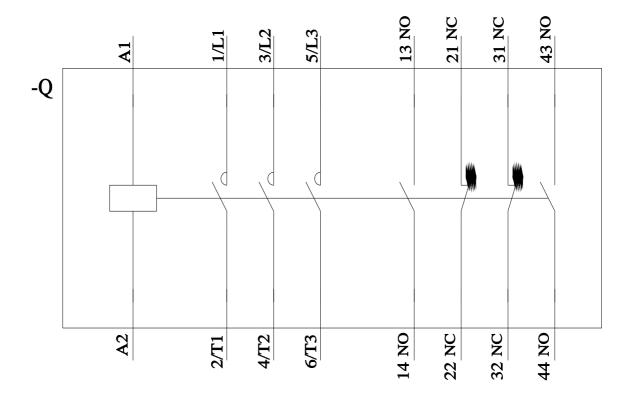
Further characteristics (e.g. electrical endurance, switching frequency)

http://www.automation.siemens.com/bilddb/index.aspx?view=Search&mlfb=3RT2038-3AF04&objecttype=14&gridview=view1



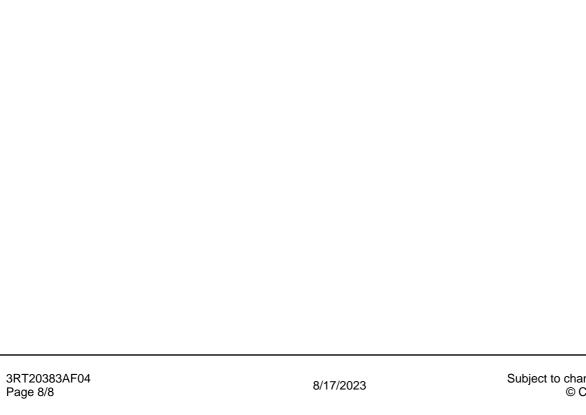






last modified:

8/15/2023



Mouser Electronics

Authorized Distributor

Click to View Pricing, Inventory, Delivery & Lifecycle Information:

Siemens:

3RT20383AF04