SIEMENS

Data sheet 3RT2024-1AF04



power contactor, AC-3e/AC-3, 12 A, 5.5 kW / 400 V, 3-pole, 110 V AC, 50 Hz, auxiliary contacts: 2 NO + 2 NC, screw terminal, size: S0, removable auxiliary switch

product brand name	SIRIUS
product designation	Power contactor
product type designation	3RT2
General technical data	
size of contactor	S0
product extension	
 function module for communication 	No
auxiliary switch	No
power loss [W] for rated value of the current	
 at AC in hot operating state 	0.9 W
 at AC in hot operating state per pole 	0.3 W
without load current share typical	1.9 W
insulation voltage	
 of main circuit with degree of pollution 3 rated value 	690 V
of auxiliary circuit with degree of pollution 3 rated value	690 V
surge voltage resistance	
of main circuit rated value	6 kV
of auxiliary circuit rated value	6 kV
maximum permissible voltage for protective separation between coil and main contacts according to EN 60947-1	400 V
shock resistance at rectangular impulse	
• at AC	7,5g / 5 ms, 4,7g / 10 ms
shock resistance with sine pulse	
• at AC	11,8g / 5 ms, 7,4g / 10 ms
mechanical service life (operating cycles)	
of contactor typical	10 000 000
 of the contactor with added electronically optimized auxiliary switch block typical 	5 000 000
of the contactor with added auxiliary switch block typical	10 000 000
reference code according to IEC 81346-2	Q
Substance Prohibitance (Date)	10/01/2009
Ambient conditions	
installation altitude at height above sea level maximum	2 000 m
ambient temperature	
during operation	-25 +60 °C
during storage	-55 +80 °C
relative humidity minimum	10 %
relative humidity at 55 °C according to IEC 60068-2-30 maximum	95 %
Main circuit	
number of poles for main current circuit	3

number of NO contacts for main contacts	3
operating voltage	
• at AC-3 rated value maximum	690 V
at AC-3e rated value maximum	690 V
operational current	
 at AC-1 at 400 V at ambient temperature 40 °C rated 	40 A
value	
• at AC-1	
— up to 690 V at ambient temperature 40 °C rated	40 A
value	05.4
 up to 690 V at ambient temperature 60 °C rated value 	35 A
• at AC-3	
— at 400 V rated value	12 A
— at 500 V rated value	12 A
— at 690 V rated value	9 A
• at AC-3e	
— at 400 V rated value	12 A
— at 500 V rated value	12 A
	9 A
— at 690 V rated value	
at AC-4 at 400 V rated value at AC-5 aug to 600 V rated value	12.5 A
at AC-5a up to 690 V rated value	35.2 A
at AC-5b up to 400 V rated value	9.9 A
• at AC-6a	
— up to 230 V for current peak value n=20 rated value	11.4 A
— up to 400 V for current peak value n=20 rated value	11.4 A
 up to 500 V for current peak value n=20 rated value 	11.3 A
 up to 690 V for current peak value n=20 rated value 	9 A
• at AC-6a	
 up to 230 V for current peak value n=30 rated value 	7.6 A
 up to 400 V for current peak value n=30 rated value 	7.6 A
— up to 500 V for current peak value n=30 rated value	7.6 A
 up to 690 V for current peak value n=30 rated value 	7.6 A
minimum cross-section in main circuit at maximum AC-1 rated value	10 mm ²
operational current for approx. 200000 operating cycles at	
AC-4	
• at 400 V rated value	5.5 A
• at 690 V rated value	5.5 A
operational current	
at 1 current path at DC-1	
— at 24 V rated value	35 A
— at 60 V rated value	20 A
— at 110 V rated value	4.5 A
— at 220 V rated value	1 A
— at 440 V rated value	0.4 A
— at 600 V rated value	0.25 A
with 2 current paths in series at DC-1	
— at 24 V rated value	35 A
— at 60 V rated value	35 A
— at 110 V rated value	35 A
— at 110 V rated value — at 220 V rated value	5 A
— at 440 V rated value	1 A
— at 600 V rated value	0.8 A
with 3 current paths in series at DC-1	05.4
— at 24 V rated value	35 A
— at 60 V rated value	35 A
— at 110 V rated value	35 A
— at 220 V rated value	35 A
— at 440 V rated value	2.9 A
— at 600 V rated value	1.4 A
 at 1 current path at DC-3 at DC-5 	

	at OAV material collection	00.4
	— at 24 V rated value	20 A
* with 2 current paths in series at DC-3 at DC-5 — at 24 Y rated value — at 20 V rated value — at 400 V rated value — at 400 V rated value — at 400 V rated value — at 500 V rated value — at 500 V rated value — at 500 V rated value — at 60 V rated value — at 60 V rated value — at 60 V rated value — at 100 V rated value — at 400 V rated value — at 500 V rated value — at 500 V rated value — at 600 V rated value — a		0.09 A
		0.06 A
	 with 2 current paths in series at DC-3 at DC-5 	
at 110 V rated value	— at 24 V rated value	35 A
	— at 60 V rated value	35 A
	— at 110 V rated value	15 A
at 600 V rated value	— at 220 V rated value	3 A
- with 3 current paths in series at DC-3 at DC-5	— at 440 V rated value	0.27 A
	— at 600 V rated value	0.16 A
	 with 3 current paths in series at DC-3 at DC-5 	
	— at 24 V rated value	35 A
	— at 60 V rated value	35 A
	— at 110 V rated value	35 A
operating power at AC-3 — at 230 V rated value	— at 220 V rated value	10 A
a AC-3	— at 440 V rated value	0.6 A
- at 230 V rated value	— at 600 V rated value	0.6 A
	operating power	
	• at AC-3	
- at 500 V rated value - at 690 V rated value - 7.5 kW - 7.5 kW - at 690 V rated value - 3 kW	— at 230 V rated value	3 kW
at AC-3e at AC-3e at AC-3e at 230 V rated value at 400 V rated value 5.5 kW at 400 V rated value 5.5 kW at 400 V rated value 5.5 kW operating power for approx. 200000 operating cycles at AC- 4 at 400 V rated value 2.6 kW eat 690 V rated value 9 to 230 V for current peak value n=20 rated value 9 up to 200 V for current peak value n=20 rated value 9 up to 500 V for current peak value n=20 rated value 9 to 500 V for current peak value n=20 rated value 9 to 500 V for current peak value n=20 rated value 9 to 400 V for current peak value n=20 rated value 9 to 800 V for current peak value n=30 rated value 9 to 400 V for current peak value n=30 rated value 9 to 400 V for current peak value n=30 rated value 9 to 400 V for current peak value n=30 rated value 9 to 400 V for current peak value n=30 rated value 9 to 400 V for current peak value n=30 rated value 9 to 400 V for current peak value n=30 rated value 9 kVA short-time withstand current in cold operating state up to 40 °C e limited to 1s switching at zero current maximum e limited to 10 s switching at zero current maximum e limited to 60 s switching at zero current maximum e limited to 60 s switching at zero current maximum e limited to 60 s switching at zero current maximum e limited to 60 s switching at zero current maximum e limited frequency at AC- 4 c	— at 400 V rated value	5.5 kW
	— at 500 V rated value	5.5 kW
- at 230 V rated value - at 400 V rated value - 5.5 kW - at 590 V rated value - 5.5 kW - 5.5 kW - 5.5 kW - 5.5 kW - 7.5	— at 690 V rated value	7.5 kW
- at 400 V rated value - at 500 V rated value - at 690 V rated value - at 690 V rated value operating power for approx. 200000 operating cycles at AC-4 • at 400 V rated value • at 690 V rated value • at 690 V rated value • up to 230 V for current peak value n=20 rated value • up to 500 V for current peak value n=20 rated value • up to 500 V for current peak value n=20 rated value • up to 500 V for current peak value n=20 rated value • up to 690 V for current peak value n=20 rated value • up to 500 V for current peak value n=30 rated value • limited to 1 s switching at zero current maximum • limited to 10 S switching at zero current maximum • limited to 60 S switching at zero current ma	• at AC-3e	
- at 500 V rated value	— at 230 V rated value	3 kW
operating power for approx. 200000 operating cycles at AC-4 • at 400 V rated value • at 690 V rated value • up to 230 V for current peak value n=20 rated value • up to 500 V for current peak value n=20 rated value • up to 500 V for current peak value n=20 rated value • up to 500 V for current peak value n=20 rated value • up to 500 V for current peak value n=20 rated value • up to 500 V for current peak value n=20 rated value • up to 500 V for current peak value n=30 rated value • up to 400 V for current peak value n=30 rated value • up to 400 V for current peak value n=30 rated value • up to 500 V for current peak value n=30 rated value • up to 500 V for current peak value n=30 rated value • up to 500 V for current peak value n=30 rated value • up to 500 V for current peak value n=30 rated value • up to 500 V for current peak value n=30 rated value • up to 500 V for current peak value n=30 rated value • up to 500 V for current peak value n=30 rated value • up to 500 V for current peak value n=30 rated value • up to 500 V for current peak value n=30 rated value • up to 500 V for current peak value n=30 rated value • up to 500 V for current peak value n=30 rated value • up to 500 V for current peak value n=30 rated value • up to 500 V for current peak value n=30 rated value • up to 500 V for current peak value n=30 rated value • limited to 1 s switching at zero current maximum • limited to 5 s switching at zero current maximum • limited to 5 s switching at zero current maximum • limited to 60 s switching at zero current maximum • limited to 60 s switching at zero current maximum • limited to 60 s switching at zero current maximum • limited to 60 s switching at zero current maximum • limited to 60 s switching at zero current maximum • limited to 60 s switching at zero current maximum • limited to 60 s switching at zero current maximum • limited to 60 s switching at zero current maximum • limited to 60 s switching at zero current maximum • limited to 60 s switching at zero current maximum • limited to 60 s switch	— at 400 V rated value	5.5 kW
operating power for approx. 200000 operating cycles at AC-4 at 400 V rated value at 690 V rated value up to 400 V for current peak value n=20 rated value up to 500 V for current peak value n=20 rated value up to 690 V for current peak value n=20 rated value up to 690 V for current peak value n=20 rated value up to 690 V for current peak value n=20 rated value up to 690 V for current peak value n=30 rated value up to 500 V for current peak value n=30 rated value up to 500 V for current peak value n=30 rated value up to 500 V for current peak value n=30 rated value up to 500 V for current peak value n=30 rated value up to 500 V for current peak value n=30 rated value up to 500 V for current peak value n=30 rated value up to 500 V for current peak value n=30 rated value up to 690 V for current peak value n=30 rated value up to 690 V for current peak value n=30 rated value up to 690 V for current peak value n=30 rated value up to 690 V for current peak value n=30 rated value up to 690 V for current peak value n=30 rated value 20 A; Use minimum cross-section acc. to AC-1 rated value up to 400 °C up to 690 V for current maximum limited to 10 s switching at zero current maximum limited to 50 s switching at zero current maximum limited to 60 s switching at zero current maximum limited to 60 s switching at zero current maximum at AC-2 maximum at AC-2 maximum 1 000 1/h at AC-3 maximum 1 000 1/h at AC-4 maximum 300 1/h control circuit/ Control	— at 500 V rated value	5.5 kW
* at 400 V rated value * at 690 V rated value * at 690 V rated value * operating apparent power at AC-6a * up to 230 V for current peak value n=20 rated value * up to 500 V for current peak value n=20 rated value * up to 500 V for current peak value n=20 rated value * up to 500 V for current peak value n=20 rated value * up to 500 V for current peak value n=20 rated value * up to 500 V for current peak value n=30 rated value * up to 500 V for current peak value n=30 rated value * up to 500 V for current peak value n=30 rated value * up to 500 V for current peak value n=30 rated value * up to 690 V for current peak value n=30 rated value * up to 690 V for current peak value n=30 rated value * up to 690 V for current peak value n=30 rated value * imited to 1 s switching at zero current maximum * limited to 10 s switching at zero current maximum * limited to 60 s switching at zero current maximu	— at 690 V rated value	7.5 kW
at 400 V rated value at 690 V rated value by to 230 V for current peak value n=20 rated value up to 500 V for current peak value n=20 rated value up to 690 V for current peak value n=20 rated value up to 690 V for current peak value n=20 rated value up to 690 V for current peak value n=20 rated value up to 230 V for current peak value n=30 rated value up to 230 V for current peak value n=30 rated value up to 500 V for current peak value n=30 rated value up to 500 V for current peak value n=30 rated value up to 500 V for current peak value n=30 rated value up to 500 V for current peak value n=30 rated value up to 500 V for current peak value n=30 rated value short-time withstand current in cold operating state up to ulimited to 1 s switching at zero current maximum ilimited to 5 s switching at zero current maximum ilimited to 10 s switching at zero current maximum ilimited to 10 s switching at zero current maximum ilimited to 10 s switching at zero current maximum ilimited to 60 s switching at zero current maximum ilimited to 60 s switching at zero current maximum at AC-3 maximum at AC-2 maximum at AC-3 maximum 1 000 1/h at AC-4 maximum 2 6 kW 4.5 kVA	operating power for approx. 200000 operating cycles at AC-	
at 690 V rated value operating apparent power at AC-6a up to 230 V for current peak value n=20 rated value up to 500 V for current peak value n=20 rated value up to 690 V for current peak value n=20 rated value up to 230 V for current peak value n=20 rated value up to 690 V for current peak value n=30 rated value up to 230 V for current peak value n=30 rated value up to 500 V for current peak value n=30 rated value up to 500 V for current peak value n=30 rated value up to 500 V for current peak value n=30 rated value up to 500 V for current peak value n=30 rated value up to 500 V for current peak value n=30 rated value up to 690 V for current peak value n=30 rated value short-time withstand current in cold operating state up to 40 °C ilimited to 1 s switching at zero current maximum ilimited to 10 s switching at zero current maximum ilimited to 30 s switching at zero current maximum ilimited to 60 s switching at zero cur	4	
operating apparent power at AC-6a • up to 230 V for current peak value n=20 rated value • up to 400 V for current peak value n=20 rated value • up to 690 V for current peak value n=20 rated value • up to 690 V for current peak value n=20 rated value • up to 690 V for current peak value n=30 rated value operating apparent power at AC-6a • up to 230 V for current peak value n=30 rated value • up to 500 V for current peak value n=30 rated value • up to 500 V for current peak value n=30 rated value • up to 500 V for current peak value n=30 rated value • up to 690 V for current peak value n=30 rated value • up to 690 V for current peak value n=30 rated value • up to 690 V for current peak value n=30 rated value • limited to 1 s switching at zero current maximum • limited to 5 s switching at zero current maximum • limited to 5 s switching at zero current maximum • limited to 10 s switching at zero current maximum • limited to 30 s switching at zero current maximum • limited to 60 s switching at	 at 400 V rated value 	2.6 kW
up to 230 V for current peak value n=20 rated value up to 400 V for current peak value n=20 rated value up to 500 V for current peak value n=20 rated value up to 690 V for current peak value n=20 rated value up to 690 V for current peak value n=20 rated value 10.7 kVA operating apparent power at AC-6a up to 230 V for current peak value n=30 rated value up to 400 V for current peak value n=30 rated value up to 500 V for current peak value n=30 rated value up to 690 V for current peak value n=30 rated value up to 690 V for current peak value n=30 rated value sup to 690 V for current peak value n=30 rated value limited to 1 s switching at zero current maximum limited to 1 s switching at zero current maximum limited to 10 s switching at zero current maximum limited to 10 s switching at zero current maximum limited to 30 s switching at zero current maximum limited to 60 s switching at zero current maximum limited to 60 s switching at zero current maximum limited to 60 s switching at zero current maximum no-load switching frequency at AC operating frequency at AC-1 maximum at AC-2 maximum at AC-3 maximum 1 000 1/h at AC-3 maximum 1 000 1/h at AC-3 maximum 1 000 1/h at AC-4 maximum 300 1/h control circuit/ Control	at 690 V rated value	4.6 kW
up to 400 V for current peak value n=20 rated value up to 500 V for current peak value n=20 rated value up to 690 V for current peak value n=30 rated value up to 230 V for current peak value n=30 rated value up to 400 V for current peak value n=30 rated value up to 500 V for current peak value n=30 rated value up to 690 V for current peak value n=30 rated value up to 690 V for current peak value n=30 rated value up to 690 V for current peak value n=30 rated value short-time withstand current in cold operating state up to 40 °C limited to 1 s switching at zero current maximum limited to 5 s switching at zero current maximum limited to 10 s switching at zero current maximum limited to 60 s switching at zero current maximum limited to 60 s switching at zero current maximum limited to 60 s switching at zero current maximum slimited frequency at AC operating frequency at AC-1 maximum 1 000 1/h at AC-2 maximum 1 000 1/h at AC-3 maximum 1 000 1/h at AC-3 maximum 1 000 1/h at AC-4 maximum 1 000 1/h at AC-3 maximum 1 000 1/h at AC-4 maximum 300 1/h control circuit/ Control	operating apparent power at AC-6a	
up to 500 V for current peak value n=20 rated value up to 690 V for current peak value n=20 rated value up to 230 V for current peak value n=30 rated value up to 500 V for current peak value n=30 rated value up to 500 V for current peak value n=30 rated value up to 500 V for current peak value n=30 rated value up to 500 V for current peak value n=30 rated value up to 690 V for current peak value n=30 rated value up to 690 V for current peak value n=30 rated value up to 690 V for current peak value n=30 rated value up to 690 V for current peak value n=30 rated value short-time withstand current in cold operating state up to 40 °C ulimited to 1 s switching at zero current maximum limited to 5 s switching at zero current maximum limited to 10 s switching at zero current maximum limited to 30 s switching at zero current maximum limited to 60 s switching at zero current maximum limited to 60 s switching at zero current maximum ro-load switching frequency at AC foon 1/h at AC-2 maximum at AC-3 maximum l 000 1/h at AC-3 maximum l 000 1/h at AC-3 maximum l 000 1/h at AC-4 maximum l 000 1/h	·	4.5 kVA
up to 690 V for current peak value n=20 rated value operating apparent power at AC-6a up to 230 V for current peak value n=30 rated value up to 400 V for current peak value n=30 rated value up to 500 V for current peak value n=30 rated value up to 690 V for current peak value n=30 rated value up to 690 V for current peak value n=30 rated value short-time withstand current in cold operating state up to 40 °C ilimited to 1 s switching at zero current maximum limited to 5 s switching at zero current maximum limited to 10 s switching at zero current maximum limited to 30 s switching at zero current maximum limited to 60 s switching at zero current maximum limited to 60 s switching at zero current maximum limited to 60 s switching at zero current maximum limited to 60 s switching at zero current maximum at AC footo 1/h operating frequency at AC at AC-1 maximum 1 000 1/h at AC-2 maximum 1 000 1/h at AC-3 maximum 1 000 1/h at AC-3 maximum 1 000 1/h at AC-4 maximum 300 1/h control circuit/ Control		7.8 kVA
operating apparent power at AC-6a • up to 230 V for current peak value n=30 rated value • up to 400 V for current peak value n=30 rated value • up to 500 V for current peak value n=30 rated value • up to 690 V for current peak value n=30 rated value • up to 690 V for current peak value n=30 rated value short-time withstand current in cold operating state up to 40 °C • limited to 1 s switching at zero current maximum • limited to 10 s switching at zero current maximum • limited to 10 s switching at zero current maximum • limited to 30 s switching at zero current maximum • limited to 60 s switching at zero current maximum • limited to 60 s switching at zero current maximum • limited to 60 s switching at zero current maximum • limited to 60 s switching at zero current maximum • limited to 60 s switching at zero current maximum • limited to 60 s switching at zero current maximum • loo 1/h • at AC-1 maximum • at AC-2 maximum • at AC-3 maximum • at AC-3 maximum • at AC-4 maximum • at AC-5 more in the value • at AC-4 maximum • at AC-4 maximum • at AC-4 maximum • at AC-5 maximum • at AC-6 maximum • at AC-7 maximum • at AC-8 maximum • at AC-9 maximum • at AC-9 maximum • at AC-1 maximum • at AC-1 maximum • at AC-3 maximum • at AC-4 maximum • at AC-5 maximum • at AC-6 maximum • at AC-7 maximum • at AC-7 maximum • at AC-8 maximum • at AC-9 maximum • at AC-1 maximum • at AC-1 maximum	 up to 500 V for current peak value n=20 rated value 	9.8 kVA
up to 230 V for current peak value n=30 rated value up to 400 V for current peak value n=30 rated value up to 500 V for current peak value n=30 rated value up to 690 V for current peak value n=30 rated value up to 690 V for current peak value n=30 rated value up to 690 V for current peak value n=30 rated value short-time withstand current in cold operating state up to 40 °C ilmited to 1 s switching at zero current maximum limited to 1 s switching at zero current maximum limited to 10 s switching at zero current maximum limited to 30 s switching at zero current maximum limited to 60 s swi	·	10.7 kVA
up to 400 V for current peak value n=30 rated value up to 500 V for current peak value n=30 rated value up to 690 V for current peak value n=30 rated value short-time withstand current in cold operating state up to 40 °C ilimited to 1 s switching at zero current maximum limited to 5 s switching at zero current maximum limited to 10 s switching at zero current maximum limited to 30 s switching at zero current maximum limited to 30 s switching at zero current maximum limited to 60 s switching at zero current maximum limited to 60 s switching at zero current maximum limited to 60 s switching at zero current maximum limited to 60 s switching at zero current maximum limited to 60 s switching at zero current maximum looload switching frequency at AC at AC to AC-1 rated value 105 A; Use minimum cross-section acc. to AC-1 rated value 105 A; Use minimum cross-section acc. to AC-1 rated value 105 A; Use minimum cross-section acc. to AC-1 rated value 105 A; Use minimum cross-section acc. to AC-1 rated value 105 A; Use minimum cross-section acc. to AC-1 rated value 105 A; Use minimum cross-section acc. to AC-1 rated value 105 A; Use minimum cross-section acc. to AC-1 rated value 105 A; Use minimum cross-section acc. to AC-1 rated value 105 A; Use minimum cross-section acc. to AC-1 rated value 105 A; Use minimum cross-section acc. to AC-1 rated value 105 A; Use minimum cross-section acc. to AC-1 rated value 105 A; Use minimum cross-section acc. to AC-1 rated value 105 A; Use minimum cross-section acc. to AC-1 rated value 105 A; Use minimum cross-section acc. to AC-1 rated value 105 A; Use minimum cross-section acc. to AC-1 rated value 105 A; Use minimum cross-section acc. to AC-1 rated value	operating apparent power at AC-6a	
up to 500 V for current peak value n=30 rated value up to 690 V for current peak value n=30 rated value short-time withstand current in cold operating state up to 40 °C ilimited to 1 s switching at zero current maximum ilimited to 5 s switching at zero current maximum ilimited to 10 s switching at zero current maximum ilimited to 30 s switching at zero current maximum ilimited to 30 s switching at zero current maximum ilimited to 60 s switching at zero current maxim	• up to 230 V for current peak value n=30 rated value	3 kVA
• up to 690 V for current peak value n=30 rated value short-time withstand current in cold operating state up to 40 °C • limited to 1 s switching at zero current maximum • limited to 5 s switching at zero current maximum • limited to 10 s switching at zero current maximum • limited to 30 s switching at zero current maximum • limited to 60 s switching at zero current maximum • limited to 60 s switching at zero current maximum • limited to 60 s switching at zero current maximum no-load switching frequency • at AC operating frequency • at AC-2 maximum 1 000 1/h • at AC-3 maximum 1 000 1/h • at AC-3 maximum 1 000 1/h • at AC-4 maximum 210 A; Use minimum cross-section acc. to AC-1 rated value 170 A; Use minimum cross-s	• up to 400 V for current peak value n=30 rated value	5.2 kVA
short-time withstand current in cold operating state up to 40 °C • limited to 1 s switching at zero current maximum • limited to 5 s switching at zero current maximum • limited to 10 s switching at zero current maximum • limited to 30 s switching at zero current maximum • limited to 30 s switching at zero current maximum • limited to 60 s switching at zero current maximum • limited to 60 s switching at zero current maximum • limited to 60 s switching at zero current maximum no-load switching frequency • at AC operating frequency • at AC-1 maximum • at AC-2 maximum • at AC-3 maximum • at AC-3 maximum • at AC-4 maximum • at AC-6 control	• up to 500 V for current peak value n=30 rated value	6.5 kVA
Ilimited to 1 s switching at zero current maximum Ilimited to 5 s switching at zero current maximum Ilimited to 10 s switching at zero current maximum Ilimited to 10 s switching at zero current maximum Ilimited to 30 s switching at zero current maximum Ilimited to 30 s switching at zero current maximum Ilimited to 60 s switching at zero current maximum Ilimited to 60 s switching at zero current maximum Ilimited to 60 s switching at zero current maximum Ilimited to 60 s switching at zero current maximum Interview of the switching frequency Interview of the	• up to 690 V for current peak value n=30 rated value	9 kVA
 limited to 1 s switching at zero current maximum limited to 5 s switching at zero current maximum limited to 10 s switching at zero current maximum limited to 30 s switching at zero current maximum limited to 30 s switching at zero current maximum limited to 60 s switching at zero current maximum limited to 60 s switching at zero current maximum limited to 60 s switching at zero current maximum A; Use minimum cross-section acc. to AC-1 rated value limited to 60 s switching at zero current maximum A; Use minimum cross-section acc. to AC-1 rated value limited to 60 s switching at zero current maximum A; Use minimum cross-section acc. to AC-1 rated value limited to 60 s switching at zero current maximum limited to 30 s switching at zero current maximum loo 1/h at AC-1 maximum at AC-2 maximum at AC-3 maximum at AC-3 maximum at AC-4 maximum at AC-4 maximum at AC-4 maximum at AC-4 maximum at AC-5 control 		
 limited to 5 s switching at zero current maximum limited to 10 s switching at zero current maximum limited to 30 s switching at zero current maximum limited to 30 s switching at zero current maximum limited to 60 s switching at zero current maximum limited to 60 s switching at zero current maximum no-load switching frequency at AC at AC-1 maximum at AC-2 maximum at AC-3 maximum at AC-3 maximum at AC-4 maximum at AC-4 maximum at AC-4 maximum at AC-6 maximum at AC-7 maximum at AC-8 maximum at AC-9 maximum at AC-1 maximum at AC-1 maximum at AC-3 maximum at AC-3 maximum at AC-4 maximum at AC-6 maximum at AC-7 maximum at AC-8 maximum at AC-9 maximum at AC-9 maximum at AC-1 maximum at AC-1 maximum at AC-2 maximum at AC-3 maximum at AC-4 maximum at AC-6 maximum at AC-7 maximum at AC-8 maximum at AC-9 maximum at AC-9		240 A. Haa minimum areas a - 15 to A.O. 4 1
 limited to 10 s switching at zero current maximum limited to 30 s switching at zero current maximum limited to 60 s switching at zero current maximum limited to 60 s switching at zero current maximum no-load switching frequency at AC operating frequency at AC-1 maximum at AC-2 maximum at AC-3 maximum at AC-3 maximum at AC-3 maximum at AC-4 maximum at AC-5 maximum at AC-6 maximum at AC-7 maximum at AC-7 maximum at AC-8 maximum at AC-9 maximum at AC-1 maximum at AC-1 maximum at AC-2 maximum at AC-3 maximum at AC-4 maximum at AC-4 maximum at AC-5 maximum at AC-6 maximum at AC-7 maximum at AC-7 maximum at AC-8 maximum at AC-9 maximum	ū	
 Ilimited to 30 s switching at zero current maximum Ilimited to 60 s switching at zero current maximum Ilimited to 60 s switching at zero current maximum Ilimited to 60 s switching at zero current maximum Ilimited to 60 s switching at zero current maximum Ilimited to 60 s switching at zero current maximum Ilimited to 60 s switching at zero current maximum Ilimited to 60 s switching at zero current maximum Ilimited to 60 s switching at zero current maximum Ilimited to 60 s switching at zero current maximum cross-section acc. to AC-1 rated value Ilimited to 60 s switching at zero current maximum Ilimited to 60 s switching at zero current maximum cross-section acc. to AC-1 rated value Ilimited to 60 s switching at zero current maximum Ilimited to 60 s switching at zero current maximum Ilimited to 60 s switching acc. to AC-1 rated value Ilimited to 60 s switching acc. to AC-1 rated value Ilimited to 60 s switching acc. to AC-1 rated value Ilimited to 60 s switching acc. to AC-1 rated value Ilimited to 60 s switching acc. to AC-1 rated value Ilimited to 60 s switching acc. to AC-1 rated value Ilimited to 60 s switching acc. to AC-1 rated value Ilimited to 60 s switching acc. to AC-1 rated value Ilimited to 60 s switching acc. to AC-1 rated value Ilimited to 60 s switching acc. to AC-1 rated value Ilimited to AC-	-	
Ilimited to 60 s switching at zero current maximum no-load switching frequency at AC operating frequency at AC-1 maximum 1 000 1/h at AC-2 maximum 1 000 1/h at AC-3 maximum 1 000 1/h at AC-3e maximum 1 000 1/h at AC-4 maximum 1 000 1/h at AC-4 maximum 300 1/h Control circuit/ Control	-	
no-load switching frequency	-	
● at AC operating frequency ● at AC-1 maximum ● at AC-2 maximum ● at AC-3 maximum ● at AC-3 maximum ● at AC-3e maximum ● at AC-4 maximum ● at AC-4 maximum Out 1/h ● at AC-4 maximum at AC-4 maximum Out 1/h	·	105 A; Use minimum cross-section acc. to AC-1 rated value
operating frequency • at AC-1 maximum 1 000 1/h • at AC-2 maximum 1 000 1/h • at AC-3 maximum 1 000 1/h • at AC-3e maximum 1 000 1/h • at AC-4 maximum 300 1/h Control circuit/ Control		
 at AC-1 maximum at AC-2 maximum at AC-3 maximum at AC-3 maximum at AC-3e maximum at AC-4 maximum at AC-4 maximum at AC-4 maximum at AC-4 maximum 		5 000 1/h
 at AC-2 maximum at AC-3 maximum at AC-3e maximum at AC-3e maximum at AC-4 maximum at AC-4 maximum 300 1/h Control circuit/ Control		
 at AC-3 maximum at AC-3e maximum at AC-4 maximum at AC-4 maximum 300 1/h Control circuit/ Control		
 at AC-3e maximum at AC-4 maximum Control circuit/ Control 		
• at AC-4 maximum Control circuit/ Control		
Control circuit/ Control	• at AC-3e maximum	1 000 1/h
		300 1/h
type of voltage of the control supply voltage	Control circuit/ Control	
	type of voltage of the control supply voltage	AC

control supply voltage at AC	440.4
at 50 Hz rated value	110 V
operating range factor control supply voltage rated value of magnet coil at AC	
• at 50 Hz	0.8 1.1
apparent pick-up power of magnet coil at AC	0.0 1.1
• at 50 Hz	65 VA
inductive power factor with closing power of the coil	05 VA
at 50 Hz	0.82
apparent holding power of magnet coil at AC	0.02
at 50 Hz	7.6 VA
inductive power factor with the holding power of the coil	7.0 VA
at 50 Hz	0.25
closing delay	0.20
• at AC	8 40 ms
opening delay	0 40 III3
• at AC	4 16 ms
arcing time	10 10 ms
control version of the switch operating mechanism	Standard A1 - A2
Auxiliary circuit	
number of NC contacts for auxiliary contacts instantaneous	2
contact	
number of NO contacts for auxiliary contacts instantaneous	2
contact	
operational current at AC-12 maximum	10 A
operational current at AC-15	
at 230 V rated value	6 A
 at 400 V rated value 	3 A
 at 500 V rated value 	2 A
at 690 V rated value	1 A
operational current at DC-12	
at 24 V rated value	10 A
at 48 V rated value	6 A
 at 60 V rated value 	6 A
 at 110 V rated value 	3 A
at 125 V rated value	2 A
at 220 V rated value	1 A
at 600 V rated value	0.15 A
operational current at DC-13	
at 24 V rated value	6 A
at 48 V rated value	2 A
 at 60 V rated value 	2 A
• at 110 V rated value	1A
• at 125 V rated value	0.9 A
at 220 V rated value	0.3 A
at 600 V rated value	0.1 A
contact reliability of auxiliary contacts	1 faulty switching per 100 million (17 V, 1 mA)
UL/CSA ratings	
full-load current (FLA) for 3-phase AC motor	
• at 480 V rated value	11 A
at 600 V rated value	11 A
yielded mechanical performance [hp]	
• for single-phase AC motor	
— at 110/120 V rated value	1 hp
— at 230 V rated value	2 hp
• for 3-phase AC motor	
— at 200/208 V rated value	3 hp
— at 220/230 V rated value	3 hp
— at 460/480 V rated value	7.5 hp
— at 575/600 V rated value	10 hp
contact rating of auxiliary contacts according to UL	A600 / Q600

Short-circuit protection	
design of the fuse link	
for short-circuit protection of the main circuit	
with type of coordination 1 required	gG: 63A (690V,100kA), aM: 32A (690V,100kA), BS88: 63A (415V,80kA)
with type of assignment 2 required	gG: 25A (690V,100kA), aM: 20A (690V,100kA), BS88: 25A (415V,80kA)
for short-circuit protection of the auxiliary switch required	gG: 10 A (500 V, 1 kA)
Installation/ mounting/ dimensions	
mounting position	+/-180° rotation possible on vertical mounting surface; can be tilted forward and backward by +/- 22.5° on vertical mounting surface
fastening method	screw and snap-on mounting onto 35 mm DIN rail according to DIN EN 60715
side-by-side mounting	Yes
height	85 mm
width	45 mm
depth	141 mm
required spacing	
with side-by-side mounting	
— forwards	10 mm
— upwards	10 mm
— downwards	10 mm
— at the side	0 mm
for grounded parts	V IIIII
for grounded parts	10 mm
	10 mm
— upwards	
— at the side	6 mm
— downwards	10 mm
• for live parts	40
— forwards	10 mm
— upwards	10 mm
— downwards	10 mm
— at the side	6 mm
Connections/ Terminals	
type of electrical connection	
for main current circuit	screw-type terminals
 for auxiliary and control circuit 	screw-type terminals
 at contactor for auxiliary contacts 	Screw-type terminals
of magnet coil	Screw-type terminals
type of connectable conductor cross-sections for main contacts	
• solid	2x (1 2.5 mm²), 2x (2.5 10 mm²)
 solid or stranded 	2x (1 2.5 mm²), 2x (2.5 10 mm²)
finely stranded with core end processing	2x (1 2.5 mm²), 2x (2.5 6 mm²), 1x 10 mm²
connectable conductor cross-section for main contacts	
• solid	1 10 mm²
• stranded	1 10 mm²
 finely stranded with core end processing 	1 10 mm²
connectable conductor cross-section for auxiliary contacts	
solid or stranded	0.5 2.5 mm²
 finely stranded with core end processing 	0.5 2.5 mm²
type of connectable conductor cross-sections	
for auxiliary contacts	
— solid or stranded	2x (0.5 1.5 mm²), 2x (0.75 2.5 mm²)
finely stranded with core end processing	2x (0.5 1.5 mm²), 2x (0.75 2.5 mm²)
for AWG cables for auxiliary contacts	2x (20 16), 2x (18 14)
AWG number as coded connectable conductor cross	
section	16 8
section ● for main contacts	16 8
section ● for main contacts ● for auxiliary contacts	16 8 20 14
• for main contacts • for auxiliary contacts Safety related data	
section • for main contacts • for auxiliary contacts Safety related data product function	20 14
• for main contacts • for auxiliary contacts Safety related data	

B10 value with high demand rate according to SN 31920	450 000
proportion of dangerous failures	
 with low demand rate according to SN 31920 	40 %
 with high demand rate according to SN 31920 	73 %
failure rate [FIT] with low demand rate according to SN 31920	100 FIT
T1 value for proof test interval or service life according to IEC 61508	20 a
protection class IP on the front according to IEC 60529	IP20
touch protection on the front according to IEC 60529	finger-safe, for vertical contact from the front

General Product Approval





Confirmation



KC



Functional EMC Safety/Safety of Machinery

Declaration of Conformity

Test Certificates



Type Examination Cer**tificate**





Special Test Certific-<u>ate</u>

Type Test Certificates/Test Report

Marine / Shipping













Railway Environment other

Confirmation



Confirmation

Vibration and Shock

Environmental Confirmations

Siemens has decided to exit the Russian market (see here).

https://press.siemens.com/global/en/pressrelease/siemens-wind-down-russian-business

Siemens is working on the renewal of the current EAC certificates.

Please contact your local Siemens office on the status of validity of the EAC certification if you intend to import or offer to supply these products to an EAC relevant market (other than the sanctioned EAEU member states Russia or Belarus).

Information on the packaging

https://support.industry.siemens.com/cs/ww/en/view/109813875

Information- and Downloadcenter (Catalogs, Brochures,...)

Industry Mall (Online ordering system)

https://mall.industry.siemens.com/mall/en/en/Catalog/product?mlfb=3RT2024-1AF04

Cax online generator

http://support.automation.siemens.com/WW/CAXorder/default.aspx?lang=en&mlfb=3RT2024-1AF04

Service&Support (Manuals, Certificates, Characteristics, FAQs,...)

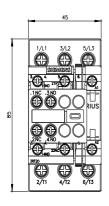
https://support.industry.siemens.com/cs/ww/en/ps/3RT202

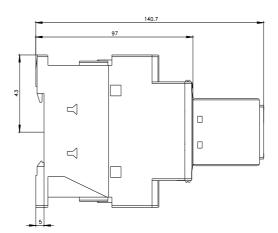
Image database (product images, 2D dimension drawings, 3D models, device circuit diagrams, EPLAN macros, ...) http://www.automation.siemens.com/bilddb/cax_de.aspx?mlfb=3RT2024-1AF04&lang=en

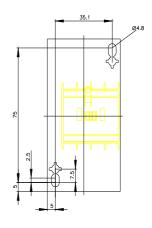
Characteristic: Tripping characteristics, I2t, Let-through current

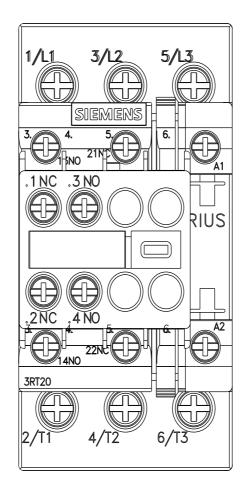
https://support.industry.siemens.com/cs/ww/en/ps/3RT2024-1AF04/char

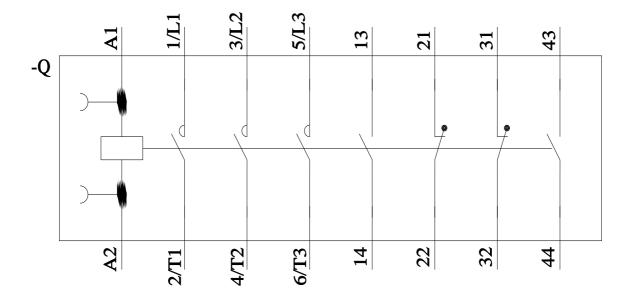
Further characteristics (e.g. electrical endurance, switching frequency) http://www.automation.siemens.com/bilddb/index.aspx?view=Search&mlfb=3RT2024-1AF04&objecttype=14&gridview=view1











last modified: 8/15/2023 🖸

Mouser Electronics

Authorized Distributor

Click to View Pricing, Inventory, Delivery & Lifecycle Information:

Siemens:

3RT20241AF04