SIEMENS

Data sheet

3RT1926-2FK11



solid-state time-delayed front-side auxiliary switch Time range 0.05...1 s, 100 ... 127 V AC / DC, 1 NO contact, 1 NC contact OFF delay, without control signal for 3RT1

product brand name	SIRIUS
product designation	auxiliary switch
design of the product	With OFF-delay
product type designation	3RT19
General technical data	
size of contactor can be combined company-specific	S6 S12
product component semi-conductor output	No
product extension required remote control	No
product extension optional remote control	No
insulation voltage for overvoltage category III according to IEC 60664 with degree of pollution 3 rated value	300 V
degree of pollution	3
surge voltage resistance rated value	4 000 V
shock resistance according to IEC 60068-2-27	11g / 15 ms
vibration resistance according to IEC 60068-2-6	10 55 Hz: 0.35 mm
mechanical service life (operating cycles) typical	10 000 000
electrical endurance (operating cycles) at AC-15 at 230 V typical	100 000
adjustable time	0.05 1 s
relative setting accuracy relating to full-scale value	15 %
minimum ON period	200 ms
recovery time	150 ms
reference code according to IEC 81346-2	К
active principle	electronic
relative repeat accuracy	1 %
Substance Prohibitance (Date)	07/01/2006
SVHC substance name	Lead - 7439-92-1
Weight	0.086 kg
Product Function	
product function star-delta circuit	No
Control circuit/ Control	
type of voltage of the control supply voltage	AC
control supply voltage 1 at AC	
• at 50 Hz	100 127 V
• at 60 Hz	100 127 V
control supply voltage frequency 1	50 60 Hz
operating range factor control supply voltage rated value at DC	
• initial value	0.85
• full-scale value	1.1
operating range factor control supply voltage rated value at	

AC at 50 Hz	0.05
• initial value	0.85
• full-scale value	1.1
operating range factor control supply voltage rated value at AC at 60 Hz	
initial value	0.85
full-scale value	1.1
Switching Function	
switching function	
ON-delay	No
 ON-delay/instantaneous contact 	No
 passing make contact 	No
 passing make contact/instantaneous contact 	No
• OFF delay	Yes
switching function	
 flashing symmetrically with interval start/instantaneous 	No
 flashing symmetrically with interval start 	No
 flashing symmetrically with pulse start/instantaneous 	No
 flashing symmetrically with pulse start 	No
 flashing asymmetrically with interval start 	No
 flashing asymmetrically with pulse start 	No
switching function	
 constant clock cycle with pulse start 	No
 constant clock cycle with interval start 	No
switching function	
 variably clocked with pulse start 	No
 variably clocked with interval start 	No
switching function	
 star-delta circuit with delay time 	No
star-delta circuit	No
switching function with control signal	
additive ON-delay	No
 passing break contact 	No
 passing break contact/instantaneous 	No
OFF delay	No
 OFF delay/instantaneous 	No
pulse delayed	No
 pulse delayed/instantaneous 	No
• pulse-shaping	No
 pulse-shaping/instantaneous 	No
 additive ON-delay/instantaneous 	No
ON-delay/OFF-delay	No
 ON-delay/OFF-delay/instantaneous 	No
 passing make contact 	No
 passing make contact/instantaneous contact 	No
switching function of interval relay with control signal	
 retrotriggerable with deactivated control signal/instantaneous contact 	No
 retrotriggerable with switched-on control signal 	No
 retrotriggerable with switched-on control signal/instantaneous contact 	No
 retriggerable with deactivated control signal 	No
design of the control terminal non-floating	No
Short-circuit protection	
design of the fuse link for short-circuit protection of the auxiliary switch required	fuse gL/gG: 4 A
Auxiliary circuit	
number of NC contacts	
delayed switching	1
instantaneous contact	0
number of NO contacts	
 delayed switching 	1

instantaneous contact	0
number of CO contacts	
 delayed switching 	0
 instantaneous contact 	0
operational current of auxiliary contacts at AC-15	
• maximum	3 A
operational current of auxiliary contacts as NC contact at	
AC-15	
• at 24 V	3 A
• at 250 V	3 A
operational current of auxiliary contacts as NO contact at AC-15	
• at 24 V	3 A
• at 250 V	3 A
operational current of auxiliary contacts at DC-13	
• at 24 V	1A
• at 125 V	0.2 A
• at 250 V	0.1 A
Inputs/ Outputs	0.17
product function	No
at the relay outputs switchover delayed/without delay	No
• non-volatile	No
Electromagnetic compatibility	
EMC immunity according to IEC 61812-1	EN 61000-6-2
conducted interference	
 due to burst according to IEC 61000-4-4 	2 kV network connection / 1 kV control connection
 due to conductor-earth surge according to IEC 61000-4-5 	2 kV
 due to conductor-conductor surge according to IEC 	1 kV
61000-4-5	40.14
field-based interference according to IEC 61000-4-3	10 V/m
electrostatic discharge according to IEC 61000-4-2	4 kV contact discharge / 8 kV air discharge
Safety related data	
category according to EN 954-1	none
category according to EN 954-1 Electrical Safety	
category according to EN 954-1 Electrical Safety protection class IP on the front according to IEC 60529	IP20
category according to EN 954-1 Electrical Safety protection class IP on the front according to IEC 60529 touch protection on the front according to IEC 60529	
category according to EN 954-1 Electrical Safety protection class IP on the front according to IEC 60529 touch protection on the front according to IEC 60529 type of insulation	IP20
category according to EN 954-1 Electrical Safety protection class IP on the front according to IEC 60529 touch protection on the front according to IEC 60529	IP20 finger-safe, for vertical contact from the front
category according to EN 954-1 Electrical Safety protection class IP on the front according to IEC 60529 touch protection on the front according to IEC 60529 type of insulation	IP20 finger-safe, for vertical contact from the front
category according to EN 954-1 Electrical Safety protection class IP on the front according to IEC 60529 touch protection on the front according to IEC 60529 type of insulation Connections/ Terminals product component removable terminal for auxiliary and	IP20 finger-safe, for vertical contact from the front Basic insulation
category according to EN 954-1 Electrical Safety protection class IP on the front according to IEC 60529 touch protection on the front according to IEC 60529 type of insulation Connections/ Terminals product component removable terminal for auxiliary and control circuit	IP20 finger-safe, for vertical contact from the front Basic insulation
category according to EN 954-1 Electrical Safety protection class IP on the front according to IEC 60529 touch protection on the front according to IEC 60529 type of insulation Connections/ Terminals product component removable terminal for auxiliary and control circuit type of electrical connection for auxiliary and control circuit	IP20 finger-safe, for vertical contact from the front Basic insulation
category according to EN 954-1 Electrical Safety protection class IP on the front according to IEC 60529 touch protection on the front according to IEC 60529 type of insulation Connections/ Terminals product component removable terminal for auxiliary and control circuit type of electrical connection for auxiliary and control circuit type of connectable conductor cross-sections	IP20 finger-safe, for vertical contact from the front Basic insulation No screw-type terminals
category according to EN 954-1 Electrical Safety protection class IP on the front according to IEC 60529 touch protection on the front according to IEC 60529 type of insulation Connections/ Terminals product component removable terminal for auxiliary and control circuit type of electrical connection for auxiliary and control circuit type of connectable conductor cross-sections • solid	IP20 finger-safe, for vertical contact from the front Basic insulation No screw-type terminals 1x (0.5 4.0 mm ²), 2x (0.5 2.5 mm ²)
category according to EN 954-1 Electrical Safety protection class IP on the front according to IEC 60529 touch protection on the front according to IEC 60529 type of insulation Connections/ Terminals product component removable terminal for auxiliary and control circuit type of electrical connection for auxiliary and control circuit type of connectable conductor cross-sections • solid • finely stranded with core end processing	IP20 finger-safe, for vertical contact from the front Basic insulation No screw-type terminals 1x (0.5 4.0 mm ²), 2x (0.5 2.5 mm ²) 1x (0.5 2.5 mm ²), 2x (0.5 1.5 mm ²)
category according to EN 954-1 Electrical Safety protection class IP on the front according to IEC 60529 touch protection on the front according to IEC 60529 type of insulation Connections/ Terminals product component removable terminal for auxiliary and control circuit type of electrical connection for auxiliary and control circuit type of connectable conductor cross-sections • solid • finely stranded with core end processing • for AWG cables solid • for AWG cables stranded	IP20 finger-safe, for vertical contact from the front Basic insulation No screw-type terminals 1x (0.5 4.0 mm²), 2x (0.5 2.5 mm²) 1x (0.5 2.5 mm²), 2x (0.5 1.5 mm²) 2x (20 14)
category according to EN 954-1 Electrical Safety protection class IP on the front according to IEC 60529 touch protection on the front according to IEC 60529 type of insulation Connections/ Terminals product component removable terminal for auxiliary and control circuit type of electrical connection for auxiliary and control circuit type of connectable conductor cross-sections • solid • finely stranded with core end processing • for AWG cables solid • for AWG cables stranded connectable conductor cross-section	IP20 finger-safe, for vertical contact from the front Basic insulation No screw-type terminals 1x (0.5 4.0 mm²), 2x (0.5 2.5 mm²) 1x (0.5 2.5 mm²), 2x (0.5 1.5 mm²) 2x (20 14) 2x (20 14)
category according to EN 954-1 Electrical Safety protection class IP on the front according to IEC 60529 touch protection on the front according to IEC 60529 type of insulation Connections/ Terminals product component removable terminal for auxiliary and control circuit type of electrical connection for auxiliary and control circuit type of connectable conductor cross-sections • solid • finely stranded with core end processing • for AWG cables solid • for AWG cables stranded connectable conductor cross-section • solid	IP20 finger-safe, for vertical contact from the front Basic insulation No screw-type terminals 1x (0.5 4.0 mm²), 2x (0.5 2.5 mm²) 1x (0.5 2.5 mm²), 2x (0.5 1.5 mm²) 2x (20 14) 2x (20 14) 0.5 4 m²
category according to EN 954-1 Electrical Safety protection class IP on the front according to IEC 60529 touch protection on the front according to IEC 60529 type of insulation Connections/ Terminals product component removable terminal for auxiliary and control circuit type of electrical connection for auxiliary and control circuit type of connectable conductor cross-sections • solid • finely stranded with core end processing • for AWG cables solid • for AWG cables stranded connectable conductor cross-section • solid • finely stranded with core end processing • for AWG cables stranded connectable conductor cross-section • solid • finely stranded with core end processing • finely stranded with core end processing • finely stranded with core end processing • MG number as coded connectable conductor cross	IP20 finger-safe, for vertical contact from the front Basic insulation No screw-type terminals 1x (0.5 4.0 mm²), 2x (0.5 2.5 mm²) 1x (0.5 2.5 mm²), 2x (0.5 1.5 mm²) 2x (20 14) 2x (20 14)
category according to EN 954-1 Electrical Safety protection class IP on the front according to IEC 60529 touch protection on the front according to IEC 60529 type of insulation Connections/ Terminals product component removable terminal for auxiliary and control circuit type of electrical connection for auxiliary and control circuit type of connectable conductor cross-sections • solid • finely stranded with core end processing • for AWG cables solid • for AWG cables stranded connectable conductor cross-sections • solid • finely stranded with core end processing • for AWG cables solid • finely stranded with core end processing • solid • finely stranded with core end processing • finely stranded with core end processing • Solid • finely stranded with core end processing • AWG number as coded connectable conductor cross section	IP20 finger-safe, for vertical contact from the front Basic insulation No screw-type terminals 1x (0.5 4.0 mm ²), 2x (0.5 2.5 mm ²) 1x (0.5 2.5 mm ²), 2x (0.5 1.5 mm ²) 2x (20 14) 2x (20 14) 0.5 4 m ² 0.5 2.5 m ²
category according to EN 954-1 Electrical Safety protection class IP on the front according to IEC 60529 touch protection on the front according to IEC 60529 type of insulation Connections/ Terminals product component removable terminal for auxiliary and control circuit type of electrical connection for auxiliary and control circuit type of connectable conductor cross-sections • solid • finely stranded with core end processing • for AWG cables solid • for AWG cables stranded Connectable conductor cross-section • solid • finely stranded with core end processing • solid • solid	IP20 finger-safe, for vertical contact from the front Basic insulation No screw-type terminals 1x (0.5 4.0 mm²), 2x (0.5 2.5 mm²) 1x (0.5 2.5 mm²), 2x (0.5 1.5 mm²) 2x (20 14) 2x (20 14) 0.5 4 m² 0.5 2.5 m² 18 14
category according to EN 954-1 Electrical Safety protection class IP on the front according to IEC 60529 touch protection on the front according to IEC 60529 type of insulation Connections/ Terminals product component removable terminal for auxiliary and control circuit type of electrical connection for auxiliary and control circuit type of connectable conductor cross-sections • solid • finely stranded with core end processing • for AWG cables solid • for AWG cables stranded Connectable conductor cross-section • solid • finely stranded with core end processing • solid • finely stranded with core end processing • solid • finely stranded with core end processing • solid • finely stranded with core end processing AWG number as coded connectable conductor cross section • solid • solid • stranded	IP20 finger-safe, for vertical contact from the front Basic insulation No screw-type terminals 1x (0.5 4.0 mm ²), 2x (0.5 2.5 mm ²) 1x (0.5 2.5 mm ²), 2x (0.5 1.5 mm ²) 2x (20 14) 2x (20 14) 0.5 4 m ² 0.5 2.5 m ²
category according to EN 954-1 Electrical Safety protection class IP on the front according to IEC 60529 touch protection on the front according to IEC 60529 type of insulation Connections/ Terminals product component removable terminal for auxiliary and control circuit type of electrical connection for auxiliary and control circuit type of connectable conductor cross-sections • solid • finely stranded with core end processing • for AWG cables solid • for AWG cables stranded connectable conductor cross-section • solid • finely stranded with core end processing • solid • finely stranded with core end processing • solid • finely stranded with core end processing • solid • finely stranded with core end processing AWG number as coded connectable conductor cross section • solid • stranded Installation/ mounting/ dimensions	IP20 finger-safe, for vertical contact from the front Basic insulation No screw-type terminals 1x (0.5 4.0 mm²), 2x (0.5 2.5 mm²) 1x (0.5 2.5 mm²), 2x (0.5 1.5 mm²) 2x (20 14) 2x (20 14) 0.5 4 m² 0.5 2.5 m² 18 14 18 14
category according to EN 954-1 Electrical Safety protection class IP on the front according to IEC 60529 touch protection on the front according to IEC 60529 type of insulation Connections/ Terminals product component removable terminal for auxiliary and control circuit type of electrical connection for auxiliary and control circuit type of connectable conductor cross-sections • solid • finely stranded with core end processing • for AWG cables solid • for AWG cables stranded connectable conductor cross-section • solid • finely stranded with core end processing • solid • finely stranded with core end processing • solid • solid • finely stranded with core end processing AWG number as coded connectable conductor cross section • solid • stranded Installation/ mounting/ dimensions mounting position	IP20 finger-safe, for vertical contact from the front Basic insulation No screw-type terminals 1x (0.5 4.0 mm²), 2x (0.5 2.5 mm²) 1x (0.5 2.5 mm²), 2x (0.5 1.5 mm²) 2x (20 14) 2x (20 14) 0.5 4 m² 0.5 2.5 m² 18 14 18 14 any
category according to EN 954-1 Electrical Safety protection class IP on the front according to IEC 60529 touch protection on the front according to IEC 60529 type of insulation Connections/ Terminals product component removable terminal for auxiliary and control circuit type of electrical connection for auxiliary and control circuit type of connectable conductor cross-sections • solid • finely stranded with core end processing • for AWG cables solid • for AWG cables stranded connectable conductor cross-section • solid • finely stranded with core end processing • solid • finely stranded with core end processing • solid • finely stranded with core end processing • solid • finely stranded with core end processing AWG number as coded connectable conductor cross section • solid • stranded Installation/ mounting/ dimensions	IP20 finger-safe, for vertical contact from the front Basic insulation No screw-type terminals 1x (0.5 4.0 mm²), 2x (0.5 2.5 mm²) 1x (0.5 2.5 mm²), 2x (0.5 1.5 mm²) 2x (20 14) 2x (20 14) 0.5 4 m² 0.5 2.5 m² 18 14 18 14 18 14 18 14 clip-on
category according to EN 954-1 Electrical Safety protection class IP on the front according to IEC 60529 touch protection on the front according to IEC 60529 type of insulation Connections/ Terminals product component removable terminal for auxiliary and control circuit type of electrical connection for auxiliary and control circuit type of connectable conductor cross-sections • solid • finely stranded with core end processing • for AWG cables solid • for AWG cables stranded connectable conductor cross-section • solid • finely stranded with core end processing • solid • finely stranded with core end processing • solid • solid • finely stranded with core end processing AWG number as coded connectable conductor cross section • solid • stranded Installation/ mounting/ dimensions mounting position	IP20 finger-safe, for vertical contact from the front Basic insulation No screw-type terminals 1x (0.5 4.0 mm²), 2x (0.5 2.5 mm²) 1x (0.5 2.5 mm²), 2x (0.5 1.5 mm²) 2x (20 14) 2x (20 14) 0.5 4 m² 0.5 2.5 m² 18 14 18 14 any
category according to EN 954-1 Electrical Safety protection class IP on the front according to IEC 60529 touch protection on the front according to IEC 60529 type of insulation Connections/ Terminals product component removable terminal for auxiliary and control circuit type of electrical connection for auxiliary and control circuit type of connectable conductor cross-sections • solid • finely stranded with core end processing • for AWG cables solid • for AWG cables stranded connectable conductor cross-section • solid • finely stranded with core end processing • solid • finely stranded with core end processing • solid • finely stranded with core end processing • solid • finely stranded with core end processing AWG number as coded connectable conductor cross section • solid • stranded Installation/ mounting/ dimensions mounting position fastening method	IP20 finger-safe, for vertical contact from the front Basic insulation No screw-type terminals 1x (0.5 4.0 mm²), 2x (0.5 2.5 mm²) 1x (0.5 2.5 mm²), 2x (0.5 1.5 mm²) 2x (20 14) 2x (20 14) 0.5 4 m² 0.5 4 m² 18 14 18 14 18 14 18 14 clip-on
category according to EN 954-1 Electrical Safety protection class IP on the front according to IEC 60529 touch protection on the front according to IEC 60529 type of insulation Connections/ Terminals product component removable terminal for auxiliary and control circuit type of electrical connection for auxiliary and control circuit type of connectable conductor cross-sections • solid • finely stranded with core end processing • for AWG cables solid • for AWG cables stranded connectable conductor cross-section • solid • finely stranded with core end processing • for AWG cables stranded Connectable conductor cross-section • solid • finely stranded with core end processing AWG number as coded connectable conductor cross section • solid • stranded Installation/ mounting/ dimensions mounting position fastening method height	IP20 finger-safe, for vertical contact from the front Basic insulation No screw-type terminals 1x (0.5 4.0 mm²), 2x (0.5 2.5 mm²) 1x (0.5 2.5 mm²), 2x (0.5 1.5 mm²) 2x (20 14) 2x (20 14) 0.5 4 m² 0.5 4 m² 0.5 2.5 m² 18 14 18 14 46 mm
category according to EN 954-1 Electrical Safety protection class IP on the front according to IEC 60529 touch protection on the front according to IEC 60529 type of insulation Connections/ Terminals product component removable terminal for auxiliary and control circuit type of electrical connection for auxiliary and control circuit type of connectable conductor cross-sections • solid • finely stranded with core end processing • for AWG cables solid • for AWG cables stranded connectable conductor cross-section • solid • finely stranded with core end processing AWG number as coded connectable conductor cross section • solid • stranded Installation/ mounting/ dimensions mounting position fastening method height width	IP20 finger-safe, for vertical contact from the front Basic insulation No screw-type terminals 1x (0.5 4.0 mm²), 2x (0.5 2.5 mm²) 1x (0.5 2.5 mm²), 2x (0.5 1.5 mm²) 2x (20 14) 2x (20 14) 0.5 4 m² 0.5 2.5 m² 18 14 18 14 18 14 33 mm
category according to EN 954-1 Electrical Safety protection class IP on the front according to IEC 60529 touch protection on the front according to IEC 60529 type of insulation Connections/ Terminals product component removable terminal for auxiliary and control circuit type of electrical connection for auxiliary and control circuit type of connectable conductor cross-sections • solid • finely stranded with core end processing • for AWG cables solid • for AWG cables solid • finely stranded with core end processing • for AWG cables solid • finely stranded with core end processing • solid • finely stranded with core end processing AWG number as coded connectable conductor cross section • solid • stranded Installation/ mounting/ dimensions mounting position fastening method height width depth	IP20 finger-safe, for vertical contact from the front Basic insulation No screw-type terminals 1x (0.5 4.0 mm²), 2x (0.5 2.5 mm²) 1x (0.5 2.5 mm²), 2x (0.5 1.5 mm²) 2x (20 14) 2x (20 14) 0.5 4 m² 0.5 2.5 m² 18 14 18 14 18 14 33 mm
category according to EN 954-1 Electrical Safety protection class IP on the front according to IEC 60529 touch protection on the front according to IEC 60529 type of insulation Connections/ Terminals product component removable terminal for auxiliary and control circuit type of electrical connection for auxiliary and control circuit type of connectable conductor cross-sections • solid • finely stranded with core end processing • for AWG cables solid • for AWG cables stranded connectable conductor cross-section • solid • finely stranded with core end processing • finely stranded with core end processing AWG number as coded connectable conductor cross section • solid • stranded Installation/ mounting/ dimensions mounting position fastening method height width depth required spacing	IP20 finger-safe, for vertical contact from the front Basic insulation No screw-type terminals 1x (0.5 4.0 mm²), 2x (0.5 2.5 mm²) 1x (0.5 2.5 mm²), 2x (0.5 1.5 mm²) 2x (20 14) 2x (20 14) 0.5 4 m² 0.5 2.5 m² 18 14 18 14 18 14 33 mm

— backwards — upwards					
— upwards			0 m		
			0 m		
- downwards	8		0 m		
— at the side			0 m		
 for grounded part 	rts				
— forwards			0 m		
— backwards			0 m		
— upwards			0 m		
— at the side			0 m		
- downwards	3		0 m		
 for live parts 					
— forwards			0 m		
— backwards			0 m		
— upwards			0 m		
- downwards	s		0 m		
— at the side			0 m		
mbient conditions					
	eight above sea level max	kimum	2 000 m		
ambient temperature	-				
 during operation 			-25 +60 °C		
 during operation during storage 			-40 +85 °C		
during storage orage			-40 +85 °C		
relative humidity during			15 95 %		
oprovals Certificates			15 95 %		_
General Product App					
Cara		Confirmation			
	UK CA	<u>Confirmation</u>	EG-Konf.		EAC
CCC EMV	UK CA Test Certificates	Confirmation	CE	U	EAC
	CA	Confirmation	Marine / Shipping		EAC
Ø	CA Test Certificates Special Test Certific-	Type Test Cert	Marine / Shipping		с.п.с (5)
Ø	CA Test Certificates Special Test Certific-	Type Test Cert	Marine / Shipping		LIIL
RCM	CA Test Certificates Special Test Certific-	Type Test Cert ates/Test Rep	Image: Content of the second secon		LIIL
other Confirmation	CA Test Certificates Special Test Certific- ate	Type Test Cert ates/Test Rep Railway Special Test Ce ate	tific- tort Environment trific- Environmental Con-		с.п.с (5)

Industry Mall (Online ordering system) https://mall.industry.siemens.com/mall/en/en/Catalog/product?mlfb=3RT1926-2FK11

Cax online generator

http://support.automation.siemens.com/WW/CAXorder/default.aspx?lang=en&mlfb=3RT1926-2FK11

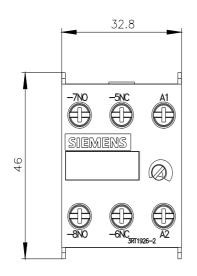
Service&Support (Manuals, Certificates, Characteristics, FAQs,...)

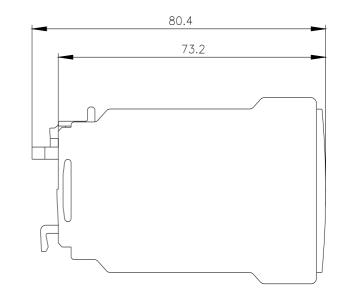
https://support.industry.siemens.com/cs/ww/en/ps/3RT1926-2FK11

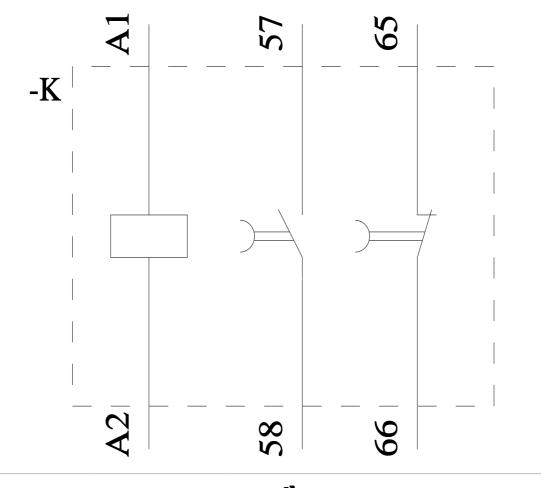
Image database (product images, 2D dimension drawings, 3D models, device circuit diagrams, EPLAN macros, ...) http://www.automation.siemens.com/bilddb/cax_de.aspx?mlfb=3RT1926-2FK11&lang=en

Characteristic: Derating

https://support.industry.siemens.com/cs/ww/en/ps/3RT1926-2FK11/manual







last modified:

6/3/2024 🖸

Mouser Electronics

Authorized Distributor

Click to View Pricing, Inventory, Delivery & Lifecycle Information:

Siemens:

3RT19262FK11