SIEMENS

Data sheet 3RT1926-2EJ31



solid-state time-delayed front-side auxiliary switch Time range 5...100 s, 24 V AC/DC, 1 NO contact, 1 NC contact ON delay, for 3RT1

product brand name	SIRIUS
product designation	auxiliary switch
design of the product	slow-operating
product type designation	3RT19
General technical data	
size of contactor can be combined company-specific	S6 S12
product component semi-conductor output	No
product extension required remote control	No
product extension optional remote control	No
insulation voltage for overvoltage category III according to IEC 60664 with degree of pollution 3 rated value	300 V
degree of pollution	3
surge voltage resistance rated value	4 000 V
shock resistance according to IEC 60068-2-27	11g / 15 ms
vibration resistance according to IEC 60068-2-6	10 55 Hz: 0.35 mm
mechanical service life (operating cycles) typical	10 000 000
electrical endurance (operating cycles) at AC-15 at 230 V typical	50 000
adjustable time	5 100 s
relative setting accuracy relating to full-scale value	15 %
recovery time	150 ms
reference code according to IEC 81346-2	К
active principle	electronic
relative repeat accuracy	1 %
Substance Prohibitance (Date)	07/01/2006
SVHC substance name	Lead - 7439-92-1
Weight	0.089 kg
Product Function	
product function star-delta circuit	No
Control circuit/ Control	
type of voltage of the control supply voltage	AC/DC
control supply voltage 1 at AC	
 at 50 Hz rated value 	24 V
at 60 Hz rated value	24 V
control supply voltage frequency 1	50 60 Hz
control supply voltage 1 at DC rated value	24 V
operating range factor control supply voltage rated value at DC	
• initial value	0.85
full-scale value	1.1
operating range factor control supply voltage rated value at	

AC at 50 Hz	
• initial value	0.85
• full-scale value	1.1
operating range factor control supply voltage rated value at AC at 60 Hz	
• initial value	0.85
• full-scale value	1.1
Switching Function	
switching function	
ON-delay	Yes
ON-delay/instantaneous contact	No
passing make contact	No
passing make contact/instantaneous contact	No
OFF delay	No
switching function	
 flashing symmetrically with interval start/instantaneous 	No
flashing symmetrically with interval start	No
flashing symmetrically with pulse start/instantaneous	No
flashing symmetrically with pulse start	No
flashing asymmetrically with interval start	No
flashing asymmetrically with pulse start	No
switching function	
constant clock cycle with pulse start	No
constant clock cycle with interval start	No
switching function	
variably clocked with pulse start	No
variably clocked with interval start	No
switching function	
star-delta circuit with delay time	No
star-delta circuit	No
switching function with control signal	
additive ON-delay	No
passing break contact	No
passing break contact/instantaneous	No
OFF delay	No
OFF delay/instantaneous	No
pulse delayed	No
pulse delayed/instantaneous	No
pulse-shaping	No
pulse-shapingpulse-shaping/instantaneous	No
additive ON-delay/instantaneous	No
ON-delay/OFF-delay	No
ON-delay/OFF-delay/instantaneous	No
passing make contact	No
passing make contact passing make contact/instantaneous contact	No
passing make contact/instantaneous contact switching function of interval relay with control signal	110
retrotriggerable with deactivated control signal signal/instantaneous contact	No
retrotriggerable with switched-on control signal	No
retrotriggerable with switched-on control signal/instantaneous contact	No
retriggerable with deactivated control signal	No
design of the control terminal non-floating	No
Short-circuit protection	
design of the fuse link for short-circuit protection of the auxiliary switch required	fuse gL/gG: 4 A
Auxiliary circuit	
number of NC contacts	
delayed switching	1
instantaneous contact	0
number of NO contacts	
delayed switching	1

- instantance is as -tt	0
• instantaneous contact	0
number of CO contacts	
delayed switching	0
instantaneous contact	0
operational current of auxiliary contacts at AC-15	
• maximum	3 A
operational current of auxiliary contacts as NC contact at	
AC-15	
• at 24 V	3 A
• at 250 V	3 A
operational current of auxiliary contacts as NO contact at AC-15	
• at 24 V	3 A
• at 250 V	3 A
operational current of auxiliary contacts at DC-13	
• at 24 V	1.A
• at 125 V	0.2 A
• at 250 V	0.1 A
	0.1 A
Inputs/ Outputs	
product function	Ti de la companya de
at the relay outputs switchover delayed/without delay	No
non-volatile	No
Electromagnetic compatibility	
EMC immunity according to IEC 61812-1	EN 61000-6-2
conducted interference	
 due to burst according to IEC 61000-4-4 	2 kV network connection / 1 kV control connection
 due to conductor-earth surge according to IEC 61000-4-5 	2 kV
 due to conductor-conductor surge according to IEC 	1 kV
61000-4-5	
field-based interference according to IEC 61000-4-3	10 V/m
electrostatic discharge according to IEC 61000-4-2	4 kV contact discharge / 8 kV air discharge
Safety related data	
category according to EN 954-1	none
	none
category according to EN 954-1	none IP20
category according to EN 954-1 Electrical Safety	
category according to EN 954-1 Electrical Safety protection class IP on the front according to IEC 60529	IP20
category according to EN 954-1 Electrical Safety protection class IP on the front according to IEC 60529 touch protection on the front according to IEC 60529	IP20 finger-safe, for vertical contact from the front
category according to EN 954-1 Electrical Safety protection class IP on the front according to IEC 60529 touch protection on the front according to IEC 60529 type of insulation	IP20 finger-safe, for vertical contact from the front
category according to EN 954-1 Electrical Safety protection class IP on the front according to IEC 60529 touch protection on the front according to IEC 60529 type of insulation Connections/ Terminals product component removable terminal for auxiliary and	IP20 finger-safe, for vertical contact from the front Basic insulation
category according to EN 954-1 Electrical Safety protection class IP on the front according to IEC 60529 touch protection on the front according to IEC 60529 type of insulation Connections/ Terminals product component removable terminal for auxiliary and control circuit	IP20 finger-safe, for vertical contact from the front Basic insulation No
category according to EN 954-1 Electrical Safety protection class IP on the front according to IEC 60529 touch protection on the front according to IEC 60529 type of insulation Connections/ Terminals product component removable terminal for auxiliary and control circuit type of electrical connection for auxiliary and control circuit	IP20 finger-safe, for vertical contact from the front Basic insulation No
category according to EN 954-1 Electrical Safety protection class IP on the front according to IEC 60529 touch protection on the front according to IEC 60529 type of insulation Connections/ Terminals product component removable terminal for auxiliary and control circuit type of electrical connection for auxiliary and control circuit type of connectable conductor cross-sections	IP20 finger-safe, for vertical contact from the front Basic insulation No screw-type terminals
category according to EN 954-1 Electrical Safety protection class IP on the front according to IEC 60529 touch protection on the front according to IEC 60529 type of insulation Connections/ Terminals product component removable terminal for auxiliary and control circuit type of electrical connection for auxiliary and control circuit type of connectable conductor cross-sections • solid	IP20 finger-safe, for vertical contact from the front Basic insulation No screw-type terminals 1x (0.5 4.0 mm²), 2x (0.5 2.5 mm²)
category according to EN 954-1 Electrical Safety protection class IP on the front according to IEC 60529 touch protection on the front according to IEC 60529 type of insulation Connections/ Terminals product component removable terminal for auxiliary and control circuit type of electrical connection for auxiliary and control circuit type of connectable conductor cross-sections	IP20 finger-safe, for vertical contact from the front Basic insulation No screw-type terminals 1x (0.5 4.0 mm²), 2x (0.5 2.5 mm²) 1x (0.5 2.5 mm²), 2x (0.5 1.5 mm²)
category according to EN 954-1 Electrical Safety protection class IP on the front according to IEC 60529 touch protection on the front according to IEC 60529 type of insulation Connections/ Terminals product component removable terminal for auxiliary and control circuit type of electrical connection for auxiliary and control circuit type of connectable conductor cross-sections	IP20 finger-safe, for vertical contact from the front Basic insulation No screw-type terminals 1x (0.5 4.0 mm²), 2x (0.5 2.5 mm²) 1x (0.5 2.5 mm²), 2x (0.5 1.5 mm²) 2x (20 14)
category according to EN 954-1 Electrical Safety protection class IP on the front according to IEC 60529 touch protection on the front according to IEC 60529 type of insulation Connections/ Terminals product component removable terminal for auxiliary and control circuit type of electrical connection for auxiliary and control circuit type of connectable conductor cross-sections	IP20 finger-safe, for vertical contact from the front Basic insulation No screw-type terminals 1x (0.5 4.0 mm²), 2x (0.5 2.5 mm²) 1x (0.5 2.5 mm²), 2x (0.5 1.5 mm²) 2x (20 14)
category according to EN 954-1 Electrical Safety protection class IP on the front according to IEC 60529 touch protection on the front according to IEC 60529 type of insulation Connections/ Terminals product component removable terminal for auxiliary and control circuit type of electrical connection for auxiliary and control circuit type of connectable conductor cross-sections • solid • finely stranded with core end processing • for AWG cables solid • for AWG cables stranded connectable conductor cross-section	IP20 finger-safe, for vertical contact from the front Basic insulation No screw-type terminals 1x (0.5 4.0 mm²), 2x (0.5 2.5 mm²) 1x (0.5 2.5 mm²), 2x (0.5 1.5 mm²) 2x (20 14)
category according to EN 954-1 Electrical Safety protection class IP on the front according to IEC 60529 touch protection on the front according to IEC 60529 type of insulation Connections/ Terminals product component removable terminal for auxiliary and control circuit type of electrical connection for auxiliary and control circuit type of connectable conductor cross-sections • solid • finely stranded with core end processing • for AWG cables solid • for AWG cables stranded connectable conductor cross-section • solid	IP20 finger-safe, for vertical contact from the front Basic insulation No screw-type terminals 1x (0.5 4.0 mm²), 2x (0.5 2.5 mm²) 1x (0.5 2.5 mm²), 2x (0.5 1.5 mm²) 2x (20 14) 2x (20 14)
category according to EN 954-1 Electrical Safety protection class IP on the front according to IEC 60529 touch protection on the front according to IEC 60529 type of insulation Connections/ Terminals product component removable terminal for auxiliary and control circuit type of electrical connection for auxiliary and control circuit type of connectable conductor cross-sections • solid • finely stranded with core end processing • for AWG cables solid • for AWG cables stranded connectable conductor cross-section • solid • finely stranded with core end processing AWG number as coded connectable conductor cross	IP20 finger-safe, for vertical contact from the front Basic insulation No screw-type terminals 1x (0.5 4.0 mm²), 2x (0.5 2.5 mm²) 1x (0.5 2.5 mm²), 2x (0.5 1.5 mm²) 2x (20 14) 2x (20 14)
category according to EN 954-1 Electrical Safety protection class IP on the front according to IEC 60529 touch protection on the front according to IEC 60529 type of insulation Connections/ Terminals product component removable terminal for auxiliary and control circuit type of electrical connection for auxiliary and control circuit type of connectable conductor cross-sections	IP20 finger-safe, for vertical contact from the front Basic insulation No screw-type terminals 1x (0.5 4.0 mm²), 2x (0.5 2.5 mm²) 1x (0.5 2.5 mm²), 2x (0.5 1.5 mm²) 2x (20 14) 2x (20 14) 0.5 4 m² 0.5 2.5 m²
category according to EN 954-1 Electrical Safety protection class IP on the front according to IEC 60529 touch protection on the front according to IEC 60529 type of insulation Connections/ Terminals product component removable terminal for auxiliary and control circuit type of electrical connection for auxiliary and control circuit type of connectable conductor cross-sections	IP20 finger-safe, for vertical contact from the front Basic insulation No screw-type terminals 1x (0.5 4.0 mm²), 2x (0.5 2.5 mm²) 1x (0.5 2.5 mm²), 2x (0.5 1.5 mm²) 2x (20 14) 2x (20 14) 0.5 4 m² 0.5 2.5 m²
category according to EN 954-1 Electrical Safety protection class IP on the front according to IEC 60529 touch protection on the front according to IEC 60529 type of insulation Connections/ Terminals product component removable terminal for auxiliary and control circuit type of electrical connection for auxiliary and control circuit type of connectable conductor cross-sections	IP20 finger-safe, for vertical contact from the front Basic insulation No screw-type terminals 1x (0.5 4.0 mm²), 2x (0.5 2.5 mm²) 1x (0.5 2.5 mm²), 2x (0.5 1.5 mm²) 2x (20 14) 2x (20 14) 0.5 4 m² 0.5 2.5 m² 18 14 18 14
category according to EN 954-1 Electrical Safety protection class IP on the front according to IEC 60529 touch protection on the front according to IEC 60529 type of insulation Connections/ Terminals product component removable terminal for auxiliary and control circuit type of electrical connection for auxiliary and control circuit type of connectable conductor cross-sections	IP20 finger-safe, for vertical contact from the front Basic insulation No screw-type terminals 1x (0.5 4.0 mm²), 2x (0.5 2.5 mm²) 1x (0.5 2.5 mm²), 2x (0.5 1.5 mm²) 2x (20 14) 2x (20 14) 0.5 4 m² 0.5 2.5 m² 18 14 18 14
category according to EN 954-1 Electrical Safety protection class IP on the front according to IEC 60529 touch protection on the front according to IEC 60529 type of insulation Connections/ Terminals product component removable terminal for auxiliary and control circuit type of electrical connection for auxiliary and control circuit type of connectable conductor cross-sections	IP20 finger-safe, for vertical contact from the front Basic insulation No screw-type terminals 1x (0.5 4.0 mm²), 2x (0.5 2.5 mm²) 1x (0.5 2.5 mm²), 2x (0.5 1.5 mm²) 2x (20 14) 2x (20 14) 0.5 4 m² 0.5 2.5 m² 18 14 18 14
category according to EN 954-1 Electrical Safety protection class IP on the front according to IEC 60529 touch protection on the front according to IEC 60529 type of insulation Connections/ Terminals product component removable terminal for auxiliary and control circuit type of electrical connection for auxiliary and control circuit type of connectable conductor cross-sections	IP20 finger-safe, for vertical contact from the front Basic insulation No screw-type terminals 1x (0.5 4.0 mm²), 2x (0.5 2.5 mm²) 1x (0.5 2.5 mm²), 2x (0.5 1.5 mm²) 2x (20 14) 2x (20 14) 0.5 4 m² 0.5 2.5 m² 18 14 18 14 any clip-on 46 mm
category according to EN 954-1 Electrical Safety protection class IP on the front according to IEC 60529 touch protection on the front according to IEC 60529 type of insulation Connections/ Terminals product component removable terminal for auxiliary and control circuit type of electrical connection for auxiliary and control circuit type of connectable conductor cross-sections • solid • finely stranded with core end processing • for AWG cables solid • for AWG cables stranded connectable conductor cross-section • solid • finely stranded with core end processing AWG number as coded connectable conductor cross section • solid • stranded Installation/ mounting/ dimensions mounting position fastening method height width	IP20 finger-safe, for vertical contact from the front Basic insulation No screw-type terminals 1x (0.5 4.0 mm²), 2x (0.5 2.5 mm²) 1x (0.5 2.5 mm²), 2x (0.5 1.5 mm²) 2x (20 14) 2x (20 14) 0.5 4 m² 0.5 2.5 m² 18 14 18 14 any clip-on 46 mm 33 mm
category according to EN 954-1 Electrical Safety protection class IP on the front according to IEC 60529 touch protection on the front according to IEC 60529 type of insulation Connections/ Terminals product component removable terminal for auxiliary and control circuit type of electrical connection for auxiliary and control circuit type of connectable conductor cross-sections	IP20 finger-safe, for vertical contact from the front Basic insulation No screw-type terminals 1x (0.5 4.0 mm²), 2x (0.5 2.5 mm²) 1x (0.5 2.5 mm²), 2x (0.5 1.5 mm²) 2x (20 14) 2x (20 14) 0.5 4 m² 0.5 2.5 m² 18 14 18 14 any clip-on 46 mm
category according to EN 954-1 Electrical Safety protection class IP on the front according to IEC 60529 touch protection on the front according to IEC 60529 type of insulation Connections/ Terminals product component removable terminal for auxiliary and control circuit type of electrical connection for auxiliary and control circuit type of connectable conductor cross-sections	IP20 finger-safe, for vertical contact from the front Basic insulation No screw-type terminals 1x (0.5 4.0 mm²), 2x (0.5 2.5 mm²) 1x (0.5 2.5 mm²), 2x (0.5 1.5 mm²) 2x (20 14) 2x (20 14) 0.5 4 m² 0.5 2.5 m² 18 14 18 14 any clip-on 46 mm 33 mm
category according to EN 954-1 Electrical Safety protection class IP on the front according to IEC 60529 touch protection on the front according to IEC 60529 type of insulation Connections/ Terminals product component removable terminal for auxiliary and control circuit type of electrical connection for auxiliary and control circuit type of connectable conductor cross-sections	IP20 finger-safe, for vertical contact from the front Basic insulation No screw-type terminals 1x (0.5 4.0 mm²), 2x (0.5 2.5 mm²) 1x (0.5 2.5 mm²), 2x (0.5 1.5 mm²) 2x (20 14) 2x (20 14) 0.5 4 m² 0.5 2.5 m² 18 14 18 14 any clip-on 46 mm 33 mm

— backwards	0 m	
— upwards	0 m	
— downwards	0 m	
— at the side	0 m	
 for grounded parts 		
— forwards	0 m	
— backwards	0 m	
— upwards	0 m	
— at the side	0 m	
— downwards	0 m	
 for live parts 		
— forwards	0 m	
— backwards	0 m	
— upwards	0 m	
— downwards	0 m	
— at the side	0 m	
Ambient conditions		
installation altitude at height above sea level maximum	2 000 m	
ambient temperature		
 during operation 	-25 +60 °C	
 during storage 	-40 +85 °C	
during transport	-40 +85 °C	
relative humidity during operation	15 95 %	
Approvals Certificates		

General Product Approval







Confirmation





EMV Test Certificates Marine / Shipping



Type Test Certificates/Test Report

Special Test Certificate







other Railway Environment

<u>Confirmation</u> <u>Miscellaneous</u> <u>Special Test Certific-ate</u> <u>Environmental Conate</u> <u>firmations</u>

Further information

Information on the packaging

https://support.industry.siemens.com/cs/ww/en/view/109813875

Information- and Downloadcenter (Catalogs, Brochures,...)

https://www.siemens.com/ic10

Industry Mall (Online ordering system)

https://mall.industry.siemens.com/mall/en/en/Catalog/product?mlfb=3RT1926-2EJ31

Cax online generator

 $\underline{\text{http://support.automation.siemens.com/WW/CAXorder/default.aspx?lang=en\&mlfb=3RT1926-2EJ31}$

 $Service \& Support \ (Manuals, \ Certificates, \ Characteristics, \ FAQs, ...)$

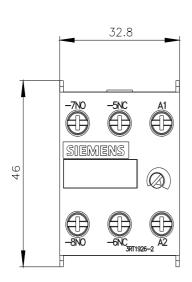
https://support.industry.siemens.com/cs/ww/en/ps/3RT1926-2EJ31

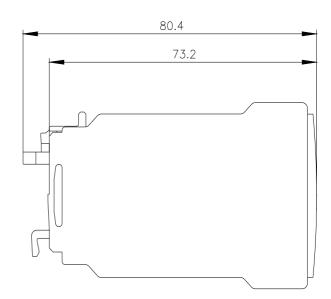
Image database (product images, 2D dimension drawings, 3D models, device circuit diagrams, EPLAN macros, ...)

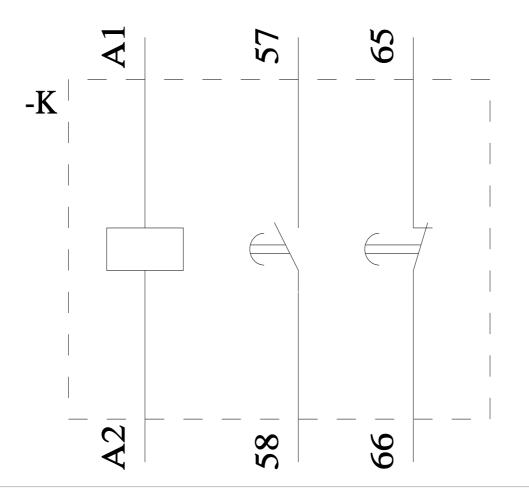
http://www.automation.siemens.com/bilddb/cax_de.aspx?mlfb=3RT1926-2EJ31&lang=en

Characteristic: Derating

https://support.industry.siemens.com/cs/ww/en/ps/3RT1926-2EJ31/manual

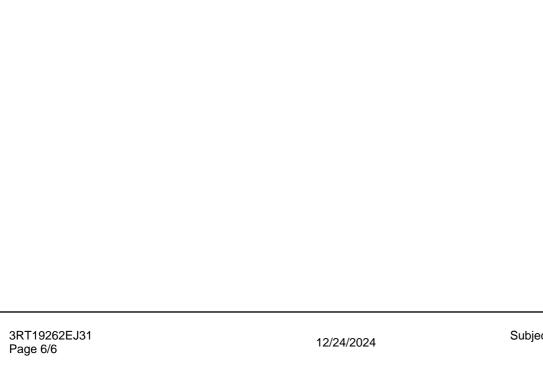






last modified:

6/3/2024



Mouser Electronics

Authorized Distributor

Click to View Pricing, Inventory, Delivery & Lifecycle Information:

Siemens:

3RT19262EJ31