SIEMENS

Data sheet 3RQ3065-2SM30



Output coupler Optocoupler 1 NO, Transistor, 24 V DC Output max. 30 V DC, 5 A short circuit-proof with M-0-A switch Spring-type terminal (push-in) Overall width 6.2 mm Thermal current 5A

product brand name	SIRIUS
product category	SIRIUS 3RQ3 coupling relays in slim design
product designation	Coupling relays with semiconductor output (not plug-in)
design of the product	Output coupling link
product type designation	3RQ3
General technical data	
display version LED	Yes
product feature protective coating on printed-circuit board	No
product component	
 relay output 	No
semi-conductor output	Yes
consumed active power	0.3 W
insulation voltage for overvoltage category III according to IEC 60664 with degree of pollution 3 rated value	50 V
surge voltage resistance rated value	2.5 kV
protection class IP	IP20
flammability class of enclosure material	UL94 V-0
shock resistance	
• according to IEC 60068-2-27	sinusoidal half-wave 15g / 11 ms
vibration resistance	
• according to IEC 60068-2-6	6 150 Hz: 2 g
switching frequency	100 Hz
thermal current	5 A
reference code according to IEC 81346-2	K
Substance Prohibitance (Date)	03/25/2015
Control circuit/ Control	
control supply voltage at DC	
rated value	11 30 V
operating range factor control supply voltage rated value at DC	
• initial value	1
full-scale value	1
minimum switching voltage when switching on	11 V
maximum switching voltage when switching off	5 V
ON-delay time	
at DC maximum	0.2 ms
OFF-delay time	0.3 ms
product component plug-in socket	No
Auxiliary circuit	
type of switching contact	NO contact
number of NO contacts for auxiliary contacts	1

Main circuit	Main circuit		
type of voltage	DC		
Inputs/ Outputs			
property of the output short-circuit proof	Yes		
switching voltage of the semiconductor output at DC	10 30 V		
ampacity of the semiconductor output at DC	5 mA 5 A		
Electromagnetic compatibility			
EMC emitted interference according to IEC 60947-1	ambience A (industrial sector)		
EMC immunity according to IEC 60947-1	corresponds to degree of severity 3		
conducted interference			
 due to burst according to IEC 61000-4-4 	2 kV		
 due to conductor-earth surge according to IEC 61000-4-5 	2 kV		
 due to conductor-conductor surge according to IEC 61000-4-5 	1 kV		
field-based interference according to IEC 61000-4-3	10 V/m		
electrostatic discharge according to IEC 61000-4-2	6 kV contact discharge / 8 kV air discharge		
Display			
display version as status display by LED	LED green		
Connections/ Terminals			
product function removable terminal	No		
type of electrical connection for auxiliary and control circuit	spring-loaded terminals (push-in)		
wire length			
at DC maximum	1 000 m		
type of connectable conductor cross-sections			
• solid	1x (0.25 2.5 mm²)		
 finely stranded with core end processing 	1x (0.25 1.5 mm²)		
 finely stranded without core end processing 	1x (0.25 2.5 mm²)		
 for AWG cables solid 	1 x (20 14)		
for AWG cables stranded	1x (20 14)		
connectable conductor cross-section	0.05 0.5		
solid finally attended with page and propagating.	0.25 2.5 mm ²		
finely stranded with core end processing	0.25 1.5 mm²		
finely stranded without core end processing AWG number as coded connectable conductor cross	0.25 2.5 mm²		
section			
• solid	20 14		
• stranded	20 14		
Installation/ mounting/ dimensions			
mounting position	any		
fastening method	snap-on mounting		
height	93 mm		
width	6.2 mm		
depth	75 mm		
required spacing			
with side-by-side mounting forwards	0 mm		
— forwards — backwards	0 mm		
— packwards — upwards	0 mm		
— downwards	0 mm		
— at the side	0 mm		
for grounded parts			
— forwards	0 mm		
— backwards	0 mm		
— upwards	0 mm		
— at the side	0 mm		
— downwards	0 mm		
• for live parts			
— forwards	0 mm		
— backwards	0 mm		
— upwards	0 mm		
— downwards	0 mm		

— at the side	0 mm	
Ambient conditions		
installation altitude at height above sea level maximum	2 000 m	
ambient temperature		
 during operation 	-25 +60 °C	
during storage	-40 +85 °C	
during transport	-40 +85 °C	
relative humidity during operation	10 95 %	

Certificates/ approvals

General Product Approval EMC Declaration of Conformity



Confirmation









Declaration of Conformity

Test Certificates

Marine / Shipping

other



Type Test Certificates/Test Report



Confirmation

Further information

Siemens has decided to exit the Russian market (see here).

https://press.siemens.com/global/en/pressrelease/siemens-wind-down-russian-business

Siemens is working on the renewal of the current EAC certificates.

Please contact your local Siemens office on the status of validity of the EAC certification if you intend to import or offer to supply these products to an EAC relevant market (other than the sanctioned EAEU member states Russia or Belarus).

Information on the packaging

https://support.industry.siemens.com/cs/ww/en/view/109813875

Information- and Downloadcenter (Catalogs, Brochures,...)

https://www.siemens.com/ic10

Industry Mall (Online ordering system)

https://mall.industry.siemens.com/mall/en/en/Catalog/product?mlfb=3RQ3065-2SM30

Cax online generator

http://support.automation.siemens.com/WW/CAXorder/default.aspx?lang=en&mlfb=3RQ3065-2SM30

Service&Support (Manuals, Certificates, Characteristics, FAQs,...)

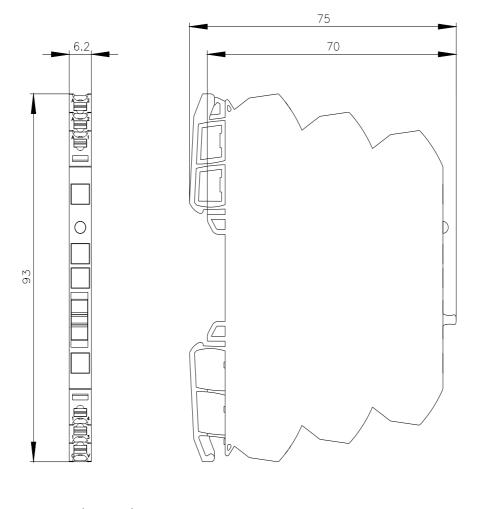
https://support.industry.siemens.com/cs/ww/en/ps/3RQ3065-2SM30

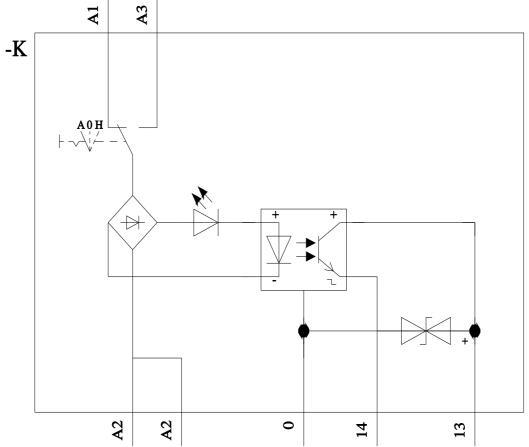
Image database (product images, 2D dimension drawings, 3D models, device circuit diagrams, EPLAN macros, ...)

http://www.automation.siemens.com/bilddb/cax_de.aspx?mlfb=3RQ3065-2SM30&lang=en


Characteristic: Derating

https://support.industry.siemens.com/cs/ww/en/ps/3RQ3065-2SM30/manual





last modified: 6/30/2023 🖸



Mouser Electronics

Authorized Distributor

Click to View Pricing, Inventory, Delivery & Lifecycle Information:

Siemens:

3RQ30652SM30