## **SIEMENS**

Data sheet 3RQ3052-2SM30



Output coupler Optocoupler 1 NO, Transistor, 24 V DC Output max. 30 V DC, 2 A short circuit-proof Spring-type terminal (push-in) Overall width 6.2 mm Thermal current 2A

product brand name	SIRIUS
product category	SIRIUS 3RQ3 coupling relays in slim design
product designation	Coupling relays with semiconductor output (not plug-in)
design of the product	Output coupling link
product type designation	3RQ3
General technical data	
display version LED	Yes
product feature protective coating on printed-circuit board	No
product component	
<ul> <li>relay output</li> </ul>	No
semi-conductor output	Yes
consumed active power	0.3 W
insulation voltage for overvoltage category III according to IEC 60664 with degree of pollution 3 rated value	50 V
surge voltage resistance rated value	2.5 kV
protection class IP	IP20
flammability class of enclosure material	UL94 V-0
shock resistance	
• according to IEC 60068-2-27	sinusoidal half-wave 15g / 11 ms
vibration resistance	
• according to IEC 60068-2-6	6 150 Hz: 2 g
switching frequency	100 Hz
thermal current	2 A
reference code according to IEC 81346-2	K
Substance Prohibitance (Date)	03/25/2015
Control circuit/ Control	
control supply voltage at DC	
rated value	11 30 V
operating range factor control supply voltage rated value at DC	
• initial value	1
• full-scale value	1
minimum switching voltage when switching on	11 V
maximum switching voltage when switching off	5 V
ON-delay time	
at DC maximum	0.2 ms
OFF-delay time	0.3 ms
product component plug-in socket	No
Auxiliary circuit	
type of switching contact	NO contact
number of NO contacts for auxiliary contacts	1

Main circuit		
type of voltage	DC	
Inputs/ Outputs		
property of the output short-circuit proof	Yes	
switching voltage of the semiconductor output at DC	10 30 V	
ampacity of the semiconductor output at DC	5 mA 2 A	
Electromagnetic compatibility		
EMC emitted interference according to IEC 60947-1	ambience A (industrial sector)	
EMC immunity according to IEC 60947-1	corresponds to degree of severity 3	
conducted interference		
<ul> <li>due to burst according to IEC 61000-4-4</li> </ul>	2 kV	
<ul> <li>due to conductor-earth surge according to IEC 61000-4-5</li> </ul>	2 kV	
<ul> <li>due to conductor-conductor surge according to IEC 61000-4-5</li> </ul>	1 kV	
field-based interference according to IEC 61000-4-3	10 V/m	
electrostatic discharge according to IEC 61000-4-2	6 kV contact discharge / 8 kV air discharge	
Display	, , ,	
display version as status display by LED	LED green	
Connections/ Terminals		
product function removable terminal	No	
type of electrical connection for auxiliary and control circuit	spring-loaded terminals (push-in)	
wire length		
at DC maximum	1 000 m	
type of connectable conductor cross-sections		
• solid	1x (0.25 2.5 mm²)	
<ul> <li>finely stranded with core end processing</li> </ul>	1x (0.25 1.5 mm²)	
<ul> <li>finely stranded without core end processing</li> </ul>	1x (0.25 2.5 mm²)	
<ul> <li>for AWG cables solid</li> </ul>	1 x (20 14)	
for AWG cables stranded	1x (20 14)	
connectable conductor cross-section		
• solid	0.25 2.5 mm <sup>2</sup>	
finely stranded with core end processing	0.25 1.5 mm <sup>2</sup>	
finely stranded without core end processing	0.25 2.5 mm²	
AWG number as coded connectable conductor cross section		
• solid	20 14	
• stranded	20 14	
Installation/ mounting/ dimensions		
mounting position	any	
fastening method	snap-on mounting	
height	93 mm	
width	6.2 mm	
depth	72.5 mm	
required spacing		
with side-by-side mounting		
— forwards	0 mm	
— backwards	0 mm	
— upwards	0 mm	
— downwards	0 mm	
— at the side	0 mm	
• for grounded parts		
— forwards	0 mm	
— backwards	0 mm	
— upwards	0 mm	
— at the side	0 mm	
<ul><li>— downwards</li><li>● for live parts</li></ul>	0 mm	
for live parts     — forwards	0 mm	
— lorwards — backwards	0 mm	
— packwards — upwards	0 mm	
— downwards	0 mm	
— downwards	V IIIII	

— at the side	0 mm
Ambient conditions	
installation altitude at height above sea level maximum	2 000 m
ambient temperature	
<ul> <li>during operation</li> </ul>	-25 +60 °C
<ul> <li>during storage</li> </ul>	-40 +85 °C
during transport	-40 +85 °C
relative humidity during operation	10 95 %

Certificates/ approvals

General Product Approval

EMC

Declaration of Conformity



Confirmation



EAC





Declaration of Conformity

**Test Certificates** 

Marine / Shipping

other



Type Test Certificates/Test Report



Confirmation

## Further information

Siemens has decided to exit the Russian market (see here).

https://press.siemens.com/global/en/pressrelease/siemens-wind-down-russian-business

Siemens is working on the renewal of the current EAC certificates.

Please contact your local Siemens office on the status of validity of the EAC certification if you intend to import or offer to supply these products to an EAC relevant market (other than the sanctioned EAEU member states Russia or Belarus).

Information on the packaging

https://support.industry.siemens.com/cs/ww/en/view/109813875

Information- and Downloadcenter (Catalogs, Brochures,...)

https://www.siemens.com/ic10

Industry Mall (Online ordering system)

https://mall.industry.siemens.com/mall/en/en/Catalog/product?mlfb=3RQ3052-2SM30

Cax online generator

http://support.automation.siemens.com/WW/CAXorder/default.aspx?lang=en&mlfb=3RQ3052-2SM30

 $Service \& Support \ (Manuals, \ Certificates, \ Characteristics, \ FAQs, ...)$ 

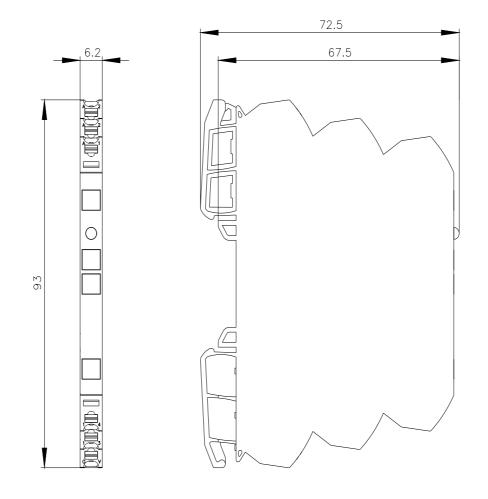
https://support.industry.siemens.com/cs/ww/en/ps/3RQ3052-2SM30

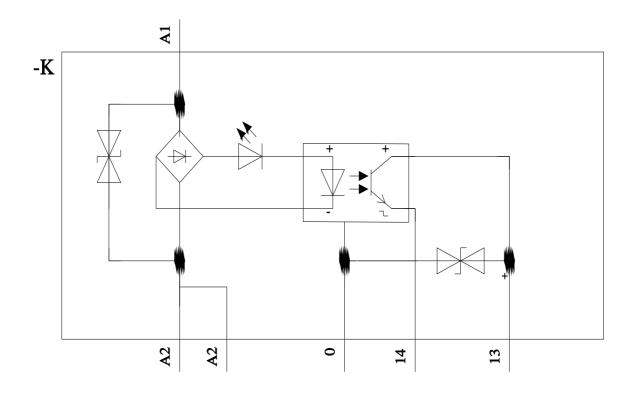
Image database (product images, 2D dimension drawings, 3D models, device circuit diagrams, EPLAN macros, ...)

http://www.automation.siemens.com/bilddb/cax\_de.aspx?mlfb=3RQ3052-2SM30&lang=en


**Characteristic: Derating** 

https://support.industry.siemens.com/cs/ww/en/ps/3RQ3052-2SM30/manual





last modified: 6/30/2023 🖸



## **Mouser Electronics**

**Authorized Distributor** 

Click to View Pricing, Inventory, Delivery & Lifecycle Information:

Siemens:

3RQ30522SM30