## **SIEMENS**

Data sheet 3RQ1000-2HW00



Positively driven coupling relay in industrial enclosure 2 NO contacts / 2 NC contacts 24 V to 240 V AC/DC SIL 2 / PL c Spring-type terminals (push-in)

product brand name	SIRIUS
product designation	force-guided coupling relay
product type designation	3RQ1
General technical data	
product feature protective coating on printed-circuit board	No
consumed active power	2.3 W
insulation voltage for overvoltage category III according to IEC 60664 with degree of pollution 3 rated value	300 V
degree of pollution	3
surge voltage resistance rated value	4 kV
shock resistance	
• according to IEC 60068-2-27	11g / 15 ms
vibration resistance	
• according to IEC 60068-2-6	10 55 Hz: 0.35 mm
operating frequency maximum	360 1/h
switching behavior	monostable
mechanical service life (operating cycles) typical	10 000 000
thermal current of the switching element with contacts maximum	5 A
reference code according to IEC 81346-2	K
Substance Prohibitance (Date)	05/31/2018
SVHC substance name	Lead - 7439-92-1 Lead monoxide (lead oxide) - 1317-36-8 2,2',6,6'-tetrabromo-4,4'-isopropylidenediphenol - 79-94-7 2-methyl-1-(4-methylthiophenyl)-2-morpholinopropan-1-one - 71868-10-5 6,6'-di-tert-butyl-2,2'-methylenedi-p-cresol - 119-47-1 4,4'-isopropylidenediphenol (Bisphenol A, BPA) - 80-05-7
Weight	0.179 kg
Product Function	
suitability for operation device connector 3ZY12	No
Control circuit/ Control	
control supply voltage 1 at AC	
• at 50 Hz	24 240 V
● at 60 Hz	24 240 V
control supply voltage 1 at DC	24 240 V
operating range factor control supply voltage rated value at DC	
initial value	0.7
full-scale value	1.1
operating range factor control supply voltage rated value at AC at 50 Hz	
• initial value	0.85
• full-scale value	1.1

operating range factor control supply voltage rated value at	
AC at 60 Hz	0.05
• initial value	0.85
full-scale value	1.1
ON-delay time	
at AC maximum	50 ms
at DC maximum	50 ms
OFF-delay time maximum	60 ms
Switching Function	
design of the switching function	NC contact and NO contact
Mechanical data	
product component plug-in socket	No
Short-circuit protection	
design of the fuse link for short-circuit protection of the auxiliary switch required	fuse gL/gG: 6 A
Auxiliary circuit	
material of switching contacts	AgSnO2 + Au flash
number of NC contacts for auxiliary contacts	2
number of NO contacts for auxiliary contacts	2
number of CO contacts for auxiliary contacts	0
type of voltage	AC/DC
Inputs/ Outputs	
output current minimum	10 mA
ampacity of the output relay at AC-15	
• at 250 V at 50/60 Hz	1.5 A
ampacity of the output relay at DC-13	
• at 24 V	1 A
• at 125 V	0.2 A
• at 250 V	0.1 A
Electromagnetic compatibility	
EMC emitted interference according to IEC 60947-1	ambience A (industrial sector)
EMC immunity according to IEC 60947-1	corresponds to degree of severity 3
conducted interference	
due to burst according to IEC 61000-4-4	2 kV
due to conductor-earth surge according to IEC 61000-4-5	2 kV (line to ground)
due to conductor-conductor surge according to IEC	1 kV (line to line)
61000-4-5	
field-based interference according to IEC 61000-4-3	10 V/m
electrostatic discharge according to IEC 61000-4-2	4 kV contact discharging, 8 kV air discharging
Display	
product component LED	Yes
Safety related data	
product function	
<ul> <li>positively driven operation according to IEC 60947-5-1</li> </ul>	Yes
suitability for use	
safety-related switching on	No
safety-related switching OFF	Yes
safe state	safe shutdown
test wear-related service life necessary	Yes
stop category according to IEC 60204-1	0
MTTFd	470 a
IEC 62061	
Safety Integrity Level (SIL)	
<ul> <li>according to IEC 62061</li> </ul>	2
according to IEC 62061  ISO 13849	2
ISO 13849	2 C
ISO 13849 performance level (PL) according to ISO 13849-1	
ISO 13849 performance level (PL) according to ISO 13849-1 category according to ISO 13849-1	С
performance level (PL) according to ISO 13849-1 category according to ISO 13849-1 device type according to ISO 13849-1	c 1 1
performance level (PL) according to ISO 13849-1 category according to ISO 13849-1 device type according to ISO 13849-1 overdimensioning according to ISO 13849-2 necessary	c 1
performance level (PL) according to ISO 13849-1 category according to ISO 13849-1 device type according to ISO 13849-1	c 1 1

safety device type according to IEC 61508-2	Type A	
PFHD with high demand rate according to IEC 61508	6E-7 1/h	
PFDavg with low demand rate according to IEC 61508	0.002	
Safe failure fraction (SFF)	85 %	
hardware fault tolerance according to IEC 61508	0	
T1 value of service life according to IEC 61508	20 a	
Connections/ Terminals		
product component removable terminal for auxiliary and control circuit	Yes	
type of electrical connection	spring-loaded terminal (push-in)	
wire length at DC maximum	2 000 m	
type of connectable conductor cross-sections		
• solid	0.5 4 mm²	
<ul> <li>finely stranded with core end processing</li> </ul>	0.5 2.5 mm <sup>2</sup>	
for AWG cables solid	20 12	
connectable conductor cross-section		
• solid	0.5 4 mm²	
<ul> <li>finely stranded with core end processing maximum</li> </ul>	2.5 mm²	
<ul> <li>finely stranded without core end processing minimum</li> </ul>	0.5 mm²	
AWG number as coded connectable conductor cross section		
• solid	12 20	
stranded	12 20	
stripped length of the cable for auxiliary and control contacts	10 mm	
Installation/ mounting/ dimensions		
mounting position	any	
fastening method	screw and snap-on mounting onto 35 mm DIN rail	
height	100 mm	
width	22.5 mm	
depth	90 mm	
Ambient conditions		
installation altitude at height above sea level maximum	2 000 m	
ambient temperature		
during operation	-25 +60 °C	
during storage	-40 +80 °C	
during transport	-40 +80 °C	
relative humidity during operation	10 95 %	
Approvals Certificates		

## General Product Approval













EMV Marine / Shipping other Railway Environment





Confirmation

Confirmation

Environmental Confirmations

## Further information

Information on the packaging

https://support.industry.siemens.com/cs/ww/en/view/109813875

Information- and Downloadcenter (Catalogs, Brochures,...)

https://www.siemens.com/ic10

Industry Mall (Online ordering system)

https://mall.industry.siemens.com/mall/en/en/Catalog/product?mlfb=3RQ1000-2HW00

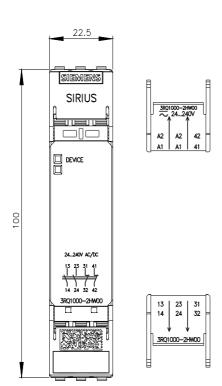
Cax online generator

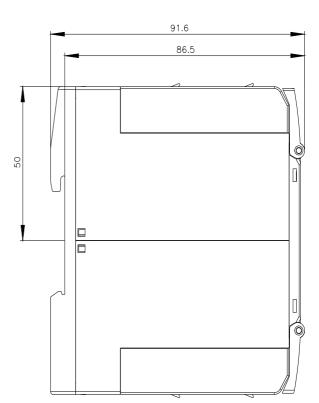
 $\underline{\text{http://support.automation.siemens.com/WW/CAXorder/default.aspx?lang=en\&mlfb=3RQ1000-2HW00}\\$ 

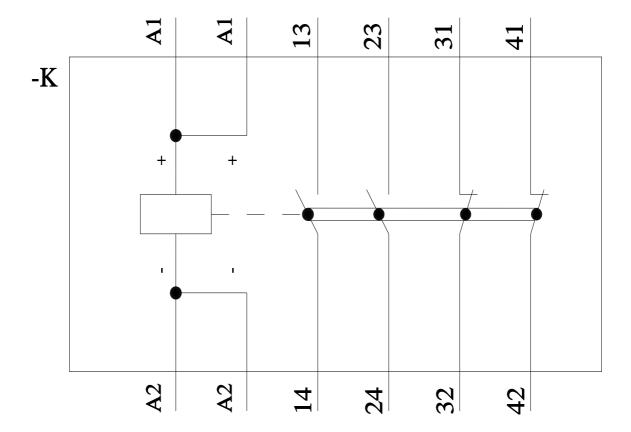
Service&Support (Manuals, Certificates, Characteristics, FAQs,...) https://support.industry.siemens.com/cs/ww/en/ps/3RQ1000-2HW00

Characteristic: Derating

https://support.industry.siemens.com/cs/ww/en/ps/3RQ1000-2HW00/manual







last modified: 4/1/2025 🖸

## **Mouser Electronics**

**Authorized Distributor** 

Click to View Pricing, Inventory, Delivery & Lifecycle Information:

Siemens:

3RQ10002HW00