## **SIEMENS**

Data sheet 3RP2574-1NW30



Timing relay, electronic with star-delta (wye-delta) function 1 NO delayed 1 NO instantaneous 1 time range, 1...20 s 12-240 V AC/DC at 50/60 Hz AC screw terminal

product brand name	SIRIUS
product designation	timing relay
design of the product	Star-delta (wye-delta) function
product type designation	3RP25
General technical data	
product component	
<ul> <li>relay output</li> </ul>	Yes
• semi-conductor output	No
product extension required remote control	No
product extension optional remote control	No
power loss [W] maximum	2 W
insulation voltage for overvoltage category III according to IEC 60664 with degree of pollution 3 rated value	300 V
test voltage for isolation test	2.5 kV
degree of pollution	3
surge voltage resistance rated value	4 000 V
protection class IP	IP20
shock resistance according to IEC 60068-2-27	11g / 15 ms
vibration resistance according to IEC 60068-2-6	10 55 Hz / 0.35 mm
mechanical service life (operating cycles) typical	10 000 000
electrical endurance (operating cycles) at AC-15 at 230 V typical	100 000
adjustable time	1 20 s
relative setting accuracy relating to full-scale value	5 %; +/-
thermal current	5 A
recovery time	250 ms
reference code according to IEC 81346-2	К
relative repeat accuracy	1 %; +/-
influence of the surrounding temperature	1% in the whole temperature range to the set runtime
power supply influence	1% in the whole voltage range to the set runtime
Substance Prohibitance (Date)	09/12/2014
SVHC substance name	Blei - 7439-92-1 Bleimonoxid (Bleioxid) - 1317-36-8 2-Methyl-1-(4-methylthiophenyl)-2-morpho - 71868-10-5
Control circuit/ Control	
type of voltage of the control supply voltage	AC/DC
control supply voltage 1 at AC	
● at 50 Hz	12 240 V
• at 60 Hz	12 240 V
control supply voltage frequency 1	50 60 Hz
control supply voltage 1	

• at DC	12 240 V
operating range factor control supply voltage rated value at DC	
• initial value	0.8
full-scale value	1.1
operating range factor control supply voltage rated value at	6.1
AC at 50 Hz	
initial value	0.8
full-scale value	1.1
operating range factor control supply voltage rated value at	
AC at 60 Hz	
initial value	0.8
full-scale value	1.1
inrush current peak	
• at 24 V	0.5 A
• at 240 V	5 A
duration of inrush current peak	
• at 24 V	0.4 ms
● at 240 V	0.5 ms
Switching Function	
switching function	
<ul> <li>ON-delay</li> </ul>	No
<ul> <li>ON-delay/instantaneous contact</li> </ul>	No
<ul> <li>passing make contact</li> </ul>	No
<ul> <li>passing make contact/instantaneous contact</li> </ul>	No
OFF delay	No
switching function	
• flashing symmetrically with interval start/instantaneous	No
<ul> <li>flashing symmetrically with interval start</li> </ul>	No
<ul> <li>flashing symmetrically with pulse start/instantaneous</li> </ul>	No
<ul> <li>flashing symmetrically with pulse start</li> </ul>	No
<ul> <li>flashing asymmetrically with interval start</li> </ul>	No
<ul> <li>flashing asymmetrically with pulse start</li> </ul>	No
switching function	
<ul> <li>star-delta circuit with delay time</li> </ul>	No
star-delta circuit	Yes
switching function with control signal	
<ul> <li>additive ON-delay</li> </ul>	No
<ul> <li>passing break contact</li> </ul>	No
<ul> <li>passing break contact/instantaneous</li> </ul>	No
OFF delay	No
OFF delay/instantaneous	No
pulse delayed	No
pulse delayed/instantaneous	No
• pulse-shaping	No
pulse-shaping/instantaneous	No
additive ON-delay/instantaneous	No
ON-delay/OFF-delay/instantaneous	No
passing make contact	No
passing make contact/instantaneous contact	No
switching function of interval relay with control signal	
retrotriggerable with deactivated control	No
signal/instantaneous contact	
<ul> <li>retrotriggerable with switched-on control signal</li> </ul>	No
• retrotriggerable with switched-on control	No
signal/instantaneous contact	No
retriggerable with deactivated control signal	No
Short-circuit protection	
design of the fuse link for short-circuit protection of the auxiliary switch required	fuse gL/gG: 4 A
Auxiliary circuit	
material of switching contacts	AgSnO2
	/ Igonoz

number of NC contacts	
<ul> <li>delayed switching</li> </ul>	0
instantaneous contact	0
number of NO contacts	
<ul> <li>delayed switching</li> </ul>	1
• instantaneous contact	1
number of CO contacts	
delayed switching	0
• instantaneous contact	0
operational current of auxiliary contacts at AC-15	
● at 24 V	3 A
● at 250 V	3 A
operational current of auxiliary contacts at DC-13	
● at 24 V	1 A
• at 125 V	0.2 A
● at 250 V	0.1 A
operating frequency with 3RT2 contactor maximum	5 000 1/h
contact reliability of auxiliary contacts	one incorrect switching operation of 100 million switching operations (17 V, 5
	mA)
contact rating of auxiliary contacts according to UL	R300 / B300
switching capacity current with inductive load	0.01 3 A
Inputs/ Outputs	
product function	
at the relay outputs switchover delayed/without delay	No
non-volatile	No
Electromagnetic compatibility	
EMC emitted interference according to IEC 61812-1	ambience A (industrial sector)
EMC immunity according to IEC 61812-1	corresponds to degree of severity 3
conducted interference	corresponds to degree or severity o
due to burst according to IEC 61000-4-4	2 kV network connection / 1 kV control connection
	2 kV
due to conductor-earth surge according to IEC 61000-4-5      due to conductor conductor according to IEC.	
<ul> <li>due to conductor-conductor surge according to IEC 61000-4-5</li> </ul>	1 kV
field-based interference according to IEC 61000-4-3	10 V/m
electrostatic discharge according to IEC 61000-4-2	4 kV contact discharge / 8 kV air discharge
Safety related data	3.
protection class IP on the front according to IEC 60529	IP20
type of insulation	Basic insulation
category according to EN 954-1	none
Connections/ Terminals	Tione
	Yes
product component removable terminal for auxiliary and control circuit	165
type of electrical connection for auxiliary and control circuit	screw-type terminals
type of connectable conductor cross-sections	
• solid	1x (0.5 4.0 mm²), 2x (0.5 2.5 mm²)
finely stranded with core end processing	1x (0.5 4 mm²), 2x (0.5 2.5 mm²)
for AWG cables solid	1x (20 12), 2x (20 14)
• for AWG cables stranded	1x (20 12), 2x (20 14) 1x (20 12), 2x (20 14)
connectable conductor cross-section	1A (20 12), 2A (20 17)
solid	0.5 4 mm²
	0.5 4 mm²
finely stranded with core end processing  AWG number as coded connectable conductor cross	V.J 4 IIIII
AWG number as coded connectable conductor cross section	
• solid	20 12
stranded	20 14
tightening torque	0.6 0.8 N·m
design of the thread of the connection screw	M3
Installation/ mounting/ dimensions	
	any
mounting position	any
mounting position fastening method	screw and snap-on mounting onto 35 mm DIN rail
mounting position	

depth	90 mm	
required spacing		
<ul> <li>with side-by-side mounting</li> </ul>		
— forwards	0 mm	
— backwards	0 mm	
— upwards	0 mm	
— downwards	0 mm	
— at the side	0 mm	
<ul> <li>for grounded parts</li> </ul>		
— forwards	0 mm	
— backwards	0 mm	
— upwards	0 mm	
— at the side	0 mm	
— downwards	0 mm	
for live parts		
— forwards	0 mm	
— backwards	0 mm	
— upwards	0 mm	
— downwards	0 mm	
— at the side	0 mm	
Ambient conditions		
installation altitude at height above sea level maximum	2 000 m	
ambient temperature		
during operation	-25 +60 °C	
during storage	-40 +85 °C	
during transport	-40 +85 °C	
relative humidity during operation	10 95 %	
Certificates/ approvals		
General Product Approval		EMC



Confirmation









**Declaration of Conformity** 

**Test Certificates** 

Marine / Shipping





Type Test Certificates/Test Report







Marine / Shipping

other







Confirmation

## Further information

Siemens has decided to exit the Russian market (see here).

https://press.siemens.com/global/en/pressrelease/siemens-wind-down-russian-business

Siemens is working on the renewal of the current EAC certificates.

Please contact your local Siemens office on the status of validity of the EAC certification if you intend to import or offer to supply these products to an EAC relevant market (other than the sanctioned EAEU member states Russia or Belarus).

Information on the packaging

https://support.industry.siemens.com/cs/ww/en/view/109813875

Information- and Downloadcenter (Catalogs, Brochures,...)

https://www.siemens.com/ic10

Industry Mall (Online ordering system)

https://mall.industry.siemens.com/mall/en/en/Catalog/product?mlfb=3RP2574-1NW30

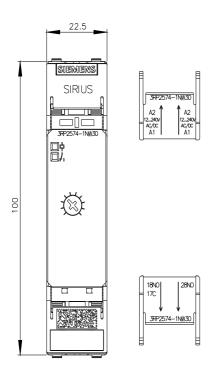
Cax online generator

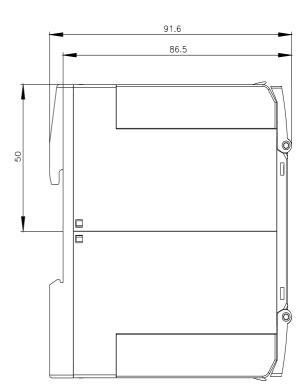
http://support.automation.siemens.com/WW/CAXorder/default.aspx?lang=en&mlfb=3RP2574-1NW30

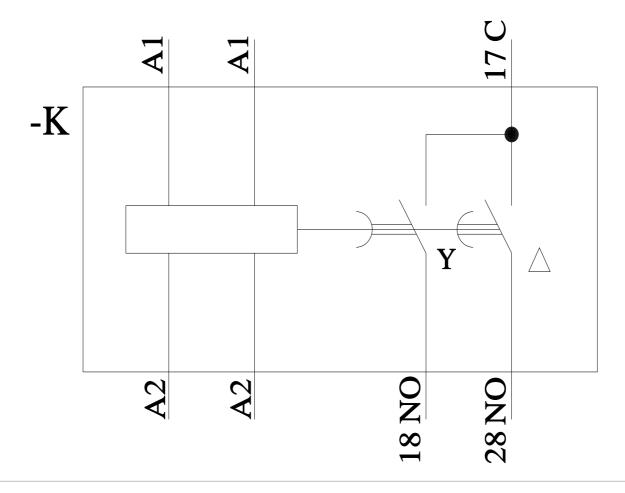
https://support.industry.siemens.com/cs/ww/en/ps/3RP2574-1NW30

Image database (product images, 2D dimension drawings, 3D models, device circuit diagrams, EPLAN macros, ...) http://www.automation.siemens.com/bilddb/cax\_de.aspx?mlfb=3RP2574-1NW30&lang=en

Characteristic: Derating
https://support.industry.siemens.com/cs/ww/en/ps/3RP2574-1NW30/manual







last modified: 8/7/2023 🖸

## **Mouser Electronics**

**Authorized Distributor** 

Click to View Pricing, Inventory, Delivery & Lifecycle Information:

Siemens:

3RP25741NW30