SIEMENS

Data sheet 3RP2525-2BB30



Timing relay, electronic on-delay 2 change-over contacts, 7 time ranges 0.05 s...100 h 24 V AC/DC at 50/60 Hz AC with LED, Spring-type terminal (Push-In)

product brand name	SIRIUS	
product designation	timing relay	
design of the product	slow-operating	
product type designation	3RP25	
General technical data		
product component		
 relay output 	Yes	
 semi-conductor output 	No	
product extension required remote control	No	
product extension optional remote control	No	
power loss [W] maximum	2 W	
insulation voltage for overvoltage category III according to IEC 60664 with degree of pollution 3 rated value	300 V	
test voltage for isolation test	2.5 kV	
degree of pollution	3	
surge voltage resistance rated value	4 000 V	
protection class IP	IP20	
shock resistance according to IEC 60068-2-27	11g / 15 ms	
vibration resistance according to IEC 60068-2-6	10 55 Hz / 0.35 mm	
mechanical service life (operating cycles) typical	10 000 000	
electrical endurance (operating cycles) at AC-15 at 230 V typical	100 000	
adjustable time	0.05 s 100 h	
relative setting accuracy relating to full-scale value	5 %; +/-	
thermal current	5 A	
recovery time	150 ms	
reference code according to IEC 81346-2	К	
relative repeat accuracy	1 %; +/-	
influence of the surrounding temperature	1% in the whole temperature range to the set runtime	
power supply influence	1% in the whole voltage range to the set runtime	
Substance Prohibitance (Date)	09/12/2014	
SVHC substance name	Blei - 7439-92-1 Bleimonoxid (Bleioxid) - 1317-36-8	
Control circuit/ Control		
type of voltage of the control supply voltage	AC/DC	
control supply voltage 1 at AC		
• at 50 Hz rated value	24 V	
at 60 Hz rated value	24 V	
control supply voltage frequency 1	50 60 Hz	
control supply voltage 1		
at DC rated value	24 V	

operating range factor control supply voltage rated value at DC	
• initial value	0.85
• full-scale value	1.1
operating range factor control supply voltage rated value at AC at 50 Hz	
• initial value	0.85
• full-scale value	1.1
operating range factor control supply voltage rated value at AC at 60 Hz	
initial value	0.85
full-scale value	1.1
inrush current peak	
• at 24 V	2 A
duration of inrush current peak	
• at 24 V	1 ms
Switching Function	
switching function	
ON-delay	Yes
 ON-delay/instantaneous contact 	No
passing make contact	No
 passing make contact/instantaneous contact 	No
OFF delay	No
switching function	
 flashing symmetrically with interval start/instantaneous 	No
 flashing symmetrically with interval start 	No
 flashing symmetrically with pulse start/instantaneous 	No
 flashing symmetrically with pulse start 	No
 flashing asymmetrically with interval start 	No
flashing asymmetrically with pulse start	No
switching function	
 star-delta circuit with delay time 	No
star-delta circuit	No
switching function with control signal	
 additive ON-delay 	No
 passing break contact 	No
 passing break contact/instantaneous 	No
OFF delay	No
OFF delay/instantaneous	No
pulse delayed	No
pulse delayed/instantaneous	No
• pulse-shaping	No
pulse-shaping/instantaneous	No
additive ON-delay/instantaneous	No
ON-delay/OFF-delay/instantaneous	No
passing make contact	No
passing make contact/instantaneous contact	No
switching function of interval relay with control signal	N
 retrotriggerable with deactivated control signal/instantaneous contact 	No
 retrotriggerable with switched-on control signal 	No
 retrotriggerable with switched-on control 	No
signal/instantaneous contact	
retriggerable with deactivated control signal	No
Short-circuit protection	
design of the fuse link for short-circuit protection of the auxiliary switch required	fuse gL/gG: 4 A
Auxiliary circuit	
material of switching contacts	AgSnO2
number of NC contacts	
 delayed switching 	0
• instantaneous contact	0

number of NO contacts	
delayed switching	0
• instantaneous contact	0
number of CO contacts	
 delayed switching 	2
instantaneous contact	0
operational current of auxiliary contacts at AC-15	
• at 24 V	3 A
• at 250 V	3 A
operational current of auxiliary contacts at DC-13	
• at 24 V	1 A
• at 125 V	0.2 A
• at 250 V	0.1 A
operating frequency with 3RT2 contactor maximum	5 000 1/h
contact reliability of auxiliary contacts	one incorrect switching operation of 100 million switching operations (17 V, 5
	mA)
contact rating of auxiliary contacts according to UL	R300 / B300
switching capacity current with inductive load	0.01 3 A
Inputs/ Outputs	
product function	
• at the relay outputs switchover delayed/without delay	No
• non-volatile	No
Electromagnetic compatibility	
EMC emitted interference according to IEC 61812-1	ambience A (industrial sector)
EMC immunity according to IEC 61812-1	corresponds to degree of severity 3
conducted interference	·
 due to burst according to IEC 61000-4-4 	2 kV network connection / 1 kV control connection
due to conductor-earth surge according to IEC 61000-4-5	2 kV
due to conductor-conductor surge according to IEC	1 kV
61000-4-5	
field-based interference according to IEC 61000-4-3	10 V/m
electrostatic discharge according to IEC 61000-4-2	4 kV contact discharge / 8 kV air discharge
Safety related data	
protection class IP on the front according to IEC 60529	IP20
type of insulation	Basic insulation
category according to EN 954-1	none
Connections/ Terminals	
product component removable terminal for auxiliary and	Yes
control circuit	
type of electrical connection for auxiliary and control circuit	spring-loaded terminals (push-in)
type of connectable conductor cross-sections	
• solid	0.5 4 mm²
 finely stranded with core end processing 	0.5 2.5 mm²
 finely stranded without core end processing 	0.5 4 mm²
• for AWG cables solid	20 12
• for AWG cables stranded	20 12
connectable conductor cross-section	
• solid	0.5 4 mm²
finely stranded with core end processing	0.5 2.5 mm²
finely stranded without core end processing	0.5 4 mm²
AWG number as coded connectable conductor cross	
section	
• solid	20 12
• stranded	20 12
Installation/ mounting/ dimensions	
mounting position	any
fastening method	screw and snap-on mounting onto 35 mm DIN rail
height	100 mm
width	22.5 mm
depth	90 mm
required spacing	
with side-by-side mounting	

— forwards	0 mm
— backwards	0 mm
— upwards	0 mm
— downwards	0 mm
— at the side	0 mm
 for grounded parts 	
— forwards	0 mm
— backwards	0 mm
— upwards	0 mm
— at the side	0 mm
— downwards	0 mm
 for live parts 	
— forwards	0 mm
— backwards	0 mm
— upwards	0 mm
— downwards	0 mm
— at the side	0 mm
Ambient conditions	
installation altitude at height above sea level maximum	2 000 m
ambient temperature	
 during operation 	-25 +60 °C
during storage	-40 +85 °C
during transport	40 +85 °C
relative humidity during operation	10 95 %
Certificates/ approvals	

(SP



Confirmation







EMC

Declaration of Conformity

General Product Approval

Test Certificates

Marine / Shipping





Type Test Certificates/Test Report







Marine / Shipping

other







Confirmation

Further information

Siemens has decided to exit the Russian market (see here).

https://press.siemens.com/global/en/pressrelease/siemens-wind-down-russian-business

Siemens is working on the renewal of the current EAC certificates.

Please contact your local Siemens office on the status of validity of the EAC certification if you intend to import or offer to supply these products to an EAC relevant market (other than the sanctioned EAEU member states Russia or Belarus).

Information on the packaging

https://support.industry.siemens.com/cs/ww/en/view/109813875

Information- and Downloadcenter (Catalogs, Brochures,...)

https://www.siemens.com/ic10

Industry Mall (Online ordering system)

https://mall.industry.siemens.com/mall/en/en/Catalog/product?mlfb=3RP2525-2BB30

Cax online generator

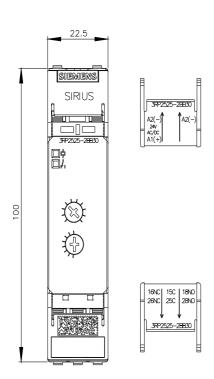
http://support.automation.siemens.com/WW/CAXorder/default.aspx?lang=en&mlfb=3RP2525-2BB30

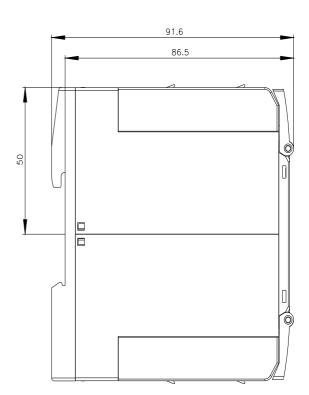
Service&Support (Manuals, Certificates, Characteristics, FAQs,...)

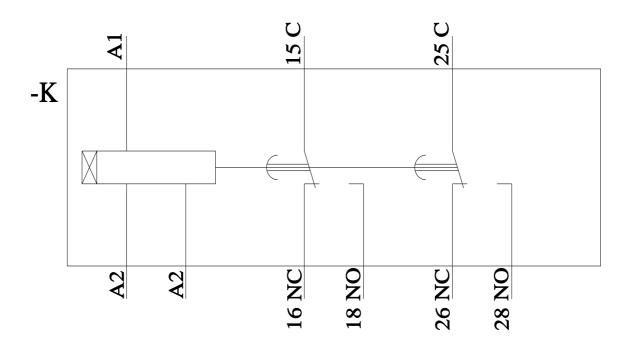
 $\underline{\text{https://support.industry.siemens.com/cs/ww/en/ps/3RP2525-2BB30}}$

Image database (product images, 2D dimension drawings, 3D models, device circuit diagrams, EPLAN macros, ...)

 $\underline{\text{http://www.automation.siemens.com/bilddb/cax}}\underline{\text{de.aspx?mlfb=3RP2525-2BB30\&lang=en}}$







last modified: 8/7/2023 🖸

Mouser Electronics

Authorized Distributor

Click to View Pricing, Inventory, Delivery & Lifecycle Information:

Siemens:

3RP25252BB30