SIEMENS

Data sheet

3RH2140-1AT60



Contactor relay, 4 NO 600 V AC, 60 Hz Size S00, screw terminal

product brand name	SIRIUS
product designation	Auxiliary contactor
product type designation	3RH2
General technical data	
size of contactor	S00
product extension auxiliary switch	Yes
power loss [W] for rated value of the current without load current share typical	1.43 W
insulation voltage with degree of pollution 3 at AC rated value	690 V
degree of pollution	3
surge voltage resistance rated value	6 kV
shock resistance at rectangular impulse	
• at AC	7,3g / 5 ms, 4,7g / 10 ms
shock resistance with sine pulse	
• at AC	11,4g / 5 ms, 7,3g / 10 ms
mechanical service life (operating cycles)	
 of contactor typical 	30 000 000
 of the contactor with added electronically optimized auxiliary switch block typical 	5 000 000
 of the contactor with added auxiliary switch block typical 	10 000 000
reference code according to IEC 81346-2	К
Substance Prohibitance (Date)	10/01/2009
Ambient conditions	
installation altitude at height above sea level maximum	2 000 m
ambient temperature	
during operation	-25 +60 °C
during storage	-55 +80 °C
relative humidity minimum	10 %
relative humidity at 55 °C according to IEC 60068-2-30 maximum	95 %
Main circuit	
no-load switching frequency	
• at AC	10 000 1/h
• at DC	10 000 1/h
Control circuit/ Control	
type of voltage of the control supply voltage	AC
control supply voltage at AC	
at 60 Hz rated value	600 V
control supply voltage frequency	
• 2 rated value	60 Hz
operating range factor control supply voltage rated value of	

magnet coil at AC	
• at 60 Hz	0.85 1.1
apparent pick-up power of magnet coil at AC	37 VA
inductive power factor with closing power of the coil	0.8
apparent holding power of magnet coil at AC	5.7 VA
inductive power factor with the holding power of the coil	0.25
closing delay	
• at AC	8 33 ms
opening delay	
• at AC	4 15 ms
arcing time	10 15 ms
Auxiliary circuit	
number of NO contacts for auxiliary contacts	4
instantaneous contact	4
identification number and letter for switching elements	40 E
operational current at AC-12 maximum	10 A
operational current at AC-15	
at 230 V rated value	10 A
at 400 V rated value	3 A
at 500 V rated value	2 A
at 690 V rated value	1 A
operational current at 1 current path at DC-12	
at 24 V rated value	10 A
at 110 V rated value	3 A
• at 220 V rated value	1 A
at 440 V rated value	0.3 A
at 600 V rated value	0.15 A
operational current with 2 current paths in series at DC-12	
• at 24 V rated value	10 A
at 60 V rated value	10 A
at 110 V rated value	4 A
at 220 V rated value	2 A
at 440 V rated value	1.3 A
at 600 V rated value	0.65 A
operational current with 3 current paths in series at DC-12	40.4
at 24 V rated value	10 A
at 60 V rated value	10 A
at 110 V rated value	10 A 3.6 A
 at 220 V rated value at 440 V rated value 	2.5 A
at 440 V rated value at 600 V rated value	2.5 A 1.8 A
operating frequency at DC-12 maximum	1.0 A 1 000 1/h
operating requercy at DC-12 maximum operational current at 1 current path at DC-13	1000 1/11
• at 24 V rated value	10 A
at 110 V rated value	1A
at 220 V rated value	0.3 A
at 440 V rated value	0.14 A
at 600 V rated value	0.1 A
operational current with 2 current paths in series at DC-13	
at 24 V rated value	10 A
at 21 V rated value	3.5 A
at 110 V rated value	1.3 A
at 220 V rated value	0.9 A
at 440 V rated value	0.2 A
at 600 V rated value	0.1 A
operational current with 3 current paths in series at DC-13	
at 24 V rated value	10 A
• at 60 V rated value	4.7 A
at 110 V rated value	3 A
at 220 V rated value	1.2 A
• at 440 V rated value	0.5 A

at 600 V rated value	0.26 A			
operating frequency at DC-13 maximum	1 000 1/h			
design of the miniature circuit breaker for short-circuit protection of the auxiliary circuit up to 230 V	C characteristic: 6 A; 0.4 kA			
contact reliability of auxiliary contacts	1 faulty switching per 100 million (17 V, 1 mA)			
UL/CSA ratings				
contact rating of auxiliary contacts according to UL	A600 / Q600			
Short-circuit protection				
design of the fuse link for short-circuit protection of the auxiliary switch required	fuse gL/gG: 10 A			
Installation/ mounting/ dimensions				
mounting position	+/-180° rotation possible on vertical mounting surface; can be tilted forward and			
	backward by +/- 22.5° on vertical mounting surface			
fastening method	screw and snap-on mounting onto 35 mm DIN rail			
height	57.5 mm			
width	45 mm			
depth	73 mm			
required spacing				
with side-by-side mounting				
— forwards	10 mm			
— upwards	10 mm			
— downwards	10 mm			
— at the side	0 mm			
	U IIIII			
for grounded parts forwards	10 mm			
— forwards	10 mm			
— upwards	10 mm			
— at the side	6 mm			
— downwards	10 mm			
 for live parts 				
— forwards	10 mm			
— upwards	10 mm			
— downwards	10 mm			
— at the side	6 mm			
Connections/ Terminals				
type of electrical connection for auxiliary and control circuit	screw-type terminals			
type of connectable conductor cross-sections				
 for auxiliary contacts 				
— solid or stranded	2x (0.5 1.5 mm²), 2x (0.75 2.5 mm²), 2x 4 mm²			
 finely stranded with core end processing 	2x (0.5 1.5 mm²), 2x (0.75 2.5 mm²)			
 for AWG cables for auxiliary contacts 	2x (20 16), 2x (18 14), 2x 12			
Safety related data				
product function positively driven operation according to IEC 60947-5-1	Yes			
B10 value with high demand rate according to SN 31920	1 000 000; With 0.3 x Ie			
proportion of dangerous failures				
with low demand rate according to SN 31920	40 %			
 with high demand rate according to SN 31920 	73 %			
failure rate [FIT] with low demand rate according to SN 31920	100 FIT			
T1 value for proof test interval or service life according to IEC 61508	20 a			
protection class IP on the front according to IEC 60529	IP20			
touch protection on the front according to IEC 60529	finger-safe, for vertical contact from the front			
Certificates/ approvals				
General Product Approval				
Conoral Froduct Approval				
Confirmation CSA				
EMC Functional Declaration of Safety/Safety of Ma-	Conformity Test Certificates			

8/19/2023

Subject to change without notice © Copyright Siemens

	chinery				
RCM	<u>Type Examination Cer-</u> <u>tificate</u>	UK CA	CE EG-Konf.	<u>Special Test Certific-</u> <u>ate</u>	Type Test Certific- ates/Test Report
Marine / Shipping					
ABS	BUREAU VERITAS		Lloyd's Register uis	PRS	RINA
Marine / Shipping	other		Railway	Environment	
RMRS	<u>Confirmation</u>		Vibration and Shock	Environmental Con- firmations	
Further information					

Siemens has decided to exit the Russian market (see here).

https://press.siemens.com/global/en/pressrelease/siemens-wind-down-russian-business

Siemens is working on the renewal of the current EAC certificates.

Please contact your local Siemens office on the status of validity of the EAC certification if you intend to import or offer to supply these products to an EAC relevant market (other than the sanctioned EAEU member states Russia or Belarus).

Information on the packaging

https://support.industry.siemens.com/cs/ww/en/view/109813875

Information- and Downloadcenter (Catalogs, Brochures,...)

https://www.siemens.com/ic10

Industry Mall (Online ordering system)

https://mall.industry.siemens.com/mall/en/en/Catalog/product?mlfb=3RH2140-1AT60

Cax online generator

http://support.automation.siemens.com/WW/CAXorder/default.aspx?lang=en&mlfb=3RH2140-1AT60

Service&Support (Manuals, Certificates, Characteristics, FAQs,...)

https://support.industry.siemens.com/cs/ww/en/ps/3RH2140-1AT60

Image database (product images, 2D dimension drawings, 3D models, device circuit diagrams, EPLAN macros, ...)

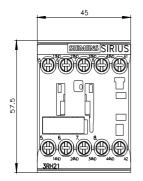
http://www.automation.siemens.com/bilddb/cax_de.aspx?mlfb=3RH2140-1AT60&lang=en

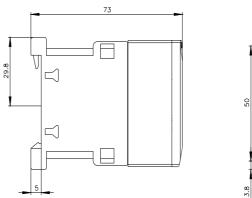
Characteristic: Tripping characteristics, I²t, Let-through current

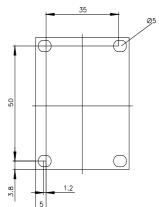
https://support.industry.siemens.com/cs/ww/en/ps/3RH2140-1AT60/char

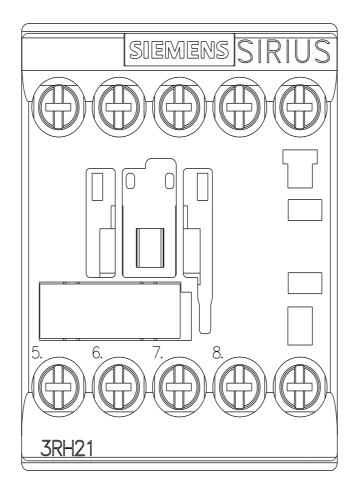
Further characteristics (e.g. electrical endurance, switching frequency)

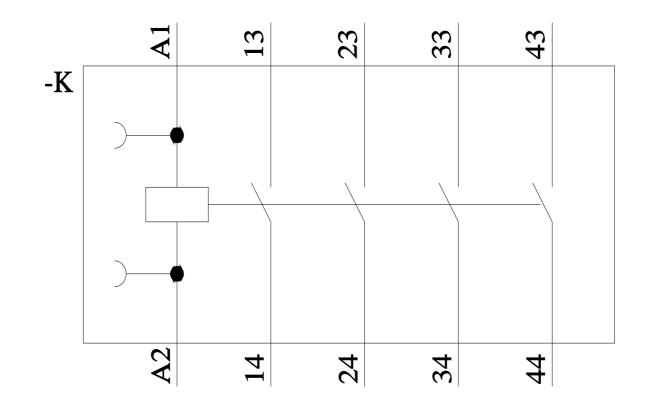
http://www.automation.siemens.com/bilddb/index.aspx?view=Search&mlfb=3RH2140-1AT60&objecttype=14&gridview=view1











last modified:

7/14/2023 🖸

Mouser Electronics

Authorized Distributor

Click to View Pricing, Inventory, Delivery & Lifecycle Information:

Siemens: <u>3RH21401AT60</u>