SIEMENS

Data sheet

3RF2920-0FA08



load monitoring basis current range 20 A / 40 $^\circ\rm C$ control voltage 24 V DC output NO for semiconductor relay / contactor

€ €	
product brand name	SIRIUS
product designation	load monitoring, basis
manufacturer's article number	
 _1 of the accessories that can be ordered 	<u>3RF2900-0RA88</u>
product designation	
 _1 of the accessories that can be ordered 	sealable end cover
General technical data	
product function	solid-state relay / solid-state contactor 3RF2
power loss [W] for rated value of the current	
 without load current share typical 	0.6 W
insulation voltage rated value	600 V
degree of pollution	3
protection class IP	IP20
protection class IP on the front according to IEC 60529	IP20
shock resistance according to IEC 60068-2-27	15g / 11 ms
vibration resistance according to IEC 60068-2-6	2g
reference code according to IEC 81346-2	В
Substance Prohibitance (Date)	05/01/2012
SVHC substance name	Lead - 7439-92-1 Lead monoxide (lead oxide) - 1317-36-8 2-methyl-1-(4-methylthiophenyl)-2-morpholinopropan-1-one - 71868-10-5
Weight	0.068 kg
Switching Function	
design of the switching function	transistor
Main circuit	
number of poles for main current circuit	0
number of NO contacts for main contacts	0
number of NC contacts for main contacts	0
type of voltage	DC
operating frequency rated value	50 60 Hz
relative symmetrical tolerance of the operating frequency	10 %
operational current	
• at AC-51 rated value	20 A
derating temperature	40 °C
Control circuit/ Control	
type of voltage	DC
control supply voltage at DC rated value	18 30 V
control supply voltage 1 at DC rated value	24 V
control supply voltage 1 at DC final rated value	24 V
control supply voltage at DC full-scale value for signal<0> recognition	5 V

control ourront at minimum control ourselfore	
 control current at minimum control supply voltage at DC 	2 mA
control current at DC rated value	25 mA
Auxiliary circuit	
number of NC contacts for auxiliary contacts	0
number of NO contacts for auxiliary contacts	0
number of CO contacts for auxiliary contacts	0
Installation/ mounting/ dimensions	•
fastening method side-by-side mounting	Yes
fastening method	clip-on
height	101.5 mm
width	22.5 mm
depth	67 mm
Connections/ Terminals	
type of electrical connection	
for auxiliary and control circuit	screw-type terminals
type of connectable conductor cross-sections	
for auxiliary and control contacts	
— solid	1x (0.5 2.5 mm²), 2x (0.5 1.0 mm²)
 — finely stranded with core end processing 	1x (0.5 2.5 mm ²), 2x (0.5 1.0 mm ²)
 — finely stranded with core end processing — finely stranded without core end processing 	1x (0.5 2.5 mm ²), 2x (0.5 1.0 mm ²)
 for AWG cables for auxiliary and control contacts 	1x (AWG 20 12)
tightening torque for auxiliary and control contacts with screw-	0.5 0.6 N·m
type terminals tightening torque [lbf·in] for auxiliary and control contacts with	4.5 5.3 lbf in
screw-type terminals design of the thread of the connection screw of the auxiliary and	M3
control contacts	
stripped length of the cable for auxiliary and control contacts	7 mm
Electrical Safety	1700
protection class IP on the front according to IEC 60529	IP20
touch protection on the front according to IEC 60529 Ambient conditions	finger-safe, for vertical contact from the front
	1 000 m
installation altitude at height above sea level maximum	1 000 111
ambient temperature	
during operation	-25 +60 °C -55 +80 °C
during storage Electromagnetic compatibility	-35 +60 C
conducted interference	2 I/// 5 I/I = behavior eriterion 2
due to burst according to IEC 61000-4-4	2 kV / 5 kHz behavior criterion 2
due to conductor-earth surge according to IEC 61000-4-5	2 kV behavior criterion 2
due to conductor-conductor surge according to IEC 61000-4-5	1 kV behavior criterion 2
due to high-frequency radiation according to IEC 61000- 4-6	140 dBuV in the frequency range 0.15 80 MHz, behavior criterion 1
electrostatic discharge according to IEC 61000-4-2	4 kV contact discharging / 8 kV air discharging, behavior criterion 2
conducted HF interference emissions according to CISPR11	Class A for industrial environment
field-bound HF interference emission according to CISPR11	Class B for the domestic, business and commercial environments
Approvals Certificates	
General Product Approval	EMV
Senaral Froduct Approval	EIVIV
Confirmation	
CE UK Confirmation	(リL) LUI /公
Test Certificates other Environment	
Type Test Certific- Confirmation Environmental Con- ates/Test Report firmations	

Further information

Information on the packaging

https://support.industry.siemens.com/cs/ww/en/view/109813875

Information- and Downloadcenter (Catalogs, Brochures,...)

https://www.siemens.com/ic10

Industry Mall (Online ordering system) https://mall.industry.siemens.com/mall/en/en/Catalog/product?mlfb=3RF2920-0FA08

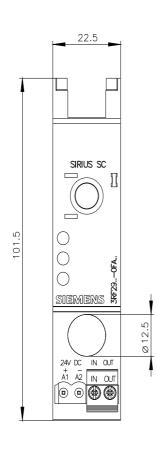
Cax online generator

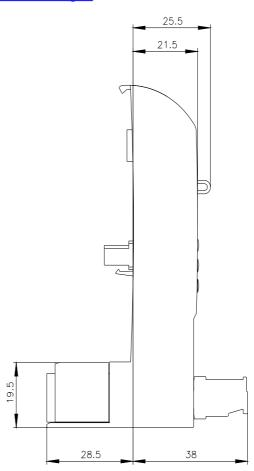
http://support.automation.siemens.com/WW/CAXorder/default.aspx?lang=en&mlfb=3RF2920-0FA08

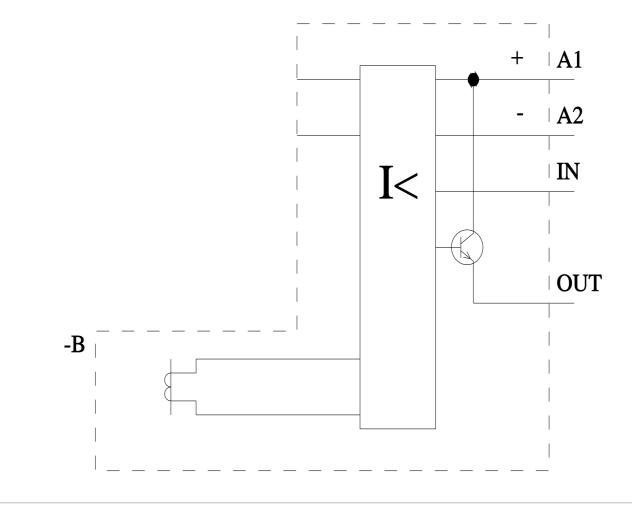
Service&Support (Manuals, Certificates, Characteristics, FAQs,...)

https://support.industry.siemens.com/cs/ww/en/ps/3RF2920-0FA08

Image database (product images, 2D dimension drawings, 3D models, device circuit diagrams, EPLAN macros, ...) http://www.automation.siemens.com/bilddb/cax_de.aspx?mlfb=3RF2920-0FA08&lang=en







last modified:



Mouser Electronics

Authorized Distributor

Click to View Pricing, Inventory, Delivery & Lifecycle Information:

Siemens:

3RF29200FA08