SIEMENS

Data sheet 3RF2350-1AA26



Solid-state contactor 1-phase 3RF2 AC 51 / 50 A / 40 $^{\circ}\text{C}$ 48-600 V / 110-230 V AC screw terminal

product brand name	SIRIUS
product designation	solid-state contactor
design of the product	single-phase
product type designation	3RF23
manufacturer's article number	
_1 of the accessories that can be ordered	3RF2900-3PA88
_4 of the accessories that can be ordered	3RF2950-0GA36
product designation	
_1 of the accessories that can be ordered	terminal cover
 _4 of the accessories that can be ordered 	load monitoring
General technical data	
product function	zero-point switching
power loss [W] for rated value of the current	
• at AC in hot operating state	54 W
 at AC in hot operating state per pole 	54 W
without load current share typical	3.5 W
insulation voltage rated value	600 V
degree of pollution	3
type of voltage	
 of the operating voltage 	AC
of the control supply voltage	AC
surge voltage resistance of main circuit rated value	6 kV
protection class IP	IP20
protection class IP on the front according to IEC 60529	IP20
shock resistance according to IEC 60068-2-27	15g / 11 ms
vibration resistance according to IEC 60068-2-6	2g
reference code according to IEC 81346-2	Q
Substance Prohibitance (Date)	05/28/2009
SVHC substance name	Lead - 7439-92-1 Lead monoxide (lead oxide) - 1317-36-8 Dibutylbis(pentane-2,4-dionato-O,O')tin - 22673-19-4
Weight	0.458 kg
Main circuit	
number of poles for main current circuit	1
number of NO contacts for main contacts	1
number of NC contacts for main contacts	0
type of voltage of the operating voltage	AC
operating voltage	
• at AC	
— at 50 Hz rated value	48 600 V
— at 60 Hz rated value	48 600 V

operating frequency rated value	50 60 Hz
operating requestry rated value	30 00 112
at 50 Hz	40 660 V
	40 660 V
• at 60 Hz	40 660 V
operational current	FO A
at AC-51 rated value	50 A
• at AC-51 according to IEC 60947-4-3	36 A
according to UL 508 rated value	45 A
operational current minimum	500 mA
rate of voltage rise at the thyristor for main contacts maximum permissible	1 000 V/μs
blocking voltage at the thyristor for main contacts maximum permissible	1 600 V
reverse current of the thyristor	10 mA
derating temperature	40 °C
surge current resistance rated value	1 150 A
I2t value maximum	6 600 A ² ·s
Control circuit/ Control	
type of voltage of the control supply voltage	AC
control supply voltage 1 at AC	
• at 50 Hz	110 230 V
• at 60 Hz	110 230 V
control supply voltage frequency	
• 1 rated value	50 Hz
• 2 rated value	60 Hz
control supply voltage at AC	
• at 50 Hz full-scale value for signal<0> recognition	40 V
at 60 Hz full-scale value for signal<0> recognition	40 V
control supply voltage	
at AC initial value for signal <1> detection	90 V
symmetrical line frequency tolerance	5 Hz
<u> </u>	STIZ
control current at minimum control supply voltage • at AC	2 4
control current at AC rated value	2 mA 15 mA
	40 ms; additionally max. one half-wave
ON-delay time	
OFF-delay time	40 ms; additionally max. one half-wave
Auxiliary circuit	
type of switching contact	normally open contact (NO)
number of NC contacts for auxiliary contacts	0
number of NO contacts for auxiliary contacts	0
number of CO contacts for auxiliary contacts	0
Installation/ mounting/ dimensions	
fastening method side-by-side mounting	Yes
fastening method	screw fixing and snap-on mounting on standard mounting rail 35 mm according to IEC 60715
design of the thread of the screw for securing the equipment	M4
height	100 mm
width	67 mm
depth	141 mm
Connections/ Terminals	
product component removable terminal for auxiliary and control circuit	Yes
type of electrical connection	
for main current circuit	screw-type terminals
for auxiliary and control circuit	screw-type terminals
type of connectable conductor cross-sections	
for main contacts	
— solid	2x (1.5 2.5 mm²), 2x (2.5 6 mm²)
— finely stranded with core end processing	2x (1 2.5 mm²), 2x (2.5 6 mm²), 1x 10 mm²
for AWG cables for main contacts	2x (14 10)
connectable conductor cross-section for main contacts	

solid or stranded	1.5 6 mm ²
finely stranded with core end processing	1 10 mm²
type of connectable conductor cross-sections	1 10 mm
for auxiliary and control contacts	
— solid	1x (0.5 2.5 mm²), 2x (0.5 1.0 mm²)
finely stranded with core end processing	1x (0.5 2.5 mm²), 2x (0.5 1.0 mm²)
finely stranded without core end processing	1x (0.5 2.5 mm²), 2x (0.5 1.0 mm²)
for AWG cables for auxiliary and control contacts	1x (AWG 20 12)
AWG number as coded connectable conductor cross section for	10 14
main contacts	· · · · ·
tightening torque	
 for main contacts with screw-type terminals 	2 2.5 N·m
for auxiliary and control contacts with screw-type	0.5 0.6 N·m
terminals	
tightening torque [lbf-in] • for main contacts with screw-type terminals	18 22 lbf-in
for auxiliary and control contacts with screw-type	4.5 5.3 lbf-in
terminals	4.5 5.5 lbl iii
design of the thread of the connection screw	
• for main contacts	M4
of the auxiliary and control contacts	M3
stripped length of the cable	
• for main contacts	7 mm
for auxiliary and control contacts	7 mm
Electrical Safety	
protection class IP on the front according to IEC 60529	IP20
touch protection on the front according to IEC 60529	finger-safe, for vertical contact from the front
Ambient conditions	
installation altitude at height above sea level maximum	1 000 m
ambient temperature	
during operation	-25 +60 °C
during storage	-55 +80 °C
Electromagnetic compatibility	
conducted interference	
 due to burst according to IEC 61000-4-4 	2 kV / 5 kHz behavior criterion 2
 due to conductor-earth surge according to IEC 61000-4-5 	2 kV behavior criterion 2
 due to conductor-conductor surge according to IEC 61000-4-5 	1 kV behavior criterion 2
 due to high-frequency radiation according to IEC 61000- 4-6 	140 dBuV in the frequency range 0.15 80 MHz, behavior criterion 1
field-based interference according to IEC 61000-4-3	80 MHz 1 GHz 10 V/m, behavior criterion 1
electrostatic discharge according to IEC 61000-4-2	4 kV contact discharging / 8 kV air discharging, behavior criterion 2
conducted HF interference emissions according to CISPR11	Class A for industrial environment
field-bound HF interference emission according to CISPR11	Class B for the domestic, business and commercial environments
Short-circuit protection, design of the fuse link	
manufacturer's article number	
 of gS fuse for semiconductor protection at NH design usable 	<u>3NE1817-0</u>
 of full range R fuse link for semiconductor protection at 	<u>5SE1363</u>
cylindrical design usable	
	<u>3NE1817-0</u>
cylindrical design usable • of back-up R fuse link for semiconductor protection at NH	3NE1817-0 3NC1450
cylindrical design usable of back-up R fuse link for semiconductor protection at NH design usable of back-up R fuse link for semiconductor protection at	
cylindrical design usable • of back-up R fuse link for semiconductor protection at NH design usable • of back-up R fuse link for semiconductor protection at cylindrical design 14 x 51 mm usable • of back-up R fuse link for semiconductor protection at	3NC1450





Confirmation







Test Certificates other Railway Environment

Type Test Certificates/Test Report

Special Test Certific-<u>ate</u>

Confirmation



Special Test Certific-<u>ate</u>

Environmental Confirmations

Further information

Information on the packaging

https://support.industry.siemens.com/cs/ww/en/view/109813875

Information- and Downloadcenter (Catalogs, Brochures,...)

https://www.siemens.com/ic10

Industry Mall (Online ordering system)

https://mall.industry.siemens.com/mall/en/en/Catalog/product?mlfb=3RF2350-1AA26

Cax online generator

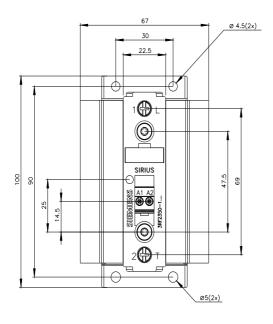
http://support.automation.siemens.com/WW/CAXorder/default.aspx?lang=en&mlfb=3RF2350-1AA26

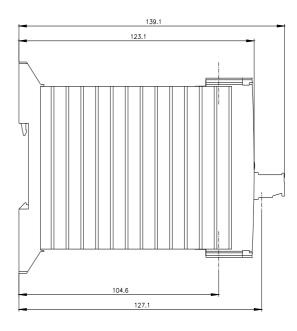
Service&Support (Manuals, Certificates, Characteristics, FAQs,...)

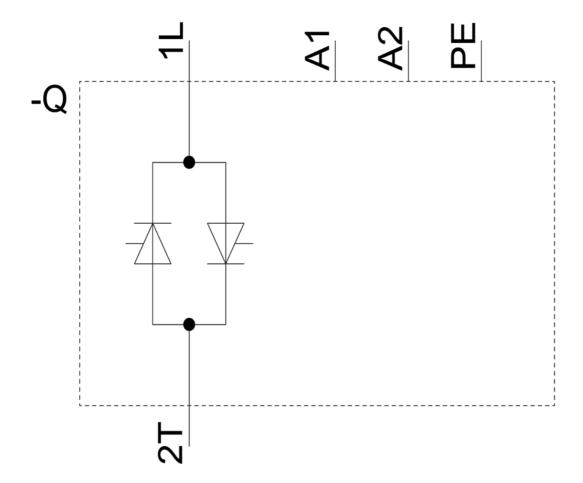
https://support.industry.siemens.com/cs/ww/en/ps/3RF2350-1AA26

Image database (product images, 2D dimension drawings, 3D models, device circuit diagrams, EPLAN macros, ...)

http://www.automation.siemens.com/bilddb/cax_de.aspx?mlfb=3RF2350-1AA26&lang=en







last modified: 8/12/2024 🖸

Mouser Electronics

Authorized Distributor

Click to View Pricing, Inventory, Delivery & Lifecycle Information:

Siemens:

3RF23501AA26