SIEMENS

Data sheet

3RE4122-6CA31-1KH3



STARTER, 3RE41226CA311KY0, WITH MODS

| product brand name | Siemens | |
|---|--|--|
| product designation | Non-reversing motor starter | |
| special product feature | Hand-Off-Auto Selector Switch, CPT Std Capacity 480/240:120V | |
| General technical data | | |
| weight [lb] | 15 lb | |
| Height x Width x Depth [in] | 12 × 10 × 6 in | |
| touch protection against electrical shock | NA for enclosed products | |
| installation altitude [ft] at height above sea level maximum | 6 560 ft | |
| ambient temperature [°F] during storage | -22 +149 °F | |
| ambient temperature [°F] during operation | -4 +104 °F | |
| ambient temperature during storage | -30 +65 °C | |
| ambient temperature during operation | -20 +40 °C | |
| country of origin | Germany | |
| Power and control electronics | | |
| number of poles for main current circuit | 3 | |
| type of voltage of the control supply voltage | AC | |
| control supply voltage | | |
| at AC at 50 Hz rated value | 110 V | |
| • at AC at 60 Hz rated value | 120 V | |
| disconnector functionality | No | |
| yielded mechanical performance [hp] for 3-phase AC motor | | |
| • at 200/208 V rated value | 7.5 hp | |
| at 220/230 V rated value | 7.5 hp | |
| • at 460/480 V rated value | 15 hp | |
| • at 575/600 V rated value | 20 hp | |
| Contactor | | |
| number of NO contacts for main contacts | 3 | |
| operating voltage for main current circuit at AC at 60 Hz maximum | 600 V | |
| operating voltage at AC-3 rated value maximum | 600 V | |
| mechanical service life (operating cycles) of the main contacts typical | 30 000 000 | |
| Auxiliary contact | | |
| number of NC contacts for auxiliary contacts | 1 | |
| number of NO contacts for auxiliary contacts | 1 | |
| number of total auxiliary contacts maximum | 8 | |
| contact rating of auxiliary contacts of contactor according to UL | 10A@600V(A600), 2.5A@600V(Q600) | |
| Coil | | |
| apparent pick-up power of magnet coil at AC | 79 VA | |
| apparent holding power of magnet coil at AC | 8.5 VA | |
| operating range factor control supply voltage rated value of | 0.8 1.1 | |

| magnet coil | |
|--|--|
| ON-delay time | 8 40 ms |
| OFF-delay time | 4 16 ms |
| Overload relay | |
| product function | |
| overload protection | Yes |
| • test function | Yes |
| external reset | Yes |
| reset function | Manual, automatic and remote (with optional accessory) |
| adjustment range of thermal overload trip unit | 9 12.5 |
| number of NC contacts of auxiliary contacts of overload relay | 1 |
| number of NO contacts of auxiliary contacts of overload relay | 1 |
| contact rating of auxiliary contacts of overload relay according to | 5A@600VAC (B600), 1A@250VDC (R300) |
| UL | |
| Enclosure | |
| degree of protection NEMA rating of the enclosure | NEMA 3/3R/4/12 enclosure |
| design of the housing | Dust- & watertight for outdoor use |
| Mounting/wiring | |
| mounting position | vertical |
| fastening method | Surface mounting and installation |
| type of electrical connection for supply voltage line-side | Screw-type terminals |
| tightening torque [lbf·in] for supply | 18 21 lbf·in |
| type of connectable conductor cross-sections at line-side for AWG cables single or multi-stranded | 2x (16 12), 2x (14 8) |
| temperature of the conductor for supply maximum permissible | 60 °C |
| material of the conductor for supply | CU |
| type of electrical connection for load-side outgoing feeder | Screw-type terminals |
| tightening torque [lbf·in] for load-side outgoing feeder | 18 21 lbf·in |
| type of connectable conductor cross-sections for AWG cables for load-side outgoing feeder single or multi-stranded | 2x (16 12), 2x (14 8) |
| temperature of the conductor for load-side outgoing feeder maximum permissible | 60 °C |
| material of the conductor for load-side outgoing feeder | CU |
| type of electrical connection of magnet coil | Screw-type terminals |
| tightening torque [lbf·in] at magnet coil | 7 10 lbf·in |
| type of connectable conductor cross-sections of magnet coil for AWG cables single or multi-stranded | 2x (16 12), 2x (14 8) |
| temperature of the conductor at magnet coil maximum permissible | 75 °C |
| material of the conductor at magnet coil | CU |
| type of electrical connection for auxiliary contacts | Screw-type terminals |
| tightening torque [lbf-in] at contactor for auxiliary contacts | 7 10 lbf·in |
| type of connectable conductor cross-sections at contactor for AWG cables for auxiliary contacts single or multi-stranded | 2x (20 16), 2x (18 14) |
| temperature of the conductor at contactor for auxiliary contacts maximum permissible | 75 °C |
| material of the conductor at contactor for auxiliary contacts | CU |
| type of electrical connection at overload relay for auxiliary contacts | Screw-type terminals |
| tightening torque [lbf·in] at overload relay for auxiliary contacts | 7 10 lbf·in |
| type of connectable conductor cross-sections at overload relay for AWG cables for auxiliary contacts single or multi-stranded | 2x (20 16), 2x (18 14) |
| temperature of the conductor at overload relay for auxiliary contacts maximum permissible | 70 °C |
| material of the conductor at overload relay for auxiliary contacts | CU |
| Short-circuit current rating | |
| design of the fuse link for short-circuit protection of the main circuit required | Class J |
| design of the short-circuit trip | Thermal magnetic circuit breaker |
| maximum short-circuit current breaking capacity (Icu) | |
| • at 240 V | 5 kA |
| • at 480 V | 5 kA |
| • at 600 V | 5 kA |
| certificate of suitability | UL 60947-4-1 |

Further information

Industrial Controls - Product Overview (Catalogs, Brochures,...)

www.usa.siemens.com/iccatalog

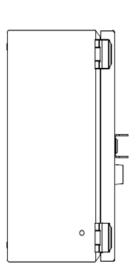
Industry Mall (Online ordering system) om/mall/en/us/Catalog/product?mlfb=3RE4122-6CA31-1KH3 https://n all.industry.siemens.c

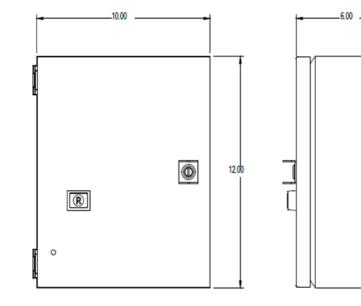
Search Datasheet in Service&Support (Manuals) https://support.industry.siemens.com/cs/US/en/ps/3RE4122-6CA31-1KH3/man

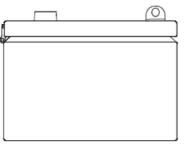
Image database (product images, 2D dimension drawings, 3D models, device circuit diagrams, EPLAN macros, ...) http://www.automation.siemens.com/bilddb/cax_de.aspx?mlfb=3RE4122-6CA31-1KH3&lang=en Certificates/approvals

https://support.industry.siemens.com/cs/US/en/ps/3RE4122-6CA31-1KH3/certificate

0







last modified:

4/15/2021 🖸

7/10/2023

Mouser Electronics

Authorized Distributor

Click to View Pricing, Inventory, Delivery & Lifecycle Information:

Siemens: 3RE41226CA311KH3