SIEMENS

Data sheet

3RE4122-3CA31-4AH3



STARTER, 3RE41223CA314AY0, WITH MODS

product brand name	Siemens
product designation	Non-reversing motor starter
special product feature	Hand-Off-Auto Selector Switch, CPT Std Capacity 480/240:120V
General technical data	
weight [lb]	15 lb
Height x Width x Depth [in]	12 × 10 × 6 in
touch protection against electrical shock	NA for enclosed products
installation altitude [ft] at height above sea level maximum	6 560 ft
ambient temperature [°F] during storage	-22 +149 °F
ambient temperature [°F] during operation	-4 +104 °F
ambient temperature during storage	-30 +65 °C
ambient temperature during operation	-20 +40 °C
country of origin	Germany
Power and control electronics	
number of poles for main current circuit	3
type of voltage of the control supply voltage	AC
control supply voltage	
• at AC at 50 Hz rated value	110 V
• at AC at 60 Hz rated value	120 V
disconnector functionality	No
yielded mechanical performance [hp] for 3-phase AC motor	
• at 200/208 V rated value	2 hp
• at 220/230 V rated value	3 hp
• at 460/480 V rated value	5 hp
• at 575/600 V rated value	7.5 hp
Contactor	
number of NO contacts for main contacts	3
operating voltage for main current circuit at AC at 60 Hz maximum	600 V
operating voltage at AC-3 rated value maximum	600 V
mechanical service life (operating cycles) of the main contacts typical	30 000 000
Auxiliary contact	
number of NC contacts for auxiliary contacts	1
number of NO contacts for auxiliary contacts	1
number of total auxiliary contacts maximum	8
contact rating of auxiliary contacts of contactor according to UL	10A@600V(A600), 2.5A@600V(Q600)
Coil	
apparent pick-up power of magnet coil at AC	67 VA
apparent holding power of magnet coil at AC	6.5 VA
operating range factor control supply voltage rated value of	0.8 1.1

OFF-delay time 4 Overload relay 4 product function 4 • overload protection 4 • overload protection 4 • external reset 4 reset function 4 • external reset 4	9 38 ms 4 16 ms Yes Yes Yes Manual, automatic and remote (with optional accessory) 11 16
OFF-delay time 4 Overload relay 9 product function 9 • overload protection 9 • test function 9 • external reset 9 reset function 1 adjustment range of thermal overload trip unit 1	4 16 ms Yes Yes Yes Manual, automatic and remote (with optional accessory)
Overload relay product function • overload protection • test function • external reset Y reset function adjustment range of thermal overload trip unit	Yes Yes Yes Manual, automatic and remote (with optional accessory)
• overload protection • test function • external reset reset function adjustment range of thermal overload trip unit	Yes Yes Manual, automatic and remote (with optional accessory)
• overload protection • test function • external reset reset function adjustment range of thermal overload trip unit	Yes Yes Manual, automatic and remote (with optional accessory)
test function Y external reset Y reset function Adjustment range of thermal overload trip unit	Yes Manual, automatic and remote (with optional accessory)
external reset reset function adjustment range of thermal overload trip unit	Manual, automatic and remote (with optional accessory)
adjustment range of thermal overload trip unit	
adjustment range of thermal overload trip unit	
	1
number of NO contacts of auxiliary contacts of overload relay 1	1
	5A@600VAC (B600), 1A@250VDC (R300)
UL	
Enclosure	
	NEMA 3/3R/4/12 enclosure
, , , , , , , , , , , , , , , , , , ,	Dust- & watertight for outdoor use
Mounting/wiring	
mounting position v	vertical
fastening method S	Surface mounting and installation
type of electrical connection for supply voltage line-side	Screw-type terminals
	18 21 lbf·in
type of connectable conductor cross-sections at line-side for AWG cables single or multi-stranded	2x (16 12), 2x (14 8)
temperature of the conductor for supply maximum permissible 6	60 °C
material of the conductor for supply	CU
type of electrical connection for load-side outgoing feeder	Screw-type terminals
tightening torque [lbf·in] for load-side outgoing feeder	18 21 lbf·in
type of connectable conductor cross-sections for AWG cables for load-side outgoing feeder single or multi-stranded	2x (16 12), 2x (14 8)
temperature of the conductor for load-side outgoing feeder 6 maximum permissible	60 °C
material of the conductor for load-side outgoing feeder	CU
type of electrical connection of magnet coil	Screw-type terminals
tightening torque [lbf·in] at magnet coil 7	7 10 lbf·in
type of connectable conductor cross-sections of magnet coil for AWG cables single or multi-stranded	2x (16 12), 2x (14 8)
temperature of the conductor at magnet coil maximum 7 permissible	75 °C
material of the conductor at magnet coil	CU
type of electrical connection for auxiliary contacts	Screw-type terminals
tightening torque [lbf·in] at contactor for auxiliary contacts 7	7 10 lbf·in
type of connectable conductor cross-sections at contactor for AWG cables for auxiliary contacts single or multi-stranded	2x (20 16), 2x (18 14)
temperature of the conductor at contactor for auxiliary contacts 7 maximum permissible	75 °C
material of the conductor at contactor for auxiliary contacts	CU
type of electrical connection at overload relay for auxiliary S contacts	Screw-type terminals
tightening torque [lbf·in] at overload relay for auxiliary contacts 7	7 10 lbf·in
type of connectable conductor cross-sections at overload relay for AWG cables for auxiliary contacts single or multi-stranded	2x (20 16), 2x (18 14)
temperature of the conductor at overload relay for auxiliary 7 contacts maximum permissible	70 °C
material of the conductor at overload relay for auxiliary contacts	CU
Short-circuit current rating	
design of the fuse link for short-circuit protection of the main circuit required	Class J
design of the short-circuit trip	Thermal magnetic circuit breaker
maximum short-circuit current breaking capacity (Icu)	
• at 240 V 55	5 kA
• at 480 V 5	5 kA
• at 600 V 5	5 kA
certificate of suitability	UL 60947-4-1

Further information

Industrial Controls - Product Overview (Catalogs, Brochures,...)

www.usa.siemens.com/iccatalog

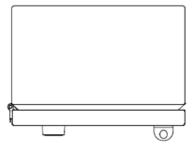
Industry Mall (Online ordering system) om/mall/en/us/Catalog/product?mlfb=3RE4122-3CA31-4AH3 https://n all.industry.siemens.c

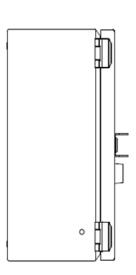
Search Datasheet in Service&Support (Manuals) https://support.industry.siemens.com/cs/US/en/ps/3RE4122-3CA31-4AH3/man

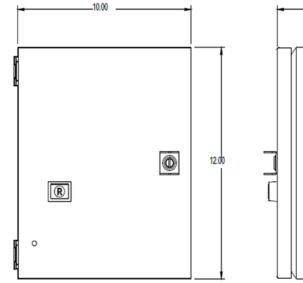
Image database (product images, 2D dimension drawings, 3D models, device circuit diagrams, EPLAN macros, ...) http://www.automation.siemens.com/bilddb/cax_de.aspx?mlfb=3RE4122-3CA31-4AH3&lang=en

Certificates/approvals

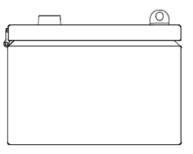
https://support.industry.siemens.com/cs/US/en/ps/3RE4122-3CA31-4AH3/certificate











last modified:

4/15/2021 🖸

Mouser Electronics

Authorized Distributor

Click to View Pricing, Inventory, Delivery & Lifecycle Information:

Siemens: 3RE41223CA314AH3