SIEMENS

Data sheet 3RA2832-2DG10



electronic timing relay, off delayed, with control signal and semiconductor output, time range 0.05-100 s, 24-90 V AC/DC, 50/60 Hz, varistor for attenuation of the contactor coils integrated, spring-loaded terminal, can be snapped on at the front on contactors 3RT2.3 / 3RT2.4

product brand name	SIRIUS	
product designation	function module	
product type designation	3RA28	
General technical data		
size of contactor can be combined company-specific	S2, S3	
product component semi-conductor output	Yes	
product extension required remote control	No	
product extension optional remote control	No	
insulation voltage for overvoltage category III according to IEC 60664 with degree of pollution 3 rated value	300 V	
test voltage for isolation test	1.5 kV	
degree of pollution	3	
surge voltage resistance rated value	4 kV	
test voltage for surge voltage test	4 800 V	
consumed current		
• at 24 V	24 mA	
• at 240 V	7 mA	
protection class IP of the terminal	IP20	
shock resistance according to IEC 60068-2-27	15g / 11 ms	
vibration resistance according to IEC 60068-2-6	10 59 Hz: 0.35 mm, 60 150 Hz: 2g	
mechanical service life (operating cycles) typical	100 000 000	
mechanical service life (operating cycles)		
 with contactor 3R.2 of frame size S2 	5 000 000	
with contactor 3R.2 of frame size S3	3 000 000	
electrical endurance (operating cycles) at AC-15 at 230 V typical	10 000 000	
electrical endurance (operating cycles)		
 with contactor 3R.2 of frame size S2 	5 000 000	
 with contactor 3R.2 of frame size S3 	3 000 000	
adjustable time	0.05 100 s	
relative setting accuracy relating to full-scale value	15 %	
minimum ON period	35 ms	
recovery time	50 ms	
reference code according to IEC 81346-2	К	
relative repeat accuracy	1 %	
influence of the surrounding temperature	±1 %	
power supply influence	±1 %	
Substance Prohibitance (Date)	10/01/2009	
Product Function		
product function star-delta circuit	No	
Control circuit/ Control		

type of voltage of the control supply voltage	AC/DC
control supply voltage 1 at AC	
• at 50 Hz	24 90 V
● at 60 Hz	24 90 V
control supply voltage frequency 1	50 60 Hz
control supply voltage 1	
• at DC	24 90 V
operating range factor control supply voltage rated value at	
DC	0.05
• initial value	0.85
• full-scale value	1.1
operating range factor control supply voltage rated value at AC at 50 Hz	
initial value	0.85
full-scale value	1.1
operating range factor control supply voltage rated value at AC at 60 Hz	
• initial value	0.85
• full-scale value	1.1
design of the surge suppressor	with varistor
Switching Function	
switching function	
ON-delay	No
ON-delay/instantaneous contact	No
passing make contact	No
 passing make contact/instantaneous contact 	No
OFF delay	Yes
switching function	
flashing symmetrically with interval start/instantaneous	No
flashing symmetrically with interval start	No
flashing symmetrically with pulse start/instantaneous	No
flashing symmetrically with pulse start	No
flashing asymmetrically with interval start	No
flashing asymmetrically with pulse start	No
switching function	
constant clock cycle with pulse start	No
constant clock cycle with interval start	No
switching function	
variably clocked with pulse start	No
variably clocked with interval start	No
switching function	
star-delta circuit with delay time	No
star-delta circuit	No
switching function with control signal	
additive ON-delay	No
passing break contact	No
passing break contact/instantaneous	No
OFF delay	Yes
OFF delay/instantaneous	No
pulse delayed	No
pulse delayed/instantaneous	No
• pulse-shaping	No
pulse-shaping/instantaneous	No
additive ON-delay/instantaneous	No
ON-delay/OFF-delay	No
ON-delay/OFF-delay/instantaneous	No
passing make contact	No
passing make contact/instantaneous contact	No
switching function of interval relay with control signal	
retrotriggerable with deactivated control	No
signal/instantaneous contact	

retrotriggerable with switched-on control	No
signal/instantaneous contact	
retriggerable with deactivated control signal	No
design of the control terminal non-floating	Yes
Auxiliary circuit	
number of NO contacts	
delayed switching	1
operating frequency with 3RT2 contactor maximum	2 500 1/h
Main circuit	
type of voltage	AC/DC
Inputs/ Outputs	
product function	
non-volatile	No
Electromagnetic compatibility	
EMC immunity according to IEC 61812-1	Environment A (industrial area)
conducted interference	
 due to burst according to IEC 61000-4-4 	2 kV network connection / 1 kV control connection
 due to conductor-earth surge according to IEC 61000-4-5 	2 kV
due to conductor-conductor surge according to IEC 61000-4-5	1 kV
field-based interference according to IEC 61000-4-3	10 V/m
electrostatic discharge according to IEC 61000-4-2	8 kV
Safety related data	
protection class IP on the front according to IEC 60529	IP20
type of insulation	Basic insulation
category according to EN 954-1	none
Connections/ Terminals	
product component removable terminal for auxiliary and control circuit	Yes
type of electrical connection for auxiliary and control circuit	spring-loaded terminals
type of connectable conductor cross-sections	
• solid	0.5 4 mm², 2x (0.5 2.5 mm²)
 finely stranded with core end processing 	1x (0.5 2.5 mm²), 2x (0.5 1.5 mm²)
 finely stranded without core end processing 	2x (0.5 1.5 mm²)
 for AWG cables solid 	2x (20 14)
for AWG cables stranded	2x (20 14)
connectable conductor cross-section	
• solid	0.5 4 mm²
 finely stranded with core end processing 	0.5 2.5 mm ²
finely stranded without core end processing	0.25 1.5 mm²
AWG number as coded connectable conductor cross section	
• solid	20 14
• stranded	20 14
Installation/ mounting/ dimensions	
mounting position	any (like contactor)
fastening method	clip-on
height	38 mm
width	45 mm
depth	74 mm
required spacing	
with side-by-side mounting	
— forwards	0 mm
— backwards	0 mm
— upwards	0 mm
— downwards	0 mm
— at the side	0 mm
• for grounded parts	0.000
— forwards	0 mm
— backwards	0 mm
— upwards	0 mm

— at the side	0 mm
— downwards	0 mm
• for live parts	
— forwards	0 mm
— backwards	0 mm
— upwards	0 mm
— downwards	0 mm
— at the side	0 mm
Ambient conditions	
installation altitude at height above sea level maximum	2 000 m
ambient temperature	
during operation	-25 +60 °C
during storage	-40 +85 °C
during transport	-40 +85 °C
relative humidity during operation	0 95 %
Certificates/ approvals	

Confirmation

General Product Approval







Declaration of Conformity



Type Test Certificates/Test Report

Test Certificates

Marine / Shipping













Marine / Shipping

other



Confirmation

Further information

Siemens has decided to exit the Russian market (see here).

https://press.siemens.com/global/en/pressrelease/siemens-wind-down-russian-business

Siemens is working on the renewal of the current EAC certificates.

Please contact your local Siemens office on the status of validity of the EAC certification if you intend to import or offer to supply these products to an EAC relevant market (other than the sanctioned EAEU member states Russia or Belarus).

Information on the packaging

https://support.industry.siemens.com/cs/ww/en/view/109813875

Information- and Downloadcenter (Catalogs, Brochures,...)

https://www.siemens.com/ic10

Industry Mall (Online ordering system)

https://mall.industry.siemens.com/mall/en/en/Catalog/product?mlfb=3RA2832-2DG10

Cax online generator

http://support.automation.siemens.com/WW/CAXorder/default.aspx?lang=en&mlfb=3RA2832-2DG10

Service&Support (Manuals, Certificates, Characteristics, FAQs,...)

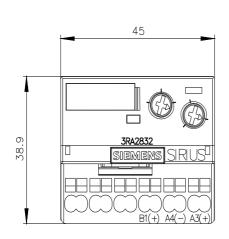
https://support.industry.siemens.com/cs/ww/en/ps/3RA2832-2DG10

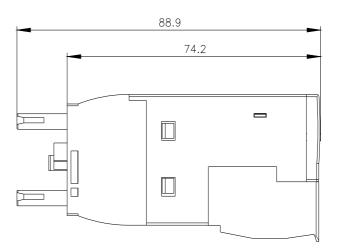
Image database (product images, 2D dimension drawings, 3D models, device circuit diagrams, EPLAN macros, ...)

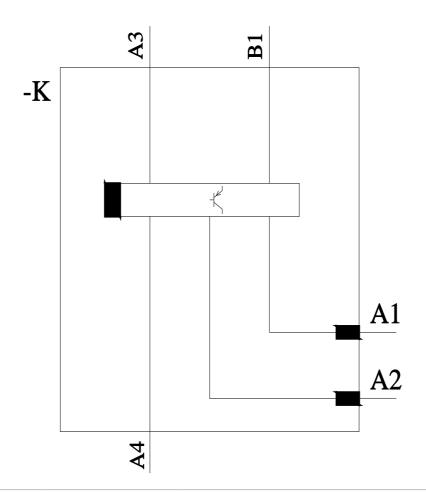
 $\underline{\text{http://www.automation.siemens.com/bilddb/cax_de.aspx?mlfb=3RA2832-2DG10\&lang=endersetation.siemens.com/bilddb/cax_de.aspx?mlfb=3RA2832-2DG10\&lang=endersetation.siemens.com/bilddb/cax_de.aspx?mlfb=3RA2832-2DG10\&lang=endersetation.siemens.com/bilddb/cax_de.aspx?mlfb=3RA2832-2DG10\&lang=endersetation.siemens.com/bilddb/cax_de.aspx?mlfb=3RA2832-2DG10\&lang=endersetation.siemens.com/bilddb/cax_de.aspx?mlfb=3RA2832-2DG10\&lang=endersetation.siemens.com/bilddb/cax_de.aspx?mlfb=3RA2832-2DG10\&lang=endersetation.siemens.com/bilddb/cax_de.aspx?mlfb=3RA2832-2DG10\&lang=endersetation.siemens.com/bilddb/cax_de.aspx?mlfb=3RA2832-2DG10\&lang=endersetation.siemens.com/bilddb/cax_de.aspx?mlfb=3RA2832-2DG10\&lang=endersetation.siemens.com/bilddb/cax_de.aspx?mlfb=3RA2832-2DG10&lang=endersetation.siemens.com/bilddb/cax_de.aspx?mlfb=3RA2832-2DG10&lang=endersetation.siemens.com/bilddb/cax_de.aspx?mlfb=3RA2832-2DG10&lang=endersetation.siemens.com/bilddb/cax_de.aspx?mlfb=3RA2832-2DG10&lang=endersetation.siemens.com/bilddb/cax_de.aspx.com/bildd$

Characteristic: Derating


https://support.industry.siemens.com/cs/ww/en/ps/3RA2832-2DG10/manual







last modified: 8/2/2022 🖸



Mouser Electronics

Authorized Distributor

Click to View Pricing, Inventory, Delivery & Lifecycle Information:

Siemens:

3RA28322DG10