SIEMENS

Data sheet

3RA2336-8XB30-1AL2



reversing contactor assembly, AC-3e/AC-3, 51 A, 22 kW / 400 V, 3-pole, 230 V AC, 50/60 Hz, screw terminal, electrical and mechanical interlock, auxiliary contacts: 2 x 1 NO

| | CIPUIO | |
|--|------------------------------|--|
| product brand name | SIRIUS | |
| product designation | Reversing contactor assembly | |
| product type designation | 3RA23 | |
| manufacturer's article number | | |
| 1 of the supplied contactor | <u>3RT2036-1AL20</u> | |
| 2 of the supplied contactor | <u>3RT2036-1AL20</u> | |
| of the supplied RS assembly kit | 3RA2933-2AA1 | |
| General technical data | | |
| size of contactor | S2 | |
| product extension auxiliary switch | Yes | |
| shock resistance at rectangular impulse | | |
| • at AC | 11.8g / 5 ms, 11.6g / 10 ms | |
| shock resistance with sine pulse | | |
| • at AC | 18.5g / 5 ms, 11.6g / 10 ms | |
| mechanical service life (operating cycles) | | |
| of contactor typical | 10 000 000 | |
| of the contactor with added auxiliary switch block typical | 10 000 000 | |
| reference code according to IEC 81346-2 | Q | |
| Substance Prohibitance (Date) | 10/01/2014 | |
| Ambient conditions | | |
| installation altitude at height above sea level maximum | 2 000 m | |
| ambient temperature | | |
| during operation | -25 +60 °C | |
| during storage | -55 +80 °C | |
| Main circuit | | |
| number of poles for main current circuit | 3 | |
| number of NO contacts for main contacts | 3 | |
| number of NC contacts for main contacts | 0 | |
| operating voltage | | |
| at AC-3 rated value maximum | 690 V | |
| at AC-3e rated value maximum | 690 V | |
| operational current | | |
| • at AC-3 | | |
| — at 400 V rated value | 51 A | |
| — at 500 V rated value | 51 A | |
| — at 690 V rated value | 24 A | |
| • at AC-3e | | |
| — at 400 V rated value | 51 A | |
| — at 500 V rated value | 51 A | |
| — at 690 V rated value | 24 A | |
| | | |

| operating power | |
|---|---|
| • at AC-3 | |
| — at 400 V rated value | 22 kW |
| — at 500 V rated value | 30 kW |
| — at 690 V rated value | 22 kW |
| • at AC-3e | |
| — at 400 V rated value | 22 kW |
| — at 690 V rated value | 22 kW |
| at AC-4 at 400 V rated value | 22 kW |
| operating frequency | EE KIV |
| • at AC-3 maximum | 800 1/h |
| at AC-3e maximum | 800 1/h |
| Control circuit/ Control | 000 1/11 |
| type of voltage of the control supply voltage | AC |
| control supply voltage 1 at AC | AC |
| | 220.1/ |
| at 50 Hz rated value at 60 Hz rated value | 230 V |
| | 230 V |
| operating range factor control supply voltage rated value of magnet coil at AC | |
| • at 50 Hz | 0.8 1.1 |
| • at 60 Hz | 0.85 1.1 |
| apparent pick-up power of magnet coil at AC | |
| • at 50 Hz | 210 VA |
| • at 60 Hz | 188 VA |
| inductive power factor with closing power of the coil | |
| • at 50 Hz | 0.69 |
| • at 60 Hz | 0.65 |
| apparent holding power of magnet coil at AC | 0.03 |
| • at 50 Hz | 17.2 VA |
| • at 60 Hz | |
| | 16.5 VA |
| inductive power factor with the holding power of the coil • at 50 Hz | 0.20 |
| | 0.36 |
| • at 60 Hz | 0.39 |
| Auxiliary circuit | |
| number of NC contacts for auxiliary contacts | 0 |
| • per direction of rotation | 0 |
| number of NO contacts for auxiliary contacts | |
| per direction of rotation | 1 |
| instantaneous contact | 2 |
| contact reliability of auxiliary contacts | < 1 error per 100 million operating cycles |
| UL/CSA ratings | |
| full-load current (FLA) for 3-phase AC motor | |
| at 480 V rated value | 52 A |
| at 600 V rated value | 52 A |
| yielded mechanical performance [hp] for 3-phase AC motor | |
| • at 220/230 V rated value | 15 hp |
| • at 460/480 V rated value | 40 hp |
| • at 575/600 V rated value | 50 hp |
| contact rating of auxiliary contacts according to UL | A600 / Q600 |
| Short-circuit protection | |
| design of the fuse link | |
| • for short-circuit protection of the main circuit | |
| — with type of coordination 1 required | gG NH 3NA, DIAZED 5SB, NEOZED 5SE: 160 A |
| — with type of assignment 2 required | gG NH 3NA, DIAZED 5SB, NEOZED 5SE: 80 A |
| for short-circuit protection of the auxiliary switch required | fuse gG: 10 A |
| Installation/ mounting/ dimensions | |
| mounting position | +/-180° rotation possible on vertical mounting surface; can be tilted forward and |
| | backward by +/- 22.5° on vertical mounting surface |
| fastening method | screw and snap-on mounting onto 35 mm DIN rail |
| height | 141 mm |
| width | 120 mm |
| | |

| depth | 130 mm |
|---|--|
| required spacing | 100 11111 |
| with side-by-side mounting | |
| — forwards | 10 mm |
| — backwards | 0 mm |
| — upwards | 10 mm |
| — downwards | 10 mm |
| — at the side | 10 mm |
| for grounded parts | 10 111111 |
| — forwards | 10 mm |
| — backwards | 0 mm |
| | 10 mm |
| — upwards | |
| — at the side | 10 mm |
| — downwards | 10 mm |
| • for live parts | 40 |
| — forwards | 10 mm |
| — backwards | 0 mm |
| — upwards | 10 mm |
| — downwards | 10 mm |
| — at the side | 10 mm |
| Connections/ Terminals | |
| type of electrical connection | |
| for main current circuit | screw-type terminals |
| for auxiliary and control circuit | screw-type terminals |
| at contactor for auxiliary contacts | Screw-type terminals |
| of magnet coil | Screw-type terminals |
| type of connectable conductor cross-sections for main contacts | |
| • solid | 2x (1 35 mm²), 1x (1 50 mm²) |
| solid or stranded | 2x (1 35 mm²), 1x (1 50 mm²) |
| finely stranded with core end processing | 2x (1 25 mm²), 1x (1 35 mm²) |
| type of connectable conductor cross-sections | |
| for auxiliary contacts | |
| — solid or stranded | 2x (0.5 1.5 mm²), 2x (0.75 2.5 mm²) |
| finely stranded with core end processing | 2x (0.5 1.5 mm²), 2x (0.75 2.5 mm²) |
| for AWG cables for auxiliary contacts | 2x (20 16), 2x (18 14) |
| Safety related data | |
| B10 value with high demand rate according to SN 31920 | 1 000 000 |
| proportion of dangerous failures | |
| with low demand rate according to SN 31920 | 40 % |
| with high demand rate according to SN 31920 | 73 % |
| failure rate [FIT] with low demand rate according to SN 31920 | 100 FIT |
| T1 value for proof test interval or service life according to IEC 61508 | 20 a |
| protection class IP on the front according to IEC 60529 | IP20 |
| touch protection on the front according to IEC 60529 | finger-safe, for vertical contact from the front |
| Communication/ Protocol | |
| product function bus communication | Yes |
| protocol is supported AS-Interface protocol | No |
| product function control circuit interface with IO link | No |
| Certificates/ approvals | |
| General Product Approval | Declaration of Conformity |
| | |



Confirmation









Test Certificates

Marine / Shipping











Marine / Shipping

other

Dangerous Good





Confirmation

Transport Information

Further information

Siemens has decided to exit the Russian market (see here).

https://press.siemens.com/global/en/pressrelease/siemens-wind-down-russian-business

Siemens is working on the renewal of the current EAC certificates.

Please contact your local Siemens office on the status of validity of the EAC certification if you intend to import or offer to supply these products to an EAC relevant market (other than the sanctioned EAEU member states Russia or Belarus).

Information on the packaging

https://support.industry.siemens.com/cs/ww/en/view/109813875

Information- and Downloadcenter (Catalogs, Brochures,...)

https://www.siemens.com/ic10

Industry Mall (Online ordering system)

https://mall.industry.siemens.com/mall/en/en/Catalog/product?mlfb=3RA2336-8XB30-1AL2

Cax online generator

 $\underline{\text{http://support.automation.siemens.com/WW/CAXorder/default.aspx?lang=en\&mlfb=3RA2336-8XB30-1AL2}$

Service&Support (Manuals, Certificates, Characteristics, FAQs,...)

https://support.industry.siemens.com/cs/ww/en/ps/3RA2336-8XB30-1AL2

Image database (product images, 2D dimension drawings, 3D models, device circuit diagrams, EPLAN macros, ...)

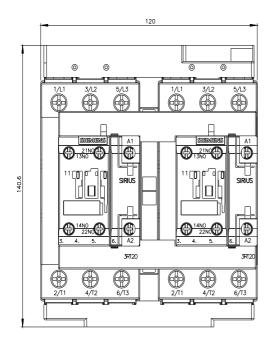
http://www.automation.siemens.com/bilddb/cax_de.aspx?mlfb=3RA2336-8XB30-1AL2&lang=en

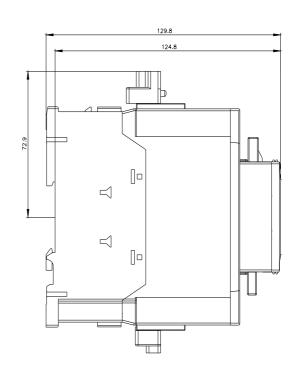
Characteristic: Tripping characteristics, I2t, Let-through current

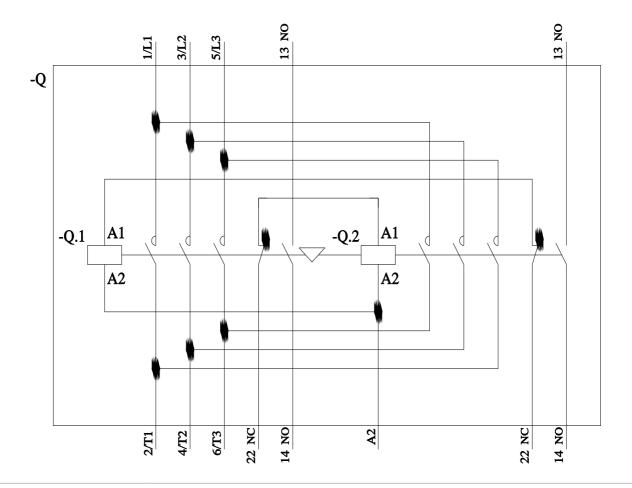
https://support.industry.siemens.com/cs/ww/en/ps/3RA2336-8XB30-1AL2/char

Further characteristics (e.g. electrical endurance, switching frequency)

http://www.automation.siemens.com/bilddb/index.aspx?view=Search&mlfb=3RA2336-8XB30-1AL2&objecttype=14&gridview=view1







last modified: 11/21/2022 🖸

Mouser Electronics

Authorized Distributor

Click to View Pricing, Inventory, Delivery & Lifecycle Information:

Siemens:

3RA23368XB301AL2