# Data sheet 3RA2220-1DB23-0BB4



Combination Starter Reversing FLA Range 2.2-3.2A 3 Pole 24VDC Coil S0 Open Type 1NO <(>&<)> 1NC Aux

product brand name	SIRIUS		
product designation	non-fused motor starter 3RA2		
design of the product	reversing starter		
manufacturer's article number			
of the supplied contactor	3RT2023-1BB40		
of the supplied circuit-breakers	3RV2011-1DA10		
<ul> <li>of the supplied RH assembly kit</li> </ul>	3RA2923-1BB1		
<ul> <li>of the supplied busbar adapter</li> </ul>	3RA2922-1AA00		
of the supplied link module	3RA2921-1BA00		
<ul> <li>of the supplied standard mounting rail adapter</li> </ul>	3RA2922-1AA00		
General technical data			
size of the circuit-breaker	S00		
size of load feeder	SO		
product extension auxiliary switch	Yes		
insulation voltage with degree of pollution 3 at AC rated value	690 V		
degree of pollution	3		
surge voltage resistance rated value	6 kV		
shock resistance according to IEC 60068-2-27	6g / 11 ms		
mechanical service life (operating cycles) of contactor typical	10 000 000		
type of assignment	2		
Ambient conditions			
ambient temperature			
<ul> <li>during operation</li> </ul>	-20 +60 °C		
during storage	-50 +80 °C		
during transport	-55 +80 °C		
Main circuit			
number of poles for main current circuit	3		
design of the switching contact	electromechanical		
adjustable current response value current of the current- dependent overload release	2.2 3.2 A		
operating voltage			
rated value	690 V		
at AC-3 rated value maximum	690 V		
operating frequency rated value	50 60 Hz		
operational current at AC-3 at 400 V rated value	2.7 A		
operating power at AC-3			
	1 100 W		
<ul> <li>at 400 V rated value</li> </ul>			
<ul><li>at 400 V rated value</li><li>at 500 V rated value</li></ul>	1 500 W		

rated value	24 V			
holding power of magnet coil at DC	5.9 V	V		
Auxiliary circuit	0.5 V			
number of NC contacts for auxiliary contacts	2			
number of NO contacts for auxiliary contacts	2			
Protective and monitoring functions				
trip class	CLA	SS 10		
design of the overload release	therr	nal (bimetallic)		
response value current of instantaneous short-circuit trip u	nit 41.6	A		
UL/CSA ratings				
full-load current (FLA) for 3-phase AC motor				
• at 480 V rated value	2.8 A			
at 600 V rated value	3.16	A		
yielded mechanical performance [hp]				
<ul> <li>for single-phase AC motor</li> </ul>				
<ul> <li>at 110/120 V rated value</li> </ul>	0.1 h	p		
— at 230 V rated value	0.25	hp		
• for 3-phase AC motor				
<ul> <li>at 200/208 V rated value</li> </ul>	0.5 h	p		
<ul> <li>at 220/230 V rated value</li> </ul>	0.75	hp		
— at 460/480 V rated value	1.5 h	p		
— at 575/600 V rated value	2 hp			
Short-circuit protection				
product function short circuit protection	Yes			
design of the short-circuit trip	mag	netic		
conditional short-circuit current (Iq)				
at 400 V according to IEC 60947-4-1 rated value	153	000 A		
Installation/ mounting/ dimensions				
mounting position	vertion			
fastening method		on fastening on 35 mm DIN rail		
height		265 mm		
width	90 m			
depth	130	mm		
required spacing				
for grounded parts	40			
— forwards		10 mm		
— backwards		0 mm		
— upwards		30 mm		
— at the side		9 mm		
— downwards	10 m	III		
• for live parts	40			
— forwards	10 m			
— backwards	0 mn			
— upwards — downwards	30 m			
— downwards — at the side	9 mr			
Connections/ Terminals	9 1111			
type of electrical connection for main current circuit	ecro	v-type terminals		
type of connectable conductor cross-sections for main con		10 mm², 2x (2.5 6 mm²)		
type of connectable conductor cross-sections for main contacts stranded		1 10 Hilli , 2A (2.0 0 Hilli )		
connectable conductor cross-section for main contacts finely stranded with core end processing		5 mm²		
Safety related data				
B10 value with high demand rate according to SN 31920	1 00	0 000		
proportion of dangerous failures with high demand rate according to SN 31920	73 %			
protection class IP on the front according to IEC 60529	P20			
touch protection on the front according to IEC 60529		r-safe, for vertical contact from the front		
Certificates/ approvals				
General Product Approval For us	e in hazard- cations	Declaration of Conformity	other	







Confirmation

### **Dangerous Good**

**Transport Information** 

#### **Further information**

Siemens has decided to exit the Russian market (see here).

https://press.siemens.com/global/en/pressrelease/siemens-wind-down-russian-business

## Siemens is working on the renewal of the current EAC certificates.

Please contact your local Siemens office on the status of validity of the EAC certification if you intend to import or offer to supply these products to an EAC relevant market (other than the sanctioned EAEU member states Russia or Belarus).

### Information on the packaging

https://support.industry.siemens.com/cs/ww/en/view/109813875

Information- and Downloadcenter (Catalogs, Brochures,...)

https://www.siemens.com/ic10

Industry Mall (Online ordering system)

https://mall.industry.siemens.com/mall/en/en/Catalog/product?mlfb=3RA2220-1DB23-0BB4

#### Cax online generator

 $\underline{\text{http://support.automation.siemens.com/WW/CAXorder/default.aspx?lang=en\&mlfb=3RA2220-1DB23-0BB4}$ 

Service&Support (Manuals, Certificates, Characteristics, FAQs,...)

https://support.industry.siemens.com/cs/ww/en/ps/3RA2220-1DB23-0BB4

Image database (product images, 2D dimension drawings, 3D models, device circuit diagrams, EPLAN macros, ...)

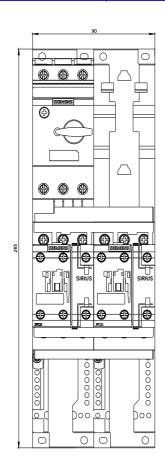
http://www.automation.siemens.com/bilddb/cax\_de.aspx?mlfb=3RA2220-1DB23-0BB4&lang=en

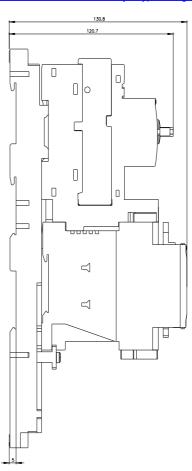
Characteristic: Tripping characteristics, I2t, Let-through current

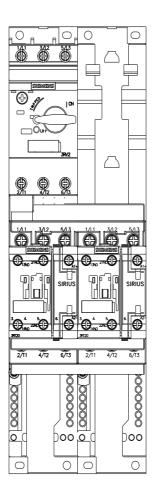
https://support.industry.siemens.com/cs/ww/en/ps/3RA2220-1DB23-0BB4/char

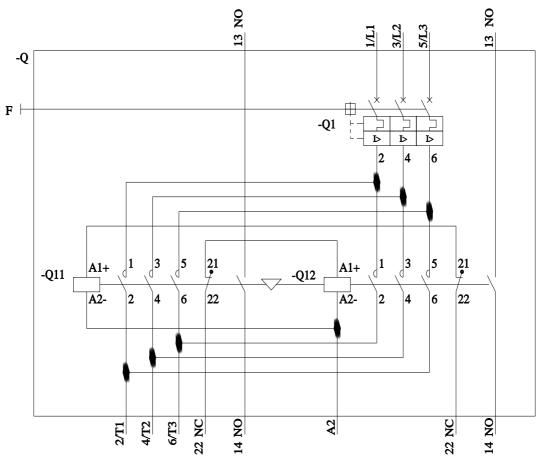
Further characteristics (e.g. electrical endurance, switching frequency)

http://www.automation.siemens.com/bilddb/index.aspx?view=Search&mlfb=3RA2220-1DB23-0BB4&objecttype=14&gridview=view1









last modified: 11/21/2022 🖸

# **Mouser Electronics**

**Authorized Distributor** 

Click to View Pricing, Inventory, Delivery & Lifecycle Information:

Siemens:

3RA22201DB230BB4