## SIEMENS

## Data sheet

## 3RA2215-0BA15-2BB4



FUSELESS MOTOR STARTER REVERSING OPERATION 600V AC SZ S00 0.14-0.2A 24V DC SCREW CONNECTION FOR SCREW MOUNTING OR 35 MM RAIL-MOUNTING TYPE OF COORDINATION 2 IQ = 150 KA ALSO FULFILLS TYPE OF COORDINATION 1 1NO+1NC (MSP) 1NC (PER CONTACTOR)

product brand name	SIRIUS				
product designation	non-fused motor starter 3RA2				
design of the product	reversing starter				
manufacturer's article number					
<ul> <li>of the supplied contactor</li> </ul>	<u>3RT2015-1BB42</u>				
<ul> <li>of the supplied circuit-breakers</li> </ul>	<u>3RV2011-0BA15</u>				
<ul> <li>of the supplied link module</li> </ul>	<u>3RA1921-1DA00</u>				
General technical data					
size of the circuit-breaker	S00				
size of load feeder	S00				
product extension auxiliary switch	Yes				
insulation voltage with degree of pollution 3 at AC rated value	690 V				
degree of pollution	3				
surge voltage resistance rated value	6 kV				
shock resistance according to IEC 60068-2-27	6g / 11 ms				
mechanical service life (operating cycles) of contactor typical	30 000 000				
type of assignment	2				
Ambient conditions					
ambient temperature					
during operation	-20 +60 °C				
during storage	-50 +80 °C				
during transport	-55 +80 °C				
Main circuit					
number of poles for main current circuit	3				
design of the switching contact	electromechanical				
adjustable current response value current of the current- dependent overload release	0.14 0.2 A				
operating voltage					
<ul> <li>rated value</li> </ul>	690 V				
<ul> <li>at AC-3 rated value maximum</li> </ul>	690 V				
operating frequency rated value	50 60 Hz				
operational current at AC-3 at 400 V rated value	0.2 A				
operating power at AC-3					
• at 400 V rated value	60 W				
• at 500 V rated value	60 W				
• at 690 V rated value	90 W				
Control circuit/ Control					
control supply voltage at DC					
rated value	24 V				
holding power of magnet coil at DC	4 W				

Auxiliary circuit					
number of NC contacts for auxiliary contacts	2				
number of NO contacts for auxiliary contacts	1				
Protective and monitoring functions					
trip class	CLASS 10				
design of the overload release	thermal (bimetallic)				
response value current of instantaneous short-circuit trip unit	2.6 A				
Short-circuit protection					
product function short circuit protection	Yes				
design of the short-circuit trip	magnetic				
conditional short-circuit current (Iq)					
• at 690 V according to IEC 60947-4-1 rated value	100 000 A				
<ul> <li>at 400 V according to IEC 60947-4-1 rated value</li> </ul>	153 000 A				
<ul> <li>at 500 V according to IEC 60947-4-1 rated value</li> </ul>	100 000 A				
Installation/ mounting/ dimensions					
mounting position	vertical				
fastening method	Snap-mounted to DIN rail or screw-mounted with additional push-in lug				
height	170 mm				
width	90 mm				
depth	97.1 mm				
required spacing					
for grounded parts					
— forwards	0 mm				
— loiwards	0 mm				
— upwards					
— at the side	20 mm				
— downwards	9 mm				
	10 mm				
<ul> <li>for live parts</li> <li>forwards</li> </ul>	0				
	0 mm				
— backwards	0 mm				
— upwards	20 mm				
— downwards	10 mm				
— at the side	9 mm				
Connections/ Terminals					
type of electrical connection for main current circuit	screw-type terminals				
type of connectable conductor cross-sections for main contacts stranded	0.5 4 mm², 2x (0.75 2.5 mm²)				
connectable conductor cross-section for main contacts finely stranded with core end processing	0.5 2.5 mm²				
Safety related data					
B10 value with high demand rate according to SN 31920	1 000 000				
proportion of dangerous failures with high demand rate according to SN 31920	73 %				
protection class IP on the front according to IEC 60529	IP20				
touch protection on the front according to IEC 60529	finger-safe, for vertical contact from the front				
Certificates/ approvals					
General Product Approval	For use in hazard- ous locations Declaration of Conformity				
	LIX LIX UK CE				
Test Certificates Marine / Shipp	bing				
Special Test Certific- ate ates/Test Report	URS PRS				

Subject to change without notice © Copyright Siemens

Marine / Shipping			other	Railway	Dangerous Good	
RINA	KMRS	DNV-GL	<u>Confirmation</u>	Vibration and Shock	Transport Information	
Further information Siemens has decided to exit the Russian market (see here). https://press.siemens.com/global/en/pressrelease/siemens-wind-down-russian-business						
Siemens is working on the renewal of the current EAC certificates. Please contact your local Siemens office on the status of validity of the EAC certification if you intend to import or offer to supply these products to an EAC relevant market (other than the sanctioned EAEU member states Russia or Belarus). Information on the packaging						
•	siemens.com/cs/ww/en/v	iew/109813875				

Information- and Downloadcenter (Catalogs, Brochures,...)

https://www.siemens.com/ic10

Industry Mall (Online ordering system)

https://mall.industry.siemens.com/mall/en/en/Catalog/product?mlfb=3RA2215-0BA15-2BB4

Cax online generator

http://support.automation.siemens.com/WW/CAXorder/default.aspx?lang=en&mlfb=3RA2215-0BA15-2BB4

Service&Support (Manuals, Certificates, Characteristics, FAQs,...) https://support.industry.siemens.com/cs/ww/en/ps/3RA2215-0BA15-2BB4

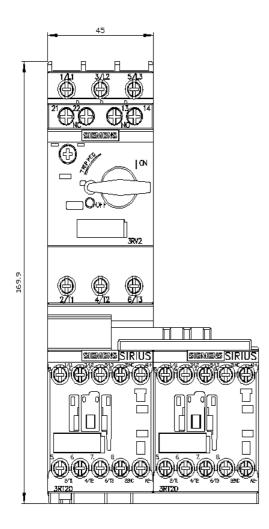
Image database (product images, 2D dimension drawings, 3D models, device circuit diagrams, EPLAN macros, ...)

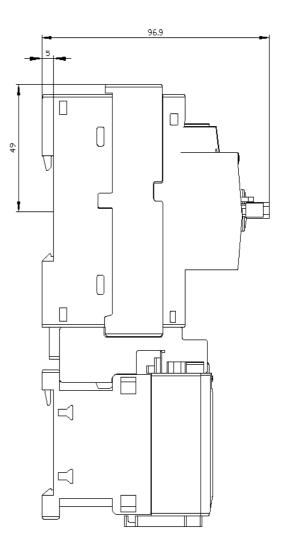
http://www.automation.siemens.com/bilddb/cax\_de.aspx?mlfb=3RA2215-0BA15-2BB4&lang=en

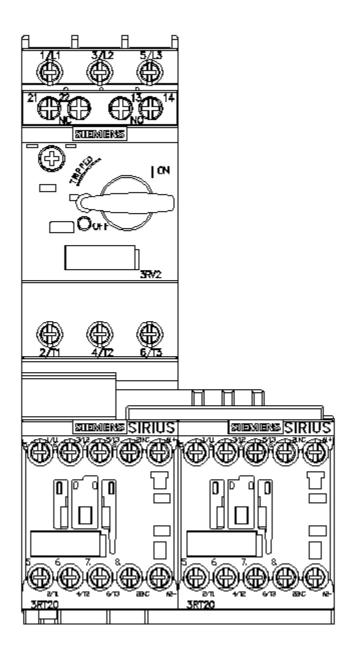
Characteristic: Tripping characteristics, I<sup>2</sup>t, Let-through current

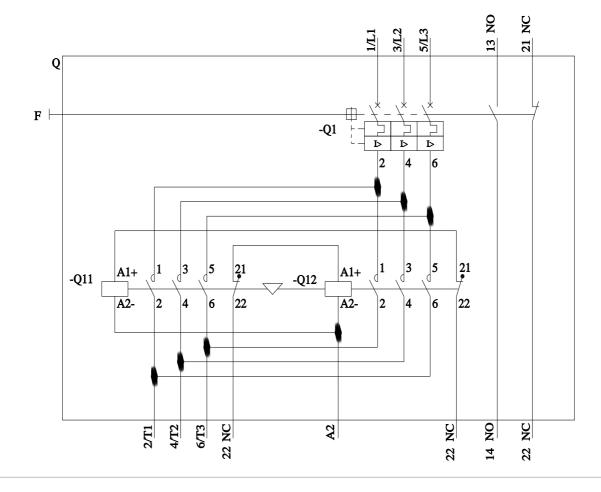
https://support.industry.siemens.com/cs/ww/en/ps/3RA2215-0BA15-2BB4/char

Further characteristics (e.g. electrical endurance, switching frequency) http://www.automation.siemens.com/bilddb/index.aspx?view=Search&mlfb=3RA2215-0BA15-2BB4&objecttype=14&gridview=view1









last modified:

12/15/2020 🖸

## **Mouser Electronics**

Authorized Distributor

Click to View Pricing, Inventory, Delivery & Lifecycle Information:

Siemens: 3RA22150BA152BB4