## 3RA2210-0BH15-2AP0

**Data sheet** 



Load feeder fuseless, Reversing duty 400 V AC, Size S00 0.14...0.20 A 230 V AC Spring-type terminal for 60 mm busbar systems (also fulfills type of coordination 1) Type of coordination 2, lq = 150 kA 1 NC (contactor)

product brand name	SIRIUS
product designation	Reversing starter
design of the product	for 60 mm busbars
product type designation	3RA22
manufacturer's article number	
<ul> <li>of the supplied contactor</li> </ul>	3RT2015-2AP02
<ul> <li>of the supplied circuit-breakers</li> </ul>	3RV2011-0BA20
<ul> <li>of the supplied RS assembly kit</li> </ul>	3RA2913-1DB2
<ul> <li>of the supplied link module</li> </ul>	3RA2911-2AA00
General technical data	
size of the circuit-breaker	S00
size of load feeder	S00
power loss [W] for rated value of the current	
<ul> <li>at AC in hot operating state per pole</li> </ul>	2 W
<ul> <li>without load current share typical</li> </ul>	4.2 W
insulation voltage with degree of pollution 3 at AC rated value	690 V
surge voltage resistance rated value	6 kV
degree of protection NEMA rating	other
shock resistance according to IEC 60068-2-27	6g / 11 ms
mechanical service life (operating cycles) of contactor typical	30 000 000
type of assignment	2
reference code according to IEC 81346-2:2019	Q
Substance Prohibitance (Date)	10/01/2009
SVHC substance name	Lead - 7439-92-1
Weight	1.761 kg
Ambient conditions	
ambient temperature	
<ul> <li>during operation</li> </ul>	-20 +60 °C
during storage	-50 +80 °C
during transport	-50 +80 °C
temperature compensation	-20 +60 °C
relative humidity during operation	10 95 %
Main circuit	
number of poles for main current circuit	3
design of the switching contact	electromechanical
adjustable current response value current of the current- dependent overload release	0.14 0.2 A
operating voltage	
rated value	690 V
<ul> <li>at AC-3 rated value maximum</li> </ul>	690 V

at AC-3e rated value maximum	690 V
operating frequency rated value	50 60 Hz
operational current	00 00 112
at AC-3 at 400 V rated value	0.2 A
at AC-3e at 400 V rated value	0.2 A
operating power	
• at AC-3	
— at 400 V rated value	60 W
• at AC-3e	
— at 400 V rated value	60 W
Control circuit/ Control	
type of voltage of the control supply voltage	AC
control supply voltage at AC	
at 50 Hz rated value	230 V
at 60 Hz rated value	230 V
apparent holding power of magnet coil at AC	4.2 VA
● at 50 Hz	4.2 VA
● at 60 Hz	3.3 VA
inductive power factor with the holding power of the coil	0.25
● at 50 Hz	0.25
● at 60 Hz	0.25
Auxiliary circuit	
product extension auxiliary switch	Yes
Protective and monitoring functions	
trip class	CLASS 10
design of the overload release	thermal (bimetallic)
response value current of instantaneous short-circuit trip unit	2.6 A
UL/CSA ratings	
full-load current (FLA) for 3-phase AC motor	
• at 480 V rated value	0.2 A
at 600 V rated value	0.2 A
Short-circuit protection	
product function short circuit protection	Yes
design of the short-circuit trip	magnetic
conditional short-circuit current (Iq)	
at 400 V according to IEC 60947-4-1 rated value	150 000 A
Installation/ mounting/ dimensions	
mounting position	vertical
fastening method	for snapping onto 60 mm busbar systems
height	260 mm
width	90 mm
depth	155 mm
required spacing	
- for everyaded newto	
for grounded parts     forwards	32 mm
— forwards	32 mm
— forwards — backwards	0 mm
<ul><li>forwards</li><li>backwards</li><li>upwards</li></ul>	0 mm 50 mm
<ul><li>forwards</li><li>backwards</li><li>upwards</li><li>at the side</li></ul>	0 mm 50 mm 10 mm
<ul> <li>forwards</li> <li>backwards</li> <li>upwards</li> <li>at the side</li> <li>downwards</li> </ul>	0 mm 50 mm
<ul> <li>forwards</li> <li>backwards</li> <li>upwards</li> <li>at the side</li> <li>downwards</li> <li>for live parts</li> </ul>	0 mm 50 mm 10 mm
<ul> <li>— forwards</li> <li>— backwards</li> <li>— upwards</li> <li>— at the side</li> <li>— downwards</li> <li>● for live parts</li> <li>— forwards</li> </ul>	0 mm 50 mm 10 mm
<ul> <li>forwards</li> <li>backwards</li> <li>upwards</li> <li>at the side</li> <li>downwards</li> <li>for live parts</li> <li>forwards</li> <li>backwards</li> </ul>	0 mm 50 mm 10 mm 10 mm
<ul> <li>— forwards</li> <li>— backwards</li> <li>— upwards</li> <li>— at the side</li> <li>— downwards</li> <li>● for live parts</li> <li>— forwards</li> </ul>	0 mm 50 mm 10 mm 10 mm 0 mm
<ul> <li>forwards</li> <li>backwards</li> <li>upwards</li> <li>at the side</li> <li>downwards</li> <li>for live parts</li> <li>forwards</li> <li>backwards</li> <li>upwards</li> </ul>	0 mm 50 mm 10 mm 10 mm 0 mm 50 mm
<ul> <li>forwards</li> <li>backwards</li> <li>upwards</li> <li>at the side</li> <li>downwards</li> <li>for live parts</li> <li>forwards</li> <li>backwards</li> <li>upwards</li> <li>downwards</li> <li>at the side</li> </ul>	0 mm 50 mm 10 mm 10 mm 32 mm 0 mm 50 mm 10 mm
<ul> <li>forwards</li> <li>backwards</li> <li>upwards</li> <li>at the side</li> <li>downwards</li> <li>for live parts</li> <li>forwards</li> <li>backwards</li> <li>upwards</li> <li>downwards</li> </ul>	0 mm 50 mm 10 mm 10 mm 32 mm 0 mm 50 mm 10 mm
— forwards — backwards — upwards — at the side — downwards  • for live parts — forwards — backwards — upwards — downwards — at the side  Connections/ Terminals	0 mm 50 mm 10 mm 10 mm 32 mm 0 mm 50 mm 10 mm
— forwards — backwards — upwards — at the side — downwards • for live parts — forwards — backwards — upwards — upwards — downwards — at the side  Connections/ Terminals  type of electrical connection	0 mm 50 mm 10 mm 10 mm 0 mm 50 mm 10 mm 10 mm 10 mm
- forwards - backwards - upwards - at the side - downwards  • for live parts - forwards - backwards - backwards - upwards - downwards - at the side  Connections/ Terminals  type of electrical connection • for main current circuit	0 mm 50 mm 10 mm 10 mm 32 mm 0 mm 50 mm 10 mm 10 mm 10 mm

product function suitable for safety function	Yes
Electrical Safety	
touch protection on the front according to IEC 60529	finger-safe, for vertical contact from the front
Communication/ Protocol	
protocol is supported	
<ul> <li>PROFINET IO protocol</li> </ul>	No
PROFIsafe protocol	No
protocol is supported AS-Interface protocol	No

Approvals Certificates

**General Product Approval** 

For use in hazardous locations

**Test Certificates** 











Type Test Certificates/Test Report

**Test Certificates** 

Marine / Shipping

Special Test Certific-











Marine / Shipping

other

Railway

**Environment** 





Confirmation

Special Test Certificate

**Environmental Con**firmations

## Further information

Information on the packaging

https://support.industry.siemens.com/cs/ww/en/view/109813875

Information- and Downloadcenter (Catalogs, Brochures,...)

https://www.siemens.com/ic10

Industry Mall (Online ordering system)

https://mall.industry.siemens.com/mall/en/en/Catalog/product?mlfb=3RA2210-0BH15-2AP0

Cax online generator

http://support.automation.siemens.com/WW/CAXorder/default.aspx?lang=en&mlfb=3RA2210-0BH15-2AP0

Service&Support (Manuals, Certificates, Characteristics, FAQs,...)

https://support.industry.siemens.com/cs/ww/en/ps/3RA2210-0BH15-2AP0

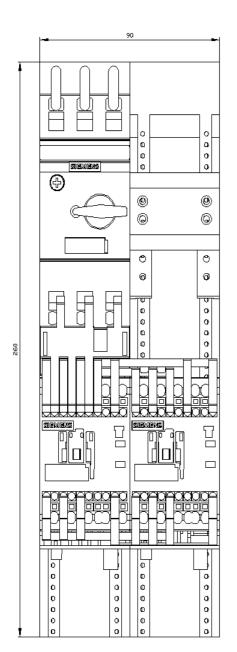
Image database (product images, 2D dimension drawings, 3D models, device circuit diagrams, EPLAN macros, ...)

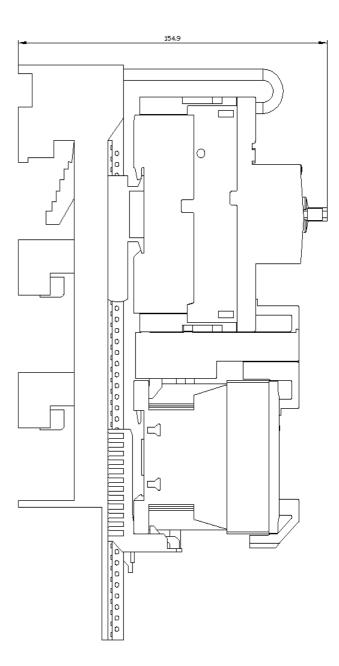
http://www.automation.siemens.com/bilddb/cax\_de.aspx?mlfb=3RA2210-0BH15-2AP0&lang=en

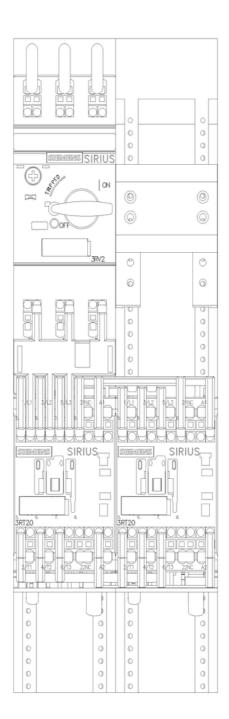
Characteristic: Tripping characteristics, I2t, Let-through current

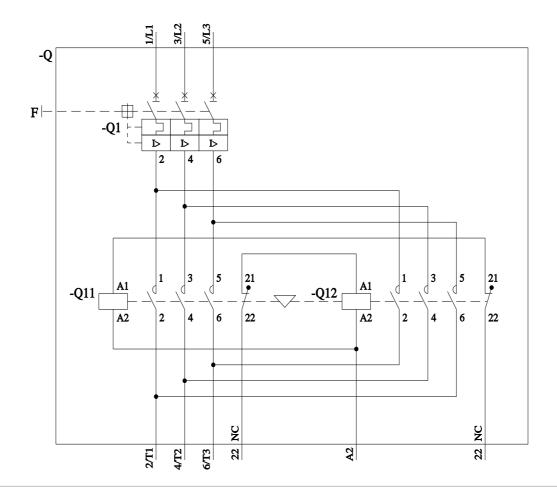
https://support.industry.siemens.com/cs/ww/en/ps/3RA2210-0BH15-2AP0/char

Further characteristics (e.g. electrical endurance, switching frequency)
http://www.automation.siemens.com/bilddb/index.aspx?view=Search&mlfb=3RA2210-0BH15-2AP0&objecttype=14&gridview=view1









last modified: 4/1/2025 🖸

## **Mouser Electronics**

**Authorized Distributor** 

Click to View Pricing, Inventory, Delivery & Lifecycle Information:

## Siemens:

3RA22100BH152AP0