SIEMENS

Data sheet

3RA2125-0GA23-0AK6



Fuseless motor starter Direct start 600VAC Size S0 0.45-0.63A 110/120VAC 50/60HZ screw connection For screw mounting Or 35 mm rail-mounting Type of coordination 2 IQ = 150 KA Also full fills type Of coordination 1 1NO+1NC (MSP) 1NO+1NC (contactor)

product brand name	SIRIUS
product designation	non-fused motor starter 3RA2
design of the product	direct starter
manufacturer's article number	
 of the supplied contactor 	<u>3RT2023-1AK60</u>
 of the supplied circuit-breakers 	<u>3RV2011-0GA15</u>
 of the supplied link module 	<u>3RA2921-1AA00</u>
General technical data	
size of the circuit-breaker	S00
size of load feeder	S0
product extension auxiliary switch	Yes
insulation voltage with degree of pollution 3 at AC rated value	690 V
degree of pollution	3
surge voltage resistance rated value	6 kV
shock resistance according to IEC 60068-2-27	6g / 11 ms
mechanical service life (operating cycles) of contactor typical	10 000 000
type of assignment	2
Weight	0.76 kg
Ambient conditions	
ambient temperature	
during operation	-20 +60 °C
during storage	-50 +80 °C
during transport	-55 +80 °C
Main circuit	
number of poles for main current circuit	3
design of the switching contact	electromechanical
adjustable current response value current of the current- dependent overload release	0.45 0.63 A
operating voltage	
rated value	690 V
 at AC-3 rated value maximum 	690 V
operating frequency rated value	50 60 Hz
operational current at AC-3 at 400 V rated value	0.6 A
operating power at AC-3	
• at 400 V rated value	180 W
• at 500 V rated value	180 W
• at 690 V rated value	250 W
Control circuit/ Control	
control supply voltage at AC	
• at 50 Hz rated value	110 V

Confirmation UK CE CE C-Konf.	ERIC Ex
General Product Approval	ous locations other
	For use in hazard-
touch protection on the front according to IEC 60529 Approvals Certificates	finger-safe, for vertical contact from the front
protection class IP on the front according to IEC 60529	IP20
Electrical Safety	1020
B10 value with high demand rate according to SN 31920	1 000 000
according to SN 31920	
proportion of dangerous failures with high demand rate	73 %
stranded with core end processing Safety related data	
connectable conductor cross-section for main contacts finely	1 6 mm²
type of connectable conductor cross-sections for main contacts stranded	1 10 mm², 2x (2.5 6 mm²)
type of electrical connection for main current circuit	screw-type terminals
Connections/ Terminals	
— at the side	9 mm
— downwards	10 mm
— upwards	30 mm
— borwards	0 mm
 for live parts forwards 	10 mm
— downwards	10 mm
— at the side	9 mm
— upwards	30 mm
— backwards	0 mm
— forwards	10 mm
for grounded parts	
required spacing	
depth	97.1 mm
width	45 mm
height	193.1 mm
fastening method	Snap-mounted to DIN rail or screw-mounted with additional push-in lug
mounting position	vertical
nstallation/ mounting/ dimensions	
• at 400 V according to IEC 60947-4-1 rated value	153 000 A
conditional short-circuit current (lq)	
design of the short-circuit trip	magnetic
product function short circuit protection	Yes
response value current of instantaneous short-circuit trip unit Short-circuit protection	6.19 A
design of the overload release	thermal (bimetallic) 8.19 A
trip class	CLASS 10
Protective and monitoring functions	
number of NO contacts for auxiliary contacts	2
number of NC contacts for auxiliary contacts	2
Auxiliary circuit	
inductive power factor with the holding power of the coil	0.28
apparent holding power of magnet coil at AC	7.2 VA
at 60 Hz rated value	96 132 V
at 60 Hz rated value	120 V
 at 50 Hz rated value 	88 121 V

Environmental Con-

Further information

Information on the packaging

https://support.industry.siemens.com/cs/ww/en/view/109813875 Information- and Downloadcenter (Catalogs, Brochures,...)

https://www.siemens.com/ic10

Industry Mall (Online ordering system)

https://mall.industry.siemens.com/mall/en/en/Catalog/product?mlfb=3RA2125-0GA23-0AK6

Cax online generator

http://support.automation.siemens.com/WW/CAXorder/default.aspx?lang=en&mlfb=3RA2125-0GA23-0AK6

Service&Support (Manuals, Certificates, Characteristics, FAQs,...)

https://support.industry.siemens.com/cs/ww/en/ps/3RA2125-0GA23-0AK6

Image database (product images, 2D dimension drawings, 3D models, device circuit diagrams, EPLAN macros, ...)

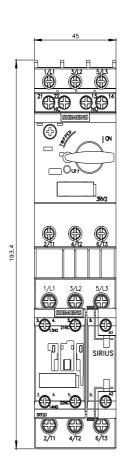
http://www.automation.siemens.com/bilddb/cax_de.aspx?mlfb=3RA2125-0GA23-0AK6&lang=en

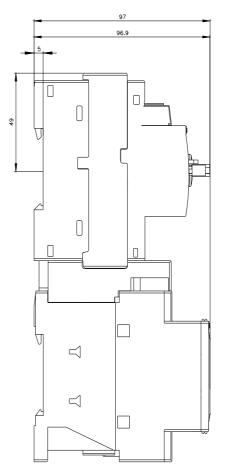
Characteristic: Tripping characteristics, I²t, Let-through current

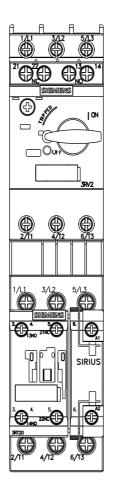
https://support.industry.siemens.com/cs/ww/en/ps/3RA2125-0GA23-0AK6/char

Further characteristics (e.g. electrical endurance, switching frequency)

http://www.automation.siemens.com/bilddb/index.aspx?view=Search&mlfb=3RA2125-0GA23-0AK6&objecttype=14&gridview=view1







last modified:

12/15/2020 🖸

Mouser Electronics

Authorized Distributor

Click to View Pricing, Inventory, Delivery & Lifecycle Information:

Siemens:

3RA21250GA230AK6