SIEMENS

Data sheet 3LD5820-0TK11



SENTRON, Molded case switch 3LD5 UL, Main switch, 3-pole, certified according to UL489 UL60947-4-1 and IEC60947-3, UL: 150A, SCCR 50kA at 480VAC, Operating power at 480VAC 3-phase: 100hp, IEC: 160A, Operating power at AC-23A at 400V: 75kW, front-mounted, rotary operating mechanism, black, 4-hole mounting of the handle, incl. terminal covers for the infeed side

Model		
product brand name	SENTRON	
product designation	Switch disconnector	
design of the product	Main switch	
display version for switch position indicator manual operation	1 ON - 0 OFF	
type of switch	front mounted	
design of the actuating element	selector switch	
color of the actuating element	black	
design of handle	knob-operated mechanism, black	
type of the driving mechanism motor drive	No	
General technical data		
number of poles	3	
size of switch disconnector	3	
mechanical service life (operating cycles) typical	100 000	
electrical endurance (operating cycles)		
• at AC-23 A at 690 V	6 000	
operating frequency maximum	50 1/h	
degree of pollution	3	
Voltage		
insulation voltage rated value	690 V	
surge voltage resistance rated value	6 kV	
operating voltage		
at AC rated value	690 V	
operating frequency rated value		
• minimum	50 Hz	
• maximum	60 Hz	
Protection class		
protection class IP	IP65	
degree of protection NEMA rating	1, 3R, 4X, 12	
protection class IP on the front	IP65	
Dissipation		
power loss [W] for rated value of the current at AC in hot operating state per pole	36 W	
Main circuit		
operational current		
at AC-21 at 690 V rated value	160 A	
• at AC-21 A at 240 V rated value	160 A	
 at AC-21 A at 400 V rated value 	160 A	
• at AC-21 A at 440 V rated value	160 A	

a at AC 22 A at 400 V rated value	160 A
at AC-23 A at 400 V rated value operating power	100 A
at AC-23 A at 240 V rated value	45 kW
	75 kW
at AC-23 A at 440 V rated value at AC-23 A at 600 V rated value	75 kW
at AC-23 A at 690 V rated value at AC-23 at 340 V rated value	
at AC-3 at 240 V rated value	45 kW
at AC-3 at 400 V rated value	75 kW
at AC-3 at 690 V rated value	45 kW
Auxiliary circuit	
number of CO contacts for auxiliary contacts	0
number of NC contacts for auxiliary contacts	0
number of NO contacts for auxiliary contacts	0
operating voltage of auxiliary contacts at AC maximum	500 V
continuous current of the auxiliary contact rated value	10 A
insulation voltage of the auxiliary switch rated value	500 V
Suitability	
suitability for use main switch	Yes
suitability for use switch disconnector	Yes
suitability for use EMERGENCY OFF switch	No
suitability for use safety switch	Yes
suitability for use maintenance/repair switch	Yes
Product details	
product feature can be locked into OFF position	Yes
accessories	
product extension optional	
motor drive	No
voltage trigger	No
number of connectable NC contacts for auxiliary contacts attachable maximum	3
number of connectable NO contacts for auxiliary contacts attachable maximum	3
number of connectable CO contacts for auxiliary contacts attachable maximum	0
number of bracket locks maximum	3
hasp thickness of the bracket locks	5 7.5 mm
Short circuit	
conditional short-circuit current with line-side fuse protection	
 at 440 V by gG fuse rated value 	50 kA
at 690 V by gG fuse rated value	30 kA
let-through current with closed switch	
 at 240 V for combination switch + gG fuse maximum 	16 kA
 at 440 V for combination switch + gG fuse maximum 	16 kA
 at 690 V for combination switch + gG fuse maximum permissible 	15 kA
I2t value with closed switch	
• at 240 V for combination switch + gG fuse maximum	223 kA2.s
• at 440 V for combination switch + gG fuse maximum	223 kA2.s
• at 690 V for combination switch + gG fuse maximum	223 kA2.s
design of the fuse link	
• for short-circuit protection of the main circuit required	Fuse gG: 160 A
for short-circuit protection of the auxiliary switch required	fuse gL/gG: 10 A
operational current of upstream fuse rated value	160 A
according UL	
operational current at AC according to UL 489/UL 60947-4-1 rated value	150 A
operational current at AC according to UL 508/UL 60947-4-1 rated value	150 A
operating voltage at AC at 50/60 Hz according to UL 489 rated value	480 V
operating voltage at AC at 50/60 Hz according to UL 508/UL 60947-4-1 rated value	480 V
active power [hp] at AC at 480 V according to UL 508/UL	100

60947-4-1 rated value	
short-time withstand current (SCCR) at 480 V according to UL 508/UL 60947-4-1 and UL 489	50 kA
continuous current of upstream fuse according to UL rated value	150 A
type of fuse according to UL	Class J
Connections	
AWG number as coded connectable conductor cross section solid maximum	
•	1
•	4/0
AWG number as coded connectable conductor cross section solid according to UL 489	
• minimum	1
maximum	4/0
AWG number as coded connectable conductor cross section solid according to CSA C22.2 No. 5-16	
• minimum	3
maximum	2/0
type of connectable conductor cross-sections for copper conductor	
• solid	1x (16185mm²)
 finely stranded with core end processing 	1x (16150mm²)
• stranded	1x (16185mm²)
type of connectable conductor cross-sections for auxiliary contacts	
• solid	lateral auxiliary switch 2x (0,75 2,5mm²), 1x 4mm²; front auxiliary switch 1x (0,75 2,5mm²)
 finely stranded with core end processing 	lateral auxiliary switch 2x (0,75 1,5mm²), 1x 2,5mm²; front auxiliary switch 1x 2,5mm²
stranded	lateral auxiliary switch 2x (0,75 2,5mm²), 1x 4mm²; front auxiliary switch 1x (0,75 2,5mm²)
type of electrical connection	
for main current circuit	box terminal
for auxiliary contacts	connection terminals
Mechanical Design	
height	178 mm
width	113 mm
depth	93 mm
type of device	fixed mounting
fastening method	Built-in unit fixed-mounted version
fastening method	Voo
4-hole front mounting front mounting with control attachment	Yes
 front mounting with central attachment rail mounting 	No No
net weight	1 650 g
Environmental conditions	1 000 g
ambient temperature during operation	
minimum	-25 °C
maximum	55 °C
ambient temperature during storage	
minimum	-25 °C
• maximum	55 °C
Approvals Certificates	
General Product Approval	
Ochoral i Toddot Approval	





Confirmation





Miscellaneous

General Product Approval **Test Certificates** Marine / Shipping other Environment





Environment

Environmental Con-firmations

Environmental Con-firmations

Information on the packaging

https://support.industry.siemens.com/cs/ww/en/view/109813875

Information- and Downloadcenter (Catalogs, Brochures,...)

http://www.siemens.com/lowvoltage/catalogs

Industry Mall (Online ordering system)

https://mall.industry.siemens.com/mall/en/en/Catalog/product?mlfb=3LD5820-0TK11

Service&Support (Manuals, Certificates, Characteristics, FAQs,...)

https://support.industry.siemens.com/cs/ww/en/ps/3LD5820-0TK11

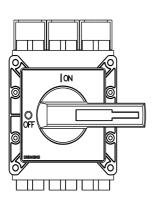
Image database (product images, 2D dimension drawings, 3D models, device circuit diagrams, ...) http://www.automation.siemens.com/bilddb/cax_en.aspx?mlfb=3LD5820-0TK11

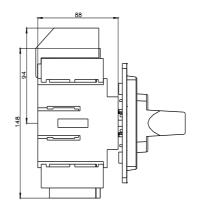
CAx-Online-Generator

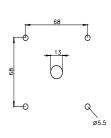
http://www.siemens.com/cax

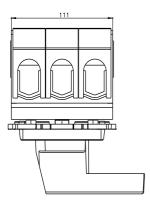
Tender specifications

http://www.siemens.com/specifications









last modified:

12/13/2023

Mouser Electronics

Authorized Distributor

Click to View Pricing, Inventory, Delivery & Lifecycle Information:

Siemens:

3LD58200TK11