SIEMENS

Data sheet

3LD5220-0TK13



SENTRON, Molded case switch 3LD5 UL, Emergency switching-off, 3-pole, certified according to UL489 UL60947-4-1 and IEC60947-3, UL: 60A, SCCR 50kA at 480VAC, Operating power at 480VAC 3-phase: 40hp, IEC: 63A, Operating power at AC-23A at 400V: 30kW, front-mounted, rotary operating mechanism, red/yellow, 4-hole mounting of the handle, incl. terminal covers for the infeed side

Model		
product brand name	SENTRON	
product designation	Switch disconnector	
design of the product	EMERGENCY-STOP switch	
display version for switch position indicator manual operation	1 ON - 0 OFF	
type of switch	front mounted	
design of the actuating element	Short rotary knob	
color of the actuating element	red	
design of handle	rotary operating mechanism, red/yellow	
type of the driving mechanism motor drive	No	
General technical data		
number of poles	3	
size of switch disconnector	2	
mechanical service life (operating cycles) typical	100 000	
electrical endurance (operating cycles)		
• at AC-23 A at 690 V	6 000	
operating frequency maximum	50 1/h	
degree of pollution	3	
Voltage		
insulation voltage rated value	690 V	
surge voltage resistance rated value	6 kV	
operating voltage		
• at AC rated value	690 V	
operating frequency rated value		
• minimum	50 Hz	
• maximum	60 Hz	
Protection class		
protection class IP	IP65	
degree of protection NEMA rating	1, 3R, 4X, 12	
protection class IP on the front	IP65	
Dissipation		
power loss [W] for rated value of the current at AC in hot operating state per pole	7.5 W	
Main circuit		
operational current		
• at AC-21 at 690 V rated value	63 A	
• at AC-21 A at 240 V rated value	63 A	
• at AC-21 A at 400 V rated value	63 A	
• at AC-21 A at 440 V rated value	63 A	
• at AC-23 A at 400 V rated value	63 A	

operating power	
• at AC-23 A at 240 V rated value	18.5 kW
 at AC-23 A at 400 V rated value 	30 kW
 at AC-23 A at 440 V rated value 	30 kW
 at AC-23 A at 690 V rated value 	37 kW
 at AC-3 at 240 V rated value 	18.5 kW
 at AC-3 at 400 V rated value 	30 kW
• at AC-3 at 690 V rated value	30 kW
Auxiliary circuit	
number of CO contacts for auxiliary contacts	0
number of NC contacts for auxiliary contacts	0
number of NO contacts for auxiliary contacts	0
operating voltage of auxiliary contacts at AC maximum	500 V
continuous current of the auxiliary contact rated value	10 A
insulation voltage of the auxiliary switch rated value	500 V
Suitability	
suitability for use	
main switch	Yes
switch disconnector	Yes
EMERGENCY OFF switch	Yes
 safety switch 	Yes
maintenance/repair switch	Yes
Product details	
product feature can be locked into OFF position	Yes
accessories	
product extension optional	
motor drive	No
voltage trigger	No
number of connectable NC contacts for auxiliary contacts attachable maximum	3
number of connectable NO contacts for auxiliary contacts attachable maximum	3
number of connectable CO contacts for auxiliary contacts attachable maximum	0
number of bracket locks maximum	3
hasp thickness of the bracket locks	4 6 mm
Short circuit	
conditional short-circuit current with line-side fuse protection	
• at 440 V by gG fuse rated value	50 kA
• at 690 V by gG fuse rated value	50 kA
let-through current with closed switch	
at 240 V for combination switch + gG fuse maximum	8 kA
• at 440 V for combination switch + gG fuse maximum	8 kA
 at 440 V for combination switch + gG fuse maximum at 690 V for combination switch + gG fuse maximum 	7 kA
permissible	
I2t value with closed switch	
• at 240 V for combination switch + gG fuse maximum	30 kA2.s
• at 440 V for combination switch + gG fuse maximum	30 kA2.s
 at 690 V for combination switch + gG fuse maximum 	24 kA2.s
design of the fuse link	
for short-circuit protection of the main circuit required	fuse gL/gG: 63 A
 for short-circuit protection of the auxiliary switch required 	fuse gL/gG: 10 A
operational current of upstream fuse rated value	63 A
according UL	
operational current at AC according to UL 489/UL 60947-4-1 rated value	60 A
operational current at AC according to UL 508/UL 60947-4-1 rated value	60 A
operating voltage at AC at 50/60 Hz according to UL 489 rated value	480 V
operating voltage at AC at 50/60 Hz according to UL 508/UL 60947-4-1 rated value	480 V
active power [hp] at AC at 480 V according to UL 508/UL 60947-	30

4.4 reteduction	-
4-1 rated value	
short-time withstand current (SCCR) at 480 V according to UL 508/UL 60947-4-1 and UL 489	50 kA
continuous current of upstream fuse according to UL rated value	60 A
type of fuse according to UL	Class J
Connections	
AWG number as coded connectable conductor cross section	
solid	
• maximum	1
• minimum	12
AWG number as coded connectable conductor cross section solid according to UL 489	
• minimum	12
• maximum	1
AWG number as coded connectable conductor cross section solid according to CSA C22.2 No. 5-16	
• minimum	10
• maximum	4
type of connectable conductor cross-sections for copper conductor	
• solid	1x (450mm²)
 finely stranded with core end processing 	1x (435mm²)
• stranded	1x (450mm²)
type of connectable conductor cross-sections for auxiliary contacts	
• solid	lateral auxiliary switch 2x (0,75 2,5mm ²), 1x 4mm ² ; front auxiliary switch 1x (0,75 2,5mm ²)
• finely stranded with core end processing	lateral auxiliary switch 2x (0,75 1,5mm ²), 1x 2,5mm ² ; front auxiliary switch 1x 2,5mm ²
• stranded	lateral auxiliary switch 2x (0,75 2,5mm ²), 1x 4mm ² ; front auxiliary switch 1x (0,75 2,5mm ²)
type of electrical connection	
 for main current circuit 	box terminal
 for auxiliary contacts 	connection terminals
/lechanical Design	
height	104 mm
width	90 mm
depth	108 mm
type of device	fixed mounting
fastening method	Built-in unit fixed-mounted version
fastening method	
 4-hole front mounting 	Yes
 front mounting with central attachment 	No
rail mounting	No
net weight	380 g
Environmental conditions	
ambient temperature during operation	
minimum	-25 °C
• maximum	55 °C
ambient temperature during storage	
minimum	-25 °C
• maximum	55 °C
General Product Approval	Declaration of Conformity
Constant rounder upproved	Dodatation of domonity
Confirmation	
(SP) (Ui)	
CSA UL	EG-Konf.
other	
Confirmation Miscellaneous	

Further information

Siemens has decided to exit the Russian market (see here).

https://press.siemens.com/global/en/pressrelease/siemens-wind-down-russian-business

Siemens is working on the renewal of the current EAC certificates.

Please contact your local Siemens office on the status of validity of the EAC certification if you intend to import or offer to supply these products to an EAC relevant market (other than the sanctioned EAEU member states Russia or Belarus).

Information on the packaging

https://support.industry.siemens.com/cs/ww/en/view/109813875

Information- and Downloadcenter (Catalogs, Brochures,...)

http://www.siemens.com/lowvoltage/catalogs

Industry Mall (Online ordering system)

https://mall.industry.siemens.com/mall/en/en/Catalog/product?mlfb=3LD5220-0TK13

Service&Support (Manuals, Certificates, Characteristics, FAQs,...)

https://support.industry.siemens.com/cs/ww/en/ps/3LD5220-0TK13

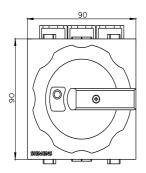
Image database (product images, 2D dimension drawings, 3D models, device circuit diagrams, ...) http://www.automation.siemens.com/bilddb/cax_en.aspx?mlfb=3LD5220-0TK13

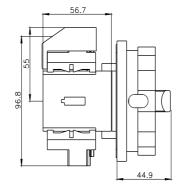
CAx-Online-Generator

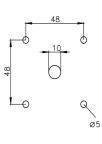
http://www.siemens.com/cax

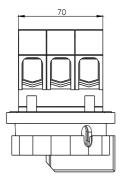
Tender specifications

http://www.siemens.com/specifications









last modified:

6/20/2023 🖸

8/18/2023

Mouser Electronics

Authorized Distributor

Click to View Pricing, Inventory, Delivery & Lifecycle Information:

Siemens: 3LD52200TK13