## **SIEMENS**

Data sheet 3LD3150-1TL13



Load disconnector 3LD3, Iu 25 A Main switch 3-pole + N Rated operating capacity at AC-23 A at 400V 9.0kW Front plate mounting Basic switch with Central hole mounting 22.5mm Toggle drive red / yellow 48x48 mm with auxiliary switch 10E + 1S

Model		
product brand name	SENTRON	
product designation	Switch disconnector	
design of the product	EMERGENCY-STOP switch	
display version for switch position indicator manual operation	1 ON - 0 OFF	
type of switch	front mounted	
design of the actuating element	selector switch	
color of the actuating element	red	
design of handle	knob-operated mechanism, red/yellow	
type of the driving mechanism motor drive	No	
General technical data		
number of poles	4	
number of poles note	4	
mechanical service life (operating cycles) typical	100 000	
electrical endurance (operating cycles)		
• at AC-23 A at 690 V	6 000	
operating frequency maximum	50 1/h	
degree of pollution	3	
Voltage		
insulation voltage rated value	690 V	
surge voltage resistance rated value	6 kV	
operating voltage		
at AC rated value	690 V	
operating frequency rated value		
• minimum	50 Hz	
• maximum	60 Hz	
Protection class		
protection class IP	IP65	
degree of protection NEMA rating	1, 3R, 4X, 12	
protection class IP on the front	IP65	
Dissipation		
power loss [W] for rated value of the current at AC in hot operating state per pole	1.1 W	
Main circuit		
operational current		
• at AC-21 at 690 V rated value	25 A	
• at AC-21 A at 240 V rated value	25 A	
• at AC-21 A at 400 V rated value	25 A	
<ul> <li>at AC-21 A at 440 V rated value</li> </ul>	25 A	

operating power	41W
• at AC-23 A at 240 V rated value	4 kW
• at AC-23 A at 400 V rated value	10 kW
<ul> <li>at AC-23 A at 440 V rated value</li> </ul>	9 kW
<ul> <li>at AC-23 A at 690 V rated value</li> </ul>	9 kW
<ul> <li>at AC-3 at 240 V rated value</li> </ul>	4 kW
<ul> <li>at AC-3 at 400 V rated value</li> </ul>	8 kW
at AC-3 at 690 V rated value	7.5 kW
Auxiliary circuit	
number of CO contacts for auxiliary contacts	0
number of NC contacts for auxiliary contacts	1
number of NO contacts for auxiliary contacts	1
operating voltage of auxiliary contacts at AC maximum	500 V
continuous current of the auxiliary contact rated value	10 A
insulation voltage of the auxiliary switch rated value	500 V
Suitability	
suitability for use	
main switch	Yes
switch disconnector	Yes
EMERGENCY OFF switch	Yes
• safety switch	Yes
maintenance/repair switch	Yes
Product details	
special product feature	Can be locked in zero position
product feature can be locked into OFF position	Yes
accessories	
product extension optional	
<ul> <li>motor drive</li> </ul>	No
voltage trigger	No
number of connectable NC contacts for auxiliary contacts attachable maximum	2
number of connectable NO contacts for auxiliary contacts attachable maximum	4
number of connectable CO contacts for auxiliary contacts attachable maximum	0
number of bracket locks maximum	2
hasp thickness of the bracket locks	4 6 mm
Short circuit	
conditional short-circuit current with line-side fuse protection	
<ul> <li>at 440 V by gG fuse rated value</li> </ul>	10 kA
at 690 V by gG fuse rated value	6 kA
let-through current with closed switch	
<ul> <li>at 240 V for combination switch + gG fuse maximum</li> </ul>	3.5 kA
• at 440 V for combination switch + gG fuse maximum	3.5 kA
at 690 V for combination switch + gG fuse maximum permissible	4 kA
I2t value with closed switch	
<ul> <li>at 240 V for combination switch + gG fuse maximum</li> </ul>	4 kA2.s
<ul> <li>at 440 V for combination switch + gG fuse maximum</li> </ul>	4 kA2.s
at 690 V for combination switch + gG fuse maximum	4 kA2.s
design of the fuse link	
for short-circuit protection of the main circuit required	fuse gL/gG: 25 A
for short-circuit protection of the auxiliary switch required	fuse gL/gG: 10 A
operational current of upstream fuse rated value	25 A
according UL	
operational current at AC according to UL 508/UL 60947-4-1 rated value	25 A
operating voltage at AC at 50/60 Hz according to UL 508/UL 60947-4-1 rated value	600 V
active power [hp] at AC at 480 V according to UL 508/UL 60947-4-1 rated value	10
active power [hp] at AC at 600 V according to UL 508/UL 60947-	15

short-time withstand current (SCCR) at 600 V according to UL 508/UL 60947-4-1	5 kA		
continuous current of upstream fuse according to UL rated value	50 A		
type of fuse according to UL	RK5		
Connections			
AWG number as coded connectable conductor cross section solid			
maximum	6		
• minimum	14		
type of connectable conductor cross-sections for copper conductor			
• solid	1x (2.5 to 16 mm²)		
<ul> <li>finely stranded with core end processing</li> </ul>	1x (2.516 mm²)		
stranded	1x (2.5 to 16 mm²)		
type of connectable conductor cross-sections for auxiliary contacts			
• solid	2x (0.75 2.5 mm²), 1x 4 mm²		
<ul> <li>finely stranded with core end processing</li> </ul>	2x (0.75 1.5 mm²), 1x 2.5 mm²		
• stranded	2x (0.75 2.5 mm²), 1x 4 mm²		
type of electrical connection			
• for main current circuit	box terminal		
<ul> <li>for auxiliary contacts</li> </ul>	Box terminals		
Mechanical Design			
height	60 mm		
width	60 mm		
depth	114 mm		
type of device	fixed mounting		
fastening method	Built-in unit fixed-mounted version		
fastening method			
<ul> <li>4-hole front mounting</li> </ul>	No		
<ul> <li>front mounting with central attachment</li> </ul>	Yes		
• rail mounting	No		
net weight	200 g		
Environmental conditions			
ambient temperature during operation			
• minimum	-25 °C		
• maximum	55 °C		
ambient temperature during storage			
• minimum	-25 °C		
• maximum	55 °C		
General Product Approval		Declaration of Conformity	



Confirmation









other Environment

<u>Miscellaneous</u> <u>Confirmation</u> <u>Environmental Confirmations</u>

## Further information

Siemens has decided to exit the Russian market (see here).

https://press.siemens.com/global/en/pressrelease/siemens-wind-down-russian-business

Siemens is working on the renewal of the current EAC certificates.

Please contact your local Siemens office on the status of validity of the EAC certification if you intend to import or offer to supply these products to an EAC relevant market (other than the sanctioned EAEU member states Russia or Belarus).

Information on the packaging

https://support.industry.siemens.com/cs/ww/en/view/109813875

Information- and Downloadcenter (Catalogs, Brochures,...)

http://www.siemens.com/lowvoltage/catalogs

Industry Mall (Online ordering system)
<a href="https://mall.industry.siemens.com/mall/en/en/Catalog/product?mlfb=3LD3150-1TL13">https://mall.industry.siemens.com/mall/en/en/Catalog/product?mlfb=3LD3150-1TL13</a>

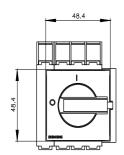
Service&Support (Manuals, Certificates, Characteristics, FAQs,...) https://support.industry.siemens.com/cs/ww/en/ps/3LD3150-1TL13

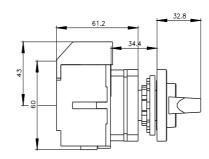
Image database (product images, 2D dimension drawings, 3D models, device circuit diagrams, ...) <a href="http://www.automation.siemens.com/bilddb/cax\_en.aspx?mlfb=3LD3150-1TL13">http://www.automation.siemens.com/bilddb/cax\_en.aspx?mlfb=3LD3150-1TL13</a>

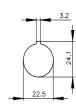
CAx-Online-Generator

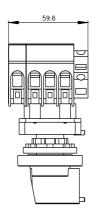
Tender specifications

http://www.siemens.com/specifications









last modified:

6/20/2023

## **Mouser Electronics**

**Authorized Distributor** 

Click to View Pricing, Inventory, Delivery & Lifecycle Information:

Siemens:

3LD31501TL13