SIEMENS

Data sheet 3LD3050-1TL13



Load disconnector 3LD3, lu 16 A Main switch 3-pole + N Rated operating capacity at AC-23 A at 400V 7.5kW Front plate mounting Basic switch with Central hole mounting 22.5mm Toggle drive red / yellow 48x48 mm with auxiliary switch 10E + 1S

Model			
product brand name	SENTRON		
product designation	Switch disconnector		
design of the product	EMERGENCY-STOP switch		
display version for switch position indicator manual operation	1 ON - 0 OFF		
type of switch	front mounted		
design of the actuating element	selector switch		
color of the actuating element	red		
design of handle	knob-operated mechanism, red/yellow		
type of the driving mechanism motor drive	No		
General technical data			
number of poles	4		
number of poles note	4		
mechanical service life (operating cycles) typical	100 000		
electrical endurance (operating cycles)			
• at AC-23 A at 690 V	6 000		
operating frequency maximum	50 1/h		
degree of pollution	3		
Voltage			
insulation voltage rated value	690 V		
surge voltage resistance rated value	6 kV		
operating voltage			
at AC rated value	690 V		
operating frequency rated value			
• minimum	50 Hz		
• maximum	60 Hz		
Protection class			
protection class IP	IP65		
degree of protection NEMA rating	1, 3R, 4X, 12		
protection class IP on the front	IP65		
Dissipation			
power loss [W] for rated value of the current at AC in hot operating state per pole	0.5 W		
Main circuit			
operational current			
• at AC-21 at 690 V rated value	16 A		
• at AC-21 A at 240 V rated value	16 A		
 at AC-21 A at 400 V rated value 	16 A		
• at AC-21 A at 440 V rated value	16 A		
 at AC-23 A at 400 V rated value 	16 A		

operating power		
 at AC-23 A at 240 V rated value 	3 kW	
 at AC-23 A at 400 V rated value 	8 kW	
 at AC-23 A at 440 V rated value 	7.5 kW	
 at AC-23 A at 690 V rated value 	8 kW	
 at AC-3 at 240 V rated value 	3 kW	
 at AC-3 at 400 V rated value 	6 kW	
at AC-3 at 690 V rated value	5.5 kW	
Auxiliary circuit		
number of CO contacts for auxiliary contacts	0	
number of NC contacts for auxiliary contacts	1	
number of NO contacts for auxiliary contacts	1	
operating voltage of auxiliary contacts at AC maximum	500 V	
continuous current of the auxiliary contact rated value	10 A	
insulation voltage of the auxiliary switch rated value	500 V	
Suitability		
suitability for use		
main switch	Yes	
 switch disconnector 	Yes	
 EMERGENCY OFF switch 	Yes	
• safety switch	Yes	
maintenance/repair switch	Yes	
Product details		
special product feature	Can be locked in zero position	
product feature can be locked into OFF position	Yes	
accessories		
product extension optional		
 motor drive 	No	
 voltage trigger 	No	
number of connectable NC contacts for auxiliary contacts attachable maximum	2	
number of connectable NO contacts for auxiliary contacts attachable maximum	4	
number of connectable CO contacts for auxiliary contacts attachable maximum	0	
number of bracket locks maximum	2	
hasp thickness of the bracket locks	4 6 mm	
Short circuit		
conditional short-circuit current with line-side fuse protection		
 at 440 V by gG fuse rated value 	10 kA	
at 690 V by gG fuse rated value	6 kA	
let-through current with closed switch		
• at 240 V for combination switch + gG fuse maximum	3 kA	
• at 440 V for combination switch + gG fuse maximum	3 kA	
• at 690 V for combination switch + gG fuse maximum permissible	3 kA	
I2t value with closed switch		
• at 240 V for combination switch + gG fuse maximum	2.5 kA2.s	
• at 440 V for combination switch + gG fuse maximum	2.5 kA2.s	
• at 690 V for combination switch + gG fuse maximum	3 kA2.s	
design of the fuse link		
• for short-circuit protection of the main circuit required	fuse gL/gG: 20 A	
• for short-circuit protection of the auxiliary switch required	fuse gL/gG: 10 A	
operational current of upstream fuse rated value	16 A	
according UL		
operational current at AC according to UL 508/UL 60947-4-1 rated value	16 A	
operating voltage at AC at 50/60 Hz according to UL 508/UL 60947-4-1 rated value	600 V	
active power [hp] at AC at 480 V according to UL 508/UL 60947-4-1 rated value	7.5	
active power [hp] at AC at 600 V according to UL 508/UL 60947-4-1 rated value	10	

short-time withstand current (SCCR) at 600 V according to UL 508/UL 60947-4-1	5 kA		
continuous current of upstream fuse according to UL rated value	50 A		
type of fuse according to UL	RK5		
Connections			
AWG number as coded connectable conductor cross section solid			
• maximum	6		
• minimum	14		
type of connectable conductor cross-sections for copper conductor			
• solid	1x (2.5 to 16 mm²)		
 finely stranded with core end processing 	1x (2.516 mm²)		
stranded	1x (2.5 to 16 mm²)		
type of connectable conductor cross-sections for auxiliary contacts			
• solid	2x (0.75 2.5 mm²), 1x 4 mm²		
 finely stranded with core end processing 	2x (0.75 1.5 mm²), 1x 2.5 mm²		
stranded	2x (0.75 2.5 mm²), 1x 4 mm²		
type of electrical connection			
for main current circuit	box terminal		
 for auxiliary contacts 	Box terminals		
Mechanical Design			
height	60 mm		
width	60 mm		
depth	114 mm		
type of device	fixed mounting		
fastening method	Built-in unit fixed-mounted version		
fastening method			
 4-hole front mounting 	No		
 front mounting with central attachment 	Yes		
rail mounting	No		
net weight	200 g		
Environmental conditions			
ambient temperature during operation			
• minimum	-25 °C		
• maximum	55 °C		
ambient temperature during storage			
• minimum	-25 °C		
• maximum	55 °C		
General Product Approval		Declaration of Conformity	



Confirmation









other Environment

<u>Miscellaneous</u> <u>Confirmation</u> <u>Environmental Confirmations</u>

Further informatior

Siemens has decided to exit the Russian market (see here).

https://press.siemens.com/global/en/pressrelease/siemens-wind-down-russian-business

Siemens is working on the renewal of the current EAC certificates.

Please contact your local Siemens office on the status of validity of the EAC certification if you intend to import or offer to supply these products to an EAC relevant market (other than the sanctioned EAEU member states Russia or Belarus).

Information on the packaging

https://support.industry.siemens.com/cs/ww/en/view/109813875

Information- and Downloadcenter (Catalogs, Brochures,...)

http://www.siemens.com/lowvoltage/catalogs

Industry Mall (Online ordering system)
https://mall.industry.siemens.com/mall/en/en/Catalog/product?mlfb=3LD3050-1TL13

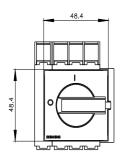
Service&Support (Manuals, Certificates, Characteristics, FAQs,...) https://support.industry.siemens.com/cs/ww/en/ps/3LD3050-1TL13

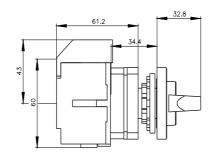
Image database (product images, 2D dimension drawings, 3D models, device circuit diagrams, ...) http://www.automation.siemens.com/bilddb/cax_en.aspx?mlfb=3LD3050-1TL13

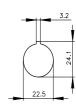
CAx-Online-Generator

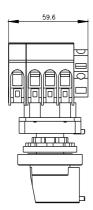
Tender specifications

http://www.siemens.com/specifications









last modified:

6/20/2023

Mouser Electronics

Authorized Distributor

Click to View Pricing, Inventory, Delivery & Lifecycle Information:

Siemens:

3LD30501TL13