SIEMENS

Data sheet

3LD2514-1TL53



SENTRON, Switch disconnector 3LD, emergency switching-off switch, 4- pole, lu: 63 A, operating power / at AC-23 A 400 V: 22 kW, floor mounting with door coupling, rotary operating mechanism, Red / yellow, 4-hole mounting of the handle

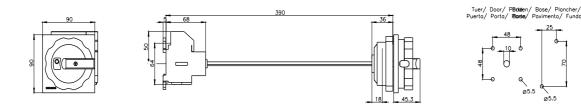
Model	
product brand name	SENTRON
product designation	Switch disconnector
design of the product	EMERGENCY-STOP switch
display version for switch position indicator manual operation	1 ON - 0 OFF
type of switch	Floor mounting with door coupling
design of the actuating element	Short rotary knob
color of the actuating element	red
design of handle	rotary operating mechanism, red/yellow
type of the driving mechanism motor drive	No
General technical data	
number of poles	4
size of switch disconnector	3
mechanical service life (operating cycles) typical	100 000
electrical endurance (operating cycles)	
• at AC-23 A at 690 V	6 000
operating frequency maximum	50 1/h
degree of pollution	3
Voltage	
insulation voltage rated value	690 V
surge voltage resistance rated value	6 kV
operating voltage	
at AC rated value	690 V
operating frequency rated value	
• minimum	50 Hz
• maximum	60 Hz
Protection class	
protection class IP	IP65
degree of protection NEMA rating	1, 3R, 4X, 12
protection class IP on the front	IP65
Dissipation	
power loss [W] for rated value of the current at AC in hot operating state per pole	4.5 W
Main circuit	
operational current	
• at AC-21 at 690 V rated value	63 A
• at AC-21 A at 240 V rated value	63 A
• at AC-21 A at 400 V rated value	63 A
• at AC-21 A at 440 V rated value	63 A
• at AC-23 A at 400 V rated value	43 A

operating power	
• at AC-23 A at 240 V rated value	11 kW
 at AC-23 A at 400 V rated value 	22 kW
 at AC-23 A at 440 V rated value 	22 kW
 at AC-23 A at 690 V rated value 	19 kW
 at AC-3 at 240 V rated value 	11 kW
 at AC-3 at 400 V rated value 	19 kW
• at AC-3 at 690 V rated value	15 kW
Auxiliary circuit	
number of CO contacts for auxiliary contacts	0
number of NC contacts for auxiliary contacts	0
number of NO contacts for auxiliary contacts	0
operating voltage of auxiliary contacts at AC maximum	500 V
continuous current of the auxiliary contact rated value	10 A
insulation voltage of the auxiliary switch rated value	500 V
Suitability	
suitability for use	
main switch	Yes
switch disconnector	Yes
EMERGENCY OFF switch	Yes
 safety switch 	Yes
 maintenance/repair switch 	Yes
Product details	
product feature can be locked into OFF position	Yes
accessories	
product extension optional	
motor drive	No
voltage trigger	No
number of connectable NC contacts for auxiliary contacts attachable maximum	3
number of connectable NO contacts for auxiliary contacts attachable maximum	5
number of connectable CO contacts for auxiliary contacts attachable maximum	0
number of bracket locks maximum	3
hasp thickness of the bracket locks	4 8 mm
Short circuit	0 mm
conditional short-circuit current with line-side fuse protection	
	50 kA
the state of	JU KA
5	6 kA
• at 240 V for combination switch + gG fuse maximum	6 kA
• at 440 V for combination switch + gG fuse maximum	6 kA
at 690 V for combination switch + gG fuse maximum permissible	6 kA
I2t value with closed switch	
 at 240 V for combination switch + gG fuse maximum 	21 kA2.s
 at 440 V for combination switch + gG fuse maximum 	21 kA2.s
 at 690 V for combination switch + gG fuse maximum 	21 kA2.s
design of the fuse link	
 for short-circuit protection of the main circuit required 	fuse gL/gG: 63 A
 for short-circuit protection of the auxiliary switch required 	fuse gL/gG: 10 A
operational current of upstream fuse rated value	63 A
according UL	
operational current at AC according to UL 508/UL 60947-4-1 rated value	63 A
operating voltage at AC at 50/60 Hz according to UL 508/UL 60947-4-1 rated value	600 V
active power [hp] at AC at 480 V according to UL 508/UL 60947- 4-1 rated value	40
active power [hp] at AC at 600 V according to UL 508/UL 60947- 4-1 rated value	50
short-time withstand current (SCCR) at 600 V according to UL 508/UL 60947-4-1	5 kA

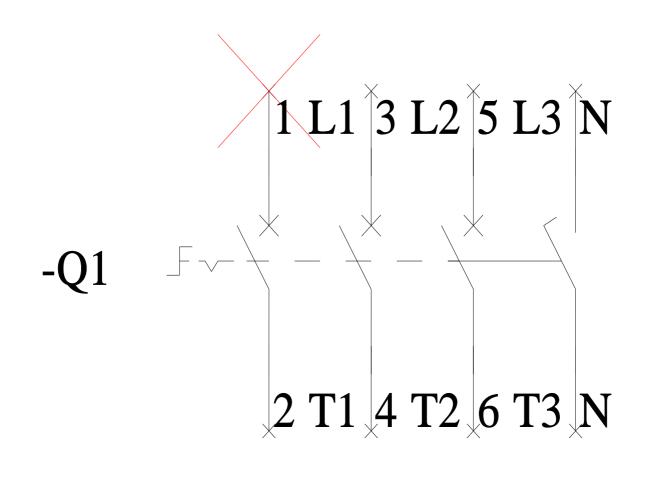
continuous current of upstream fuse according to UL rated value	175 A
type of fuse according to UL	RK5
Connections	THO .
AWG number as coded connectable conductor cross section solid	
• maximum	6
• minimum	14
type of connectable conductor cross-sections for copper conductor	
• solid	1x (2,535mm²)
 finely stranded with core end processing 	1x (2.516 mm²)
stranded	1x (2,535mm²)
type of connectable conductor cross-sections for auxiliary contacts	
• solid	lateral auxiliary switch 2x (0,75 2,5mm ²), 1x 4mm ² ; front auxiliary switch 1x
• finely stranded with core end processing	(0,75 2,5mm²) lateral auxiliary switch 2x (0,75 1,5mm²), 1x 2,5mm²; front auxiliary switch 1x 2,5mm²
• stranded	lateral auxiliary switch 2x (0,75 2,5mm ²), 1x 4mm ² ; front auxiliary switch 1x (0,75 2,5mm ²)
type of electrical connection	(,, , , , , , , , , , , , , , , , , , ,
for main current circuit	box terminal
for auxiliary contacts	connection terminals
Mechanical Design	
height	106 mm
width	90 mm
depth	468.5 mm
type of device	fixed mounting
fastening method	Built-in unit fixed-mounted version
fastening method	
4-hole front mounting	Yes
-	No
 front mounting with central attachment rail mounting 	Yes
net weight	696 g
Environmental conditions	030 g
ambient temperature during operation minimum 	-25 °C
• maximum	55 °C
ambient temperature during storage	33.0
minimum	-25 °C
• maximum	55 °C
	55 C
General Product Approval	
	Miscellaneous UL VDE
General Product Approval Declaration of Conformity	Test Certificates Marine / Shipping
	Special Test Certific-
	ate Hoyd's Register
other Environment	t
<u>Confirmation Miscellaneous Environment</u>	

Further information Siemens has decided to exit the Russian market (see here). https://press.siemens.com/global/en/pressrelease/siemens-wind-down-russian-business Siemens is working on the renewal of the current EAC certificates. Please contact your local Siemens office on the status of validity of the EAC certification if you intend to import or offer to supply these products to an EAC relevant market (other than the sanctioned EAEU member states Russia or Belarus). Information on the packaging https://support.industry.siemens.com/cs/ww/en/view/109813875 Information- and Downloadcenter (Catalogs, Brochures,...) http://www.siemens.com/lowvoltage/catalogs Industry Mall (Online ordering system) https:// all.industry.siemens.com/mall/en/en/Catalog/product?mlfb=3LD2514-1TL53 Service&Support (Manuals, Certificates, Characteristics, FAQs,...) https://support.industry.siemens.com/cs/ww/en/ps/3LD2514-1TL53 Image database (product images, 2D dimension drawings, 3D models, device circuit diagrams, ...) http://www.automation.siemens.com/bilddb/cax_en.aspx?mlfb=3LD2514-1TL53 **CAx-Online-Generator** http://www.siemens.com/cax **Tender specifications**

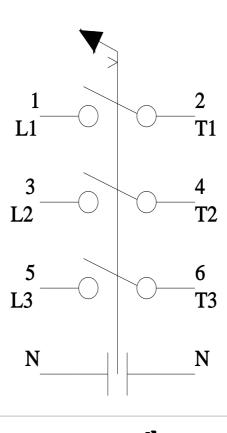
http://www.siemens.com/specifications







-CI



last modified:

6/20/2023 🖸

8/18/2023

Mouser Electronics

Authorized Distributor

Click to View Pricing, Inventory, Delivery & Lifecycle Information:

Siemens: 3LD25141TL53