SIEMENS

Data sheet 3LD2318-1TL13



SENTRON, Switch disconnector 3LD, emergency switching-off switch, 4- pole, lu: 160 A, operating power / at AC-23 A 400 V: 75 kW, floor mounting with door coupling, knob-operated mechanism, red/yellow, 4-hole mounting of the handle

Model		
product brand name	SENTRON	
product designation	Switch disconnector	
design of the product	EMERGENCY-STOP switch	
display version for switch position indicator manual operation	1 ON - 0 OFF	
type of switch	Floor mounting with door coupling	
design of the actuating element	selector switch	
color of the actuating element	red	
design of handle	knob-operated mechanism, red/yellow	
type of the driving mechanism motor drive	No	
General technical data		
number of poles	4	
size of switch disconnector	5	
mechanical service life (operating cycles) typical	100 000	
electrical endurance (operating cycles)		
• at AC-23 A at 690 V	6 000	
operating frequency maximum	50 1/h	
degree of pollution	3	
Voltage		
insulation voltage rated value	690 V	
surge voltage resistance rated value	8 kV	
operating voltage		
at AC rated value	690 V	
operating frequency rated value		
• minimum	50 Hz	
• maximum	60 Hz	
Protection class		
protection class IP	IP65	
degree of protection NEMA rating	1, 3R, 4X, 12	
protection class IP on the front	IP65	
Dissipation		
power loss [W] for rated value of the current at AC in hot operating state per pole	36 W	
Main circuit		
operational current		
• at AC-21 at 690 V rated value	160 A	
• at AC-21 A at 240 V rated value	160 A	
• at AC-21 A at 400 V rated value	160 A	
• at AC-21 A at 440 V rated value	160 A	

	400.4
at AC-23 A at 400 V rated value	132 A
operating power	
 at AC-23 A at 240 V rated value 	75 kW
 at AC-23 A at 400 V rated value 	75 kW
 at AC-23 A at 440 V rated value 	75 kW
 at AC-23 A at 690 V rated value 	45 kW
 at AC-3 at 240 V rated value 	35 kW
 at AC-3 at 400 V rated value 	50 kW
at AC-3 at 690 V rated value	37 kW
Auxiliary circuit	
number of CO contacts for auxiliary contacts	0
number of NC contacts for auxiliary contacts	0
number of NO contacts for auxiliary contacts	0
operating voltage of auxiliary contacts at AC maximum	500 V
continuous current of the auxiliary contact rated value	10 A
insulation voltage of the auxiliary switch rated value	500 V
Suitability	
suitability for use main switch	No
suitability for use switch disconnector	Yes
suitability for use EMERGENCY OFF switch	Yes
suitability for use safety switch	Yes
suitability for use maintenance/repair switch	Yes
Product details	
product feature can be locked into OFF position	Yes
accessories	
product extension optional	
 motor drive 	No
 voltage trigger 	No
number of connectable NC contacts for auxiliary contacts attachable maximum	3
number of connectable NO contacts for auxiliary contacts attachable maximum	5
number of connectable CO contacts for auxiliary contacts attachable maximum	0
number of bracket locks maximum	3
hasp thickness of the bracket locks	4 6 mm
Short circuit	
conditional short-circuit current with line-side fuse protection	
at 690 V by gG fuse rated value	50 kA
let-through current with closed switch	
• at 240 V for combination switch + gG fuse maximum	15 kA
• at 440 V for combination switch + gG fuse maximum	15 kA
at 690 V for combination switch + gG fuse maximum permissible	15 kA
I2t value with closed switch	
 at 240 V for combination switch + gG fuse maximum 	185 kA2.s
 at 440 V for combination switch + gG fuse maximum 	185 kA2.s
at 690 V for combination switch + gG fuse maximum	185 kA2.s
design of the fuse link	
for short-circuit protection of the main circuit required	fuse gL/gG: 160 A
for short-circuit protection of the auxiliary switch required	fuse gL/gG: 10 A
operational current of upstream fuse rated value	160 A
according UL operational current at AC according to UL 508/UL 60947-4-1	180 A
operating voltage at AC at 50/60 Hz according to UL 508/UL	600 V
active power [hp] at AC at 480 V according to UL 508/UL	
	75
60947-4-1 rated value active power [hp] at AC at 600 V according to UL 508/UL 60947-4-1 rated value	50
active power [hp] at AC at 600 V according to UL 508/UL	

UL 508/UL 60947-4-1	
continuous current of upstream fuse according to UL rated value	200 A
type of fuse according to UL	RK5
Connections	
AWG number as coded connectable conductor cross section solid maximum	
•	1
•	4/0
type of connectable conductor cross-sections for copper conductor	
• solid	1x (16185mm²)
 finely stranded with core end processing 	1x (16150mm²)
• stranded	1x (16185mm²)
type of connectable conductor cross-sections for auxiliary contacts	
• solid	lateral auxiliary switch 2x (0,75 2,5mm²), 1x 4mm²; front auxiliary switch 1x (0,75 2,5mm²)
finely stranded with core end processing	lateral auxiliary switch 2x (0,75 1,5mm²), 1x 2,5mm²; front auxiliary switch 1x 2,5mm²
• stranded	lateral auxiliary switch 2x (0,75 2,5mm²), 1x 4mm²; front auxiliary switch 1x (0,75 2,5mm²)
type of electrical connection	
for main current circuit	box terminal
for auxiliary contacts	connection terminals
Mechanical Design	
height	169 mm
width	112 mm
depth	94 mm
type of device	fixed mounting
fastening method	Built-in unit fixed-mounted version
fastening method	
• 4-hole front mounting	Yes
 front mounting with central attachment 	No
• rail mounting	No
net weight	3 265 g
Environmental conditions	
ambient temperature during operation	
• minimum	-25 °C
• maximum	55 °C
ambient temperature during storage	
• minimum	-25 °C
• maximum	55 °C
Approvals Certificates	



General Product Approval





Confirmation





other Environment

Miscellaneous Confirmation **Environmental Con-Environmental Con**firmations <u>firmations</u>

Further information

Information on the packaging https://support.industry.siemens.com/cs/ww/en/view/109813875

Information- and Downloadcenter (Catalogs, Brochures,...)

http://www.siemens.com/lowvoltage/catalogs

Industry Mall (Online ordering system)

https://mall.industry.siemens.com/mall/en/en/Catalog/product?mlfb=3LD2318-1TL13

Service&Support (Manuals, Certificates, Characteristics, FAQs,...)

https://support.industry.siemens.com/cs/ww/en/ps/3LD2318-1TL13

Image database (product images, 2D dimension drawings, 3D models, device circuit diagrams, ...) http://www.automation.siemens.com/bilddb/cax_en.aspx?mlfb=3LD2318-1TL13

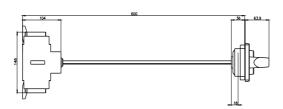
CAx-Online-Generator

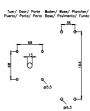
http://www.siemens.com/cax

Tender specifications

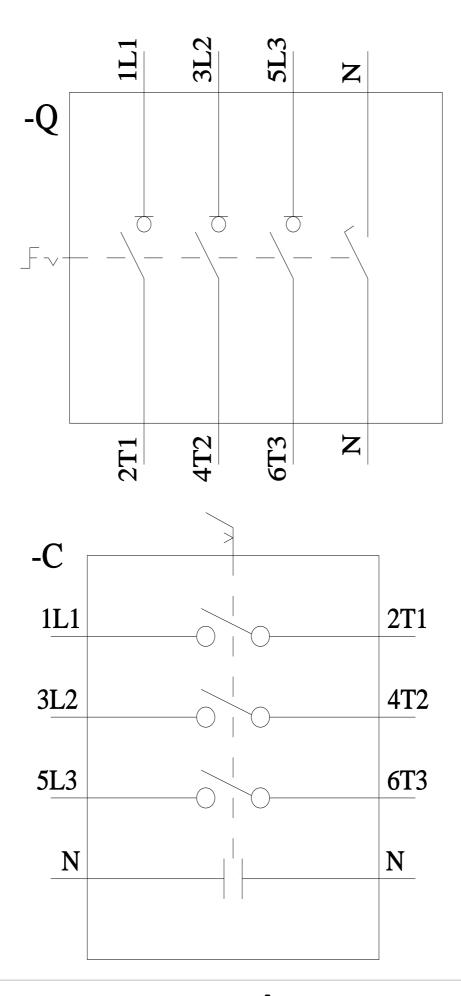
http://www.siemens.com/specifications











last modified: 6/20/2023 🖸

Mouser Electronics

Authorized Distributor

Click to View Pricing, Inventory, Delivery & Lifecycle Information:

Siemens:

3LD23181TL13