SIEMENS

Data sheet

3LD2264-2TX51-0US2



SENTRON, Switch disconnector 3LD, main switch, 3-pole, lu: 32 A, Operating power / at AC-23 A at 400 V: 11.5 kW, molded-plastic encapsulation for inch cable gland, 1 NC, 3 NO, rotary operating mechanism, black

Model	
product brand name	SENTRON
product designation	Switch disconnector
design of the product	Main switch
display version for switch position indicator manual operation	1 ON - 0 OFF
type of switch	Molded-plastic enclosure for inch threaded joint
design of the actuating element	Short rotary knob
color of the actuating element	black
design of handle	rotary operating mechanism, black
type of the driving mechanism motor drive	No
General technical data	
number of poles	3
size of switch disconnector	2
mechanical service life (operating cycles) typical	100 000
electrical endurance (operating cycles)	
• at AC-23 A at 690 V	6 000
operating frequency maximum	50 1/h
degree of pollution	3
Voltage	
insulation voltage rated value	690 V
surge voltage resistance rated value	6 kV
operating voltage	
at AC rated value	690 V
operating frequency rated value	
• minimum	50 Hz
• maximum	60 Hz
Protection class	
protection class IP	IP65
degree of protection NEMA rating	1, 4X, 12
protection class IP on the front	IP65
Dissipation	
power loss [W] for rated value of the current at AC in hot operating state per pole	1.8 W
Main circuit	
operational current	
at AC-21 at 690 V rated value	32 A
• at AC-21 A at 240 V rated value	32 A
• at AC-21 A at 400 V rated value	32 A
at AC-21 A at 440 V rated value	32 A

at AC-23 A at 400 V rated value	22 A
operating power	LLI
at AC-23 A at 240 V rated value	6 kW
at AC-23 A at 240 V rated value at AC-23 A at 400 V rated value	12 kW
at AC-23 A at 400 V rated value at AC-23 A at 440 V rated value	11 5 kW
• at AC-23 A at 690 V rated value	12 kW
at AC-25 A at 690 V rated value at AC-3 at 240 V rated value	5.5 kW
at AC-3 at 400 V rated value	10 kW
at AC-3 at 400 V rated value at AC-3 at 690 V rated value	9.5 kW
Auxiliary circuit	9.5 KVV
number of CO contacts for auxiliary contacts	0
•	1
number of NC contacts for auxiliary contacts	3
number of NO contacts for auxiliary contacts	500 V
operating voltage of auxiliary contacts at AC maximum continuous current of the auxiliary contact rated value	10 A
insulation voltage of the auxiliary switch rated value	500 V
Suitability	300 V
	Voo
suitability for use main switch	Yes
suitability for use switch disconnector suitability for use EMERGENCY OFF switch	No
suitability for use EMERGENCY OFF SWITCH	Yes
suitability for use safety switch	Yes
Product details	res
product details product feature can be locked into OFF position	Yes
accessories	
product extension optional	
motor drive	No
voltage trigger	No
number of connectable NC contacts for auxiliary contacts attachable maximum	1
number of connectable NO contacts for auxiliary contacts attachable maximum	1
number of connectable CO contacts for auxiliary contacts attachable maximum	0
number of bracket locks maximum	3
hasp thickness of the bracket locks	4 8 mm
Short circuit	
conditional short-circuit current with line-side fuse	
protection	5014
at 690 V by gG fuse rated value Interpretable along districts	50 kA
let-through current with closed switch	4.5.14
at 240 V for combination switch + gG fuse maximum at 440 V for combination switch + gC fuse maximum	4.5 kA
at 440 V for combination switch + gG fuse maximum at 600 V for combination switch + gG fuse maximum	4.5 kA
 at 690 V for combination switch + gG fuse maximum permissible 	5 kA
I2t value with closed switch	
 at 240 V for combination switch + gG fuse maximum 	9 kA2.s
 at 440 V for combination switch + gG fuse maximum 	9 kA2.s
at 690 V for combination switch + gG fuse maximum	9 kA2.s
design of the fuse link	
for short-circuit protection of the main circuit required	fuse gL/gG: 40 A
for short-circuit protection of the auxiliary switch required	fuse gL/gG: 10 A
operational current of upstream fuse rated value	40 A
according UL	00.4
operational current at AC according to UL 508/UL 60947-4-1 rated value	32 A
operating voltage at AC at 50/60 Hz according to UL 508/UL 60947-4-1 rated value	600 V
active power [hp] at AC at 480 V according to UL 508/UL 60947-4-1 rated value	20
active power [hp] at AC at 600 V according to UL 508/UL 60947-4-1 rated value	20
short-time withstand current (SCCR) at 600 V according to	5 kA

UL 508/UL 60947-4-1	
continuous current of upstream fuse according to UL rated value	80 A
type of fuse according to UL	RK5
Connections	
AWG number as coded connectable conductor cross section solid maximum	
•	8
•	14
type of connectable conductor cross-sections for copper conductor	
• solid	1x (1,516mm²)
 finely stranded with core end processing 	1x (1,510mm²)
stranded	1x (1,516mm²)
type of connectable conductor cross-sections for auxiliary contacts	
• solid	lateral auxiliary switch 2x (0,75 2,5mm²), 1x 4mm²; front auxiliary switch 1x (0,75 2,5mm²)
finely stranded with core end processing	lateral auxiliary switch 2x (0,75 1,5mm²), 1x 2,5mm²; front auxiliary switch 1x 2,5mm²
• stranded	lateral auxiliary switch 2x (0,75 2,5mm²), 1x 4mm²; front auxiliary switch 1x (0,75 2,5mm²)
type of electrical connection	
for main current circuit	box terminal
 for auxiliary contacts 	connection terminals
Mechanical Design	
height	164 mm
width	100 mm
depth	118 mm
type of device	fixed mounting
fastening method	Complete unit in enclosure
fastening method	
 4-hole front mounting 	No
 front mounting with central attachment 	Yes
rail mounting	No
net weight	500 g
invironmental conditions	
ambient temperature during operation	
	05.00
• minimum	-25 °C
minimum maximum	-25 °C
• maximum	
maximum ambient temperature during storage	55 °C

General Product Approval



ccc



CE EG-Konf.







General Product Approval

Test Certificates

Marine / Shipping

other

Miscellaneous



Miscellaneous



Miscellaneous

Confirmation

Environment

Environmental Confirmations

Environmental Confirmations

Further information

Information on the packaging

https://support.industry.siemens.com/cs/ww/en/view/109813875

Information- and Downloadcenter (Catalogs, Brochures,...)

http://www.siemens.com/lowvoltage/catalogs

Industry Mall (Online ordering system)

https://mall.industry.siemens.com/mall/en/en/Catalog/product?mlfb=3LD2264-2TX51-0US2

Service&Support (Manuals, Certificates, Characteristics, FAQs,...)

https://support.industry.siemens.com/cs/ww/en/ps/3LD2264-2TX51-0US2

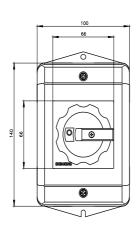
Image database (product images, 2D dimension drawings, 3D models, device circuit diagrams, ...) http://www.automation.siemens.com/bilddb/cax_en.aspx?mlfb=3LD2264-2TX51-0US2

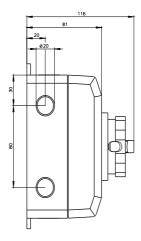
CAx-Online-Generator

http://www.siemens.com/cax

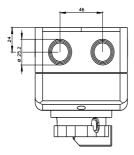
Tender specifications

http://www.siemens.com/specifications









last modified:

6/20/2023

Mouser Electronics

Authorized Distributor

Click to View Pricing, Inventory, Delivery & Lifecycle Information:

Siemens:

3LD22642TX510US2