SIEMENS

Data sheet US2:LEN02G003277A



Electrically held lighting contactor, Contactor amp rating 300A, 0 N.C. / 3 N.O. Poles, 277VAC 60HZ coil, Non-combination type, (no disconnect device), Enclosure NEMA type 12, Dust/drip proof for indoors

| product brand name | Class LE | |
|---|---|--|
| design of the product | Electrically held lighting contactor | |
| special product feature | Compact design; Finger safe control terminals | |
| General technical data | | |
| weight [lb] | 113 lb | |
| Height x Width x Depth [in] | 25 × 18 × 13 in | |
| touch protection against electrical shock | NA for enclosed products | |
| installation altitude [ft] at height above sea level maximum | 6560 ft | |
| ambient temperature [°F] | | |
| during storage | -67 +176 °F | |
| during operation | 32 104 °F | |
| ambient temperature | | |
| during storage | -55 +80 °C | |
| during operation | 0 40 °C | |
| country of origin | USA | |
| Contactor | | |
| size of contactor | 300 Amp | |
| number of NO contacts for main contacts | 3 | |
| number of NC contacts for main contacts | 0 | |
| operating voltage for main current circuit at AC at 60 Hz maximum | 600 V | |
| mechanical service life (operating cycles) of the main contacts typical | 1000000 | |
| contact rating of the main contacts of lighting contactor | | |
| at tungsten (1 pole per 1 phase) rated value | 300A @277V 1p 1ph | |
| at tungsten (2 poles per 1 phase) rated value | 300A @480V 2p 1ph | |
| at tungsten (3 poles per 3 phases) rated value | 300A @480V 3p 3ph | |
| at ballast (1 pole per 1 phase) rated value | 300A @277V 1p 1ph | |
| at ballast (2 poles per 1 phase) rated value | 300A @480V 2p 1ph | |
| at ballast (3 poles per 3 phases) rated value | 300A @480V 3p 3ph | |
| at resistive load (1 pole per 1 phase) rated value | 300A @600V 1p 1ph | |
| at resistive load (2 poles per 1 phase) rated value | 300A @600V 2p 1ph | |
| • at resistive load (3 poles per 3 phases) rated value | 300A @600V 3p 3ph | |
| Auxiliary contact | | |
| number of NC contacts at contactor for auxiliary contacts | 2 | |
| number of NO contacts at contactor for auxiliary contacts | 2 | |
| number of total auxiliary contacts maximum | 4 | |
| contact rating of auxiliary contacts of contactor according to UL | A300 / Q300 | |
| Coil | | |
| type of voltage of the control supply voltage | AC/DC | |
| control supply voltage | | |

| at DC rated value | 240 277 V |
|--|---|
| at AC at 50 Hz rated value | 240 277 V |
| at AC at 50 Hz rated value at AC at 60 Hz rated value | 240 277 V |
| | 590 VA |
| apparent pick-up power of magnet coil at AC | |
| apparent holding power of magnet coil at AC | 6.7 VA |
| operating range factor control supply voltage rated value of magnet coil | 0.85 1.1 |
| Enclosure | |
| degree of protection NEMA rating of the enclosure | NEMA 12 enclosure |
| design of the housing | dustproof and drip-proof for indoor use |
| Mounting/wiring | |
| mounting position | Vertical |
| fastening method | Surface mounting and installation |
| type of electrical connection for supply voltage line-side | Screw-type terminals |
| tightening torque [lbf-in] for supply | 180 195 lbf·in |
| type of connectable conductor cross-sections at line-side for AWG cables single or multi-stranded | 2x (2/0 AWG 500 MCM) |
| temperature of the conductor for supply maximum permissible | 75 °C |
| material of the conductor for supply | CU |
| type of electrical connection for load-side outgoing feeder | Screw-type terminals |
| tightening torque [lbf·in] for load-side outgoing feeder | 180 195 lbf·in |
| type of connectable conductor cross-sections for AWG cables for load-side outgoing feeder single or multi-stranded | 2x (2/0 AWG 500 MCM) |
| temperature of the conductor for load-side outgoing feeder maximum permissible | 75 °C |
| material of the conductor for load-side outgoing feeder | CU |
| type of electrical connection of magnet coil | Screw-type terminals |
| tightening torque [lbf·in] at magnet coil | 7 10 lbf·in |
| type of connectable conductor cross-sections of magnet coil for AWG cables single or multi-stranded | 2x (18 14 AWG) |
| temperature of the conductor at magnet coil maximum permissible | 75 °C |
| material of the conductor at magnet coil | CU |
| type of electrical connection at contactor for auxiliary contacts | Screw-type terminals |
| tightening torque [lbf·in] at contactor for auxiliary contacts | 7 10 lbf·in |
| type of connectable conductor cross-sections at contactor for AWG cables for auxiliary contacts single or multi-stranded | 2x (18 14 AWG) |
| temperature of the conductor at contactor for auxiliary contacts maximum permissible | 75 °C |
| material of the conductor at contactor for auxiliary contacts | CU |
| Short-circuit current rating | |
| design of the fuse link for short-circuit protection of the main circuit required | 100kA@600V (Class J 400A max) |
| design of the short-circuit trip | Thermal magnetic circuit breaker |
| maximum short-circuit current breaking capacity (Icu) | |
| • at 240 V | 100 kA |
| • at 480 V | 100 kA |
| • at 600 V | 42 kA |
| certificate of suitability | NEMA ICS 2; UL 508 |
| Further information | |

Industrial Controls - Product Overview (Catalogs, Brochures,...)

www.usa.siemens.com/iccatalog

Industry Mall (Online ordering system)
https://mall.industry.siemens.com/mall/en/us/Catalog/product?mlfb=US2:LEN02G003277A

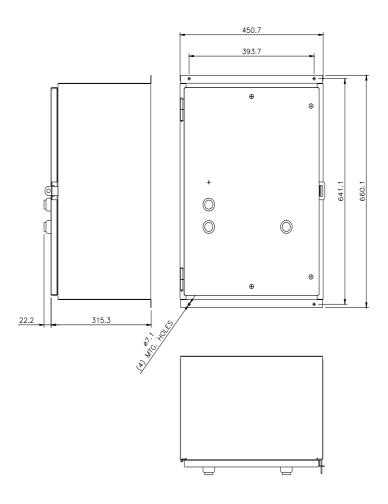
Service&Support (Manuals, Certificates, Characteristics, FAQs,...) https://support.industry.siemens.com/cs/US/en/ps/US2:LEN02G003277A

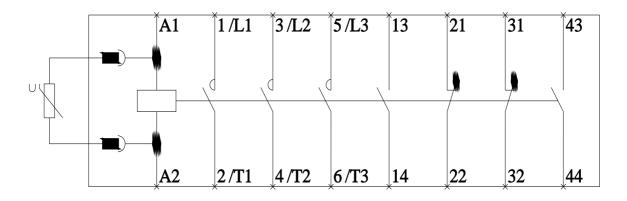
Image database (product images, 2D dimension drawings, 3D models, device circuit diagrams, EPLAN macros, ...)

http://www.automation.siemens.com/bilddb/cax_de.aspx?mlfb=US2:LEN02G003277A&lang=en

Certificates/approvals

https://support.industry.siemens.com/cs/US/en/ps/US2:LEN02G003277A/certificate






LEN00F G & H Wiring Diagram

D38309006

last modified: 4/5/2023 🖸



Mouser Electronics

Authorized Distributor

Click to View Pricing, Inventory, Delivery & Lifecycle Information:

Siemens:

LEN02G003277A