## **SIEMENS**

## Data sheet US2:LCE00C605277A



Electrically held lighting contactor, (convertible to mech. held), Amp rating 30A (tungsten 20A), 6 N.C. / 5 N.O. poles, 277V 60Hz / 240V 50Hz coil, Noncombination type, Enclosure NEMA type (open), No enclosure

| design of the product specially held lighting contactor (convertible to mechanically held) special product feature  Betectrically held convertible to mechanically held. Power poles convertible between NO and NC  General tochnical data  Weight [Ib] Height x Width x Depth [in] T, 39 x 4.18 x 3.86 in Bouch protection against electrical shock Main circuit (finger-safe). Control circuit (finger-safe) installation altitude [ft] at height above sea level maximum ambient temperature [*F] during storage during operation 13 +104 *F  ambient temperature during storage during operation 2-5 +40 *C  country of origin USA  Contactor size of contactor number of NO contacts for main contacts for main contacts presenting of the main contacts of at tungsten (2 poles per 1 phase) rated value at tungsten (2 poles per 1 phase) rated value at tungsten (3 poles per 3 phases) rated value at ta ballast (2 poles per 1 phase) rated value at tresistive load (2 poles per 1 phase) rated value at resistive load (2 poles per 1 phase) rated value at resistive load (2 poles per 1 phase) rated value at resistive load (2 poles per 3 phases) rated value at resistive load (2 poles per 1 phase) rated value at resistive load (2 poles per 3 phases) rated value at resistive load (2 poles per 1 phase) rated value at resistive load (3 poles per 3 phases) rated value at resistive load (3 poles per 3 phases) rated value at resistive load (3 poles per 3 phases) rated value at resistive load (2 poles per 1 phase) rated value at resistive load (3 poles per 3 phases) rated value at resistive load (3 poles per 3 phases) rated value at resistive load (3 poles per 3 phases) rated value at resistive load (3 poles per 4 phase) rated value at resistive load (3 poles per 4 phase) rated value at resistive load (3 poles per 4 phase) rated value at resistive load (3 poles per 4 phase) rated value at resistive load (3 poles per 4 phase) rated value at resistive load (3 poles per 4 phase) rated value at resistive load (3 poles per 5 phase) rated value at resistive                    | product brand name   | Class LC  |
|--|--|---|
| weight [Ib] 3 lb  Height x Width x Depth [in] 7,39 x 4.18 x 3.86 in  touch protection against electrical shock Main circuit (finger-safe); Control circuit (finger-safe) installation attitude [ft] at height above sea level maximum 6560 ft  ambient temperature [°F]  | design of the product  | Electrically held lighting contactor (convertible to mechanically held) |
| weight [ib] 7.39 × 4.18 × 3.86 in touch protection against electrical shock Main circuit (finger-safe); Control circuit (finger-safe) installation altitude [it] at height above sea level maximum 6560 ft ambient temperature [FT]  • during storage 22 +149 °F • during operation 1.3 +104 °F  ambient temperature • during storage - 30 +65 °C • during operation 2.5 +40 °C  country of origin USA  Contactor  size of contactor  size of contactor anin contacts 5  number of NC contacts for main contacts 6  operating voltage for main contacts 5  sive alloy, double break  contact rating of the main contacts of lighting contactor  • with electronic ballast (LED driver) (1 pole per 1 phase) rated value • at tungsten (2 poles per 1 phase) rated value • at tungsten (2 poles per 1 phase) rated value • at ballast (1 pole per 1 phase) rated value • at ballast (1 poles per 1 phase) rated value • at ballast (2 poles per 1 phase) rated value • at ballast (2 poles per 1 phase) rated value • at ballast (2 poles per 1 phase) rated value • at ballast (2 poles per 1 phase) rated value • at ballast (3 poles per 3 phases) rated value • at ballast (4 pole per 1 phase) rated value • at resistive load (1 pole per 1 phase) rated value • at resistive load (2 poles per 3 phases) rated value • at resistive load (2 poles per 1 phase) rated value • at resistive load (2 poles per 1 phase) rated value • at resistive load (2 poles per 3 phases) rated value • at resistive load (2 poles per 1 phase) rated value • at resistive load (3 poles per 3 phases) rated value • at resistive load (3 poles per 3 phases) rated value • at resistive load (3 poles per 3 phases) rated value • at resistive load (3 poles per 3 phases) rated value • at resistive load (3 poles per 3 phases) rated value • at resistive load (3 poles per 3 phases) rated value • at resistive load (4 pole per 4 phase) rated value • at resistive load (5 poles per 4 phase) rated value • at resistive load (5 poles per 5 phases) rated value • at resistive load (6 poles per 6 phase) rated va                       | special product feature                                      |   |
| Height x Width x Depth [in]  touch protection against electrical shock Installation altitude [ft] at height above sea level maximum  6560 ft  ambient temperature [*F]  • during storage • during operation • during operation • USA  Contactor  size of contactor  number of NO contacts for main contacts  operating voitage for main contacts  operating voitage for main contacts  mechanical service life (operating cycles) of the main contacts  ypical  • at tungsten (1 pole per 1 phase) rated value • at tungsten (2 poles per 1 phase) rated value • at ballast (1 pole per 1 phase) rated value • at ballast (2 poles per 1 phase) rated value • at ballast (2 poles per 1 phase) rated value • at ballast (2 poles per 1 phase) rated value • at tesistive load (1 pole per 1 phase) rated value • at resistive load (2 poles per 1 phase) rated value • at resistive load (1 pole per 1 phase) rated value • at resistive load (2 poles per 1 phase) rated value • at resistive load (3 poles per 3 phases) rated value • at resistive load (3 poles per 3 phases) rated value • at resistive load (6 poles per 1 phase) rated value • at resistive load (6 poles per 1 phase) rated value • at resistive load (7 poles per 1 phase) rated value • at resistive load (7 poles per 1 phase) rated value • at resistive load (6 poles per 1 phase) rated value • at resistive load (7 poles per 1 phase) rated value • at resistive load (6 poles per 1 phase) rated value • at resistive load (6 poles per 3 phases) rated value • at resistive load (6 poles per 1 phase) rated value • at resistive load (7 poles per 3 phases) rated value • at resistive load (7 poles per 1 phase) rated value • at resistive load (7 poles per 3 phases) rated value • at resistive load (7 poles per 3 phases) rated value • at resistive load (7 poles per 3 phases) rated value • at resistive load (7 poles per 3 phases) rated value • at resistive load (8 poles per           | General technical data                                       |   |
| touch protection against electrical shock installation allitude [ft] at height above sea level maximum ambient temperature • during storage • during operation -13 +104 "F  • during operation -13 +104 "F  • during operation -13 +104 "F  • during operation -25 +40 "C  country of origin  Contactor  size of contactor  number of NC contacts for main contacts  | weight [lb]  | 3 lb  |
| installation altitude [ft] at height above sea level maximum ambient temperature [°F] eduring storage - 22 +149 °F during storage - 30 +65 °C ambient temperature eduring storage - 30 +65 °C country of origin USA  Contactor size of contactor size of contacts for main contacts - 5 number of NC contacts for main contacts - 6 operating voltage for main current circuit at AC at 60 Hz maximum Type of main contacts  mechanical service life (operating cycles) of the main contacts with electronic ballast [LED driver] (1 pole per 1 phase) rated value e at tungsten (2 poles per 1 phase) rated value at tungsten (3 poles per 3 phases) rated value e at ballast (2 poles per 1 phase) rated value e at ballast (2 poles per 1 phase) rated value e at ballast (2 poles per 1 phase) rated value e at tallast (3 poles per 3 phases) rated value e at ballast (2 poles per 1 phase) rated value e at tallast (2 poles per 1 phase) rated value e at ballast (3 poles per 3 phases) rated value e at ballast (3 poles per 3 phases) rated value e at tallast (4 pole per 1 phase) rated value e at tallast (5 poles per 1 phase) rated value e at tallast (6 poles per 1 phase) rated value e at tallast (6 poles per 1 phase) rated value e at tallast (7 pole per 1 phase) rated value e at resistive load (1 pole per 1 phase) rated value e at resistive load (2 poles per 1 phase) rated value e at resistive load (3 poles per 3 phases) rated value e at resistive load (3 poles per 3 phases) rated value e at resistive load (3 poles per 3 phases) rated value e at resistive load (3 poles per 3 phases) rated value e at resistive load (3 poles per 3 phases) rated value e at resistive load (3 poles per 3 phases) rated value e at resistive load (3 poles per 3 phases) rated value e at resistive load (3 poles per 3 phases) rated value e at resistive load (5 poles per 4 phase) rated value e at resistive load (6 poles per 4 phase) rated value e at resistive load (7 poles per 4 phase) rated value e at resistive load (8 poles per 4 phase) rated value e at resistive lo                       | Height x Width x Depth [in]                                  | 7.39 × 4.18 × 3.86 in   |
| ambient temperature ["F]  • during storage • during operation  ambient temperature  • during storage • during operation  ambient temperature  • during storage • during operation  -30 +65 °C  • during operation  -25 +40 °C  Country of origin  USA  USA  Contactor  size of contactor  size of contacts for main contacts  number of NC contacts for main contacts  perating voltage for main current circuit at AC at 60 Hz  maximum  Type of main contacts  Type of main contacts  for main contacts  silver alloy, double break  mechanical service life (operating cycles) of the main contacts  typical  contact rating of the main contacts of lighting contactor  • with electronic ballast [LED driver] (1 pole per 1 phase)  rated value  • at tungsten (2 poles per 1 phase) rated value  • at tungsten (3 poles per 3 phases) rated value  • at tungsten (3 poles per 3 phases) rated value  • at ballast (1 pole per 1 phase) rated value  • at ballast (2 poles per 1 phase) rated value  • at ballast (2 poles per 1 phase) rated value  • at ballast (3 poles per 3 phases) rated value  • at ballast (2 poles per 1 phase) rated value  • at resistive load (1 pole per 1 phase) rated value  • at resistive load (2 poles per 1 phase) rated value  • at resistive load (2 poles per 1 phase) rated value  • at resistive load (2 poles per 1 phase) rated value  • at resistive load (2 poles per 1 phase) rated value  • at resistive load (2 poles per 1 phase) rated value  • at resistive load (3 poles per 3 phases) rated value  • at resistive load (3 poles per 3 phases) rated value  • at resistive load (3 poles per 3 phases) rated value  • at resistive load (3 poles per 3 phases) rated value  • at resistive load (6 poles per 1 phase) rated value  • at resistive load (7 pole per 1 phase) rated value  • at resistive load (7 pole per 1 phase) rated value  • at resistive load (7 pole per 1 phase) rated value  • at resistive load (8 poles per 3 phases) rated value  • at resistive load (9 poles per 3 phases) rated value  • at resistive load (9 poles per 3 phases                   | touch protection against electrical shock                    | Main circuit (finger-safe); Control circuit (finger-safe)               |
| • during storage • during operation ambient temperature • during storage • during storage • during operation • during storage • during operation • during operation • during operation • 225 +40 °C  country of origin  USA  Contactor  size of contactor  number of NO contacts for main contacts  number of NO contacts for main current circuit at AC at 60 Hz maximum  Type of main contacts  mechanical service life (operating cycles) of the main contacts typical  ontact rating of the main contacts of lighting contactor  • with electronic ballast [LED driver] (1 pole per 1 phase) rated value • at tungsten (2 poles per 1 phase) rated value • at tungsten (3 poles per 3 phases) rated value • at ballast (2 poles per 1 phase) rated value • at ballast (1 pole per 1 phase) rated value • at ballast (2 poles per 1 phase) rated value • at ballast (1 pole per 1 phase) rated value • at ballast (2 poles per 1 phase) rated value • at ballast (1 pole per 1 phase) rated value • at ballast (2 poles per 3 phases) rated value • at ballast (2 poles per 3 phases) rated value • at ballast (2 poles per 3 phases) rated value • at tresistive load (1 pole per 1 phase) rated value • at resistive load (2 poles per 1 phase) rated value • at resistive load (3 poles per 3 phases) rated value • at resistive load (3 poles per 3 phases) rated value • at resistive load (3 poles per 3 phases) rated value • at resistive load (3 poles per 3 phases) rated value • at resistive load (3 poles per 3 phases) rated value • at resistive load (3 poles per 3 phases) rated value • at resistive load (3 poles per 3 phases) rated value  number of NC contacts for auxiliary contacts  o  number of NC contacts for auxiliary contacts  o  o  number of NC contacts for auxiliary contacts  o  o  o  o  o  o  o  o  o  o  o  o  o  | installation altitude [ft] at height above sea level maximum | 6560 ft   |
| <ul> <li>during operation</li> <li>-13 +104 °F</li> <li>ambient temperature</li> <li>during storage</li> <li>during operation</li> <li>25 +40 °C</li> <li>country of origin</li> <li>USA</li> </ul> Contactor <ul> <li>size of contactor</li> <li>number of NO contacts for main contacts</li> <li>operating voltage for main current circuit at AC at 60 Hz</li> <li>maximum</li> <li>Type of main contacts</li> <li>mechanical service life (operating cycles) of the main contacts typical</li> <li>contact rating of the main contacts of lighting contactor</li> <li>with electronic ballast [LED driver] (1 pole per 1 phase) rated value</li> <li>at tungsten (1 pole per 1 phase) rated value</li> <li>at tungsten (2 poles per 1 phase) rated value</li> <li>at tungsten (3 poles per 3 phases) rated value</li> <li>at ballast (2 poles per 1 phase) rated value</li> <li>at ballast (2 poles per 1 phase) rated value</li> <li>at ballast (3 poles per 3 phases) rated value</li> <li>at ballast (3 poles per 3 phases) rated value</li> <li>at ballast (3 poles per 3 phases) rated value</li> <li>at resistive load (1 pole per 1 phase) rated value</li> <li>at resistive load (2 poles per 1 phase) rated value</li> <li>at resistive load (3 poles per 3 phases) rated value</li> <li>at resistive load (3 poles per 3 phases) rated value</li> <li>at resistive load (3 poles per 3 phases) rated value</li> <li>at resistive load (3 poles per 3 phases) rated value</li> <li>aumber of NO contacts for auxiliary contacts</li> </ul> number of NO contacts for auxiliary contacts <ul> <li>0</li> </ul>   | ambient temperature [°F]                                     |   |
| ambient temperature  • during storage • during operation  -25 +40 °C  country of origin  USA  Contactor  size of contactor  number of NO contacts for main contacts  poperating voltage for main current circuit at AC at 60 Hz maximum  Type of main contacts  mechanical service life (operating cycles) of the main contacts  prated value  • at tungsten (1 pole per 1 phase) rated value  • at tungsten (2 poles per 1 phase) rated value  • at ballast (1 pole per 1 phase) rated value  • at ballast (2 poles per 1 phase) rated value  • at thallast (2 poles per 1 phase) rated value  • at thallast (2 poles per 1 phase) rated value  • at thallast (2 poles per 1 phase) rated value  • at thallast (2 poles per 1 phase) rated value  • at thallast (2 poles per 1 phase) rated value  • at thallast (2 poles per 1 phase) rated value  • at thallast (2 poles per 1 phase) rated value  • at thallast (2 poles per 1 phase) rated value  • at thallast (2 poles per 1 phase) rated value  • at thallast (3 poles per 3 phases) rated value  • at the sistive load (1 pole per 1 phase) rated value  • at resistive load (2 poles per 1 phase) rated value  • at resistive load (2 poles per 1 phase) rated value  • at resistive load (2 poles per 1 phase) rated value  • at resistive load (2 poles per 3 phases) rated value  • at resistive load (2 poles per 3 phases) rated value  • at resistive load (3 poles per 3 phases) rated value  • at resistive load (2 poles per 3 phases) rated value  • at resistive load (3 poles per 3 phases) rated value  • at resistive load (3 poles per 3 phases) rated value  • at resistive load (3 poles per 3 phases) rated value  • at resistive load (3 poles per 3 phases) rated value  • at resistive load (3 poles per 3 phases) rated value  • at resistive load (3 poles per 3 phases) rated value  • at resistive load (5 poles per 3 phases) rated value  • at resistive load (6 poles per 3 phases) rated value  • at resistive load (7 poles per 3 phases) rated value  • at resistive load (8 poles per 3 phases) rated value  • at resistive load               | during storage   | -22 +149 °F   |
| • during storage • during operation 25 +40 °C  country of origin USA  USA  USA  Contactor  size of contactor  size of contacts for main contacts 15 +40 °C  number of NO contacts for main contacts 56 +40 °C  number of NC contacts for main contacts 66 +600 V  maximum  Type of main current circuit at AC at 60 Hz maximum  Type of main contacts  mechanical service life (operating cycles) of the main contacts typical  contact rating of the main contacts of lighting contactor  • with electronic ballast [LED driver] (1 pole per 1 phase) rated value • at tungsten (1 pole per 1 phase) rated value • at tungsten (2 poles per 1 phase) rated value • at tungsten (3 poles per 3 phases) rated value • at ballast (1 pole per 1 phase) rated value • at ballast (2 poles per 1 phase) rated value • at ballast (3 poles per 3 phases) rated value • at ballast (3 poles per 3 phases) rated value • at ballast (3 poles per 3 phases) rated value • at ballast (4 pole per 1 phase) rated value • at ballast (5 poles per 1 phase) rated value • at ballast (6 poles per 1 phase) rated value • at tresistive load (1 pole per 1 phase) rated value • at resistive load (2 poles per 1 phase) rated value • at resistive load (2 poles per 1 phase) rated value • at resistive load (2 poles per 1 phase) rated value • at resistive load (2 poles per 3 phases) rated value • at resistive load (2 poles per 3 phases) rated value • at resistive load (3 poles per 3 phases) rated value • at resistive load (3 poles per 3 phases) rated value • at resistive load (3 poles per 3 phases) rated value • at resistive load (3 poles per 3 phases) rated value • at resistive load (3 poles per 3 phases) rated value • at resistive load (3 poles per 3 phases) rated value • at resistive load (3 poles per 3 phases) rated value • at resistive load (3 poles per 3 phases) rated value • at resistive load (3 poles per 3 phases) rated value • at resistive load (3 poles per 3 phases) rated value  | during operation   | -13 +104 °F   |
| <ul> <li>• during operation</li> <li>-25 +40 °C</li> <li>country of origin</li> <li>USA</li> </ul> Size of contactor <ul> <li>number of NO contacts for main contacts</li> <li>6</li> <li>operating voltage for main current circuit at AC at 60 Hz</li> <li>maximum</li> <li>Type of main contacts</li> <li>mechanical service life (operating cycles) of the main contacts</li> <li>independent of the main contacts of lighting contacts</li> <li>with electronic ballast [LED driver] (1 pole per 1 phase) rated value</li> <li>at tungsten (1 pole per 1 phase) rated value</li> <li>at tungsten (2 poles per 1 phase) rated value</li> <li>at tungsten (3 poles per 3 phases) rated value</li> <li>at ballast (1 pole per 1 phase) rated value</li> <li>at ballast (2 poles per 1 phase) rated value</li> <li>at ballast (3 poles per 3 phases) rated value</li> <li>at at lallast (3 poles per 3 phases) rated value</li> <li>at resistive load (1 pole per 1 phase) rated value</li> <li>at resistive load (2 poles per 1 phase) rated value</li> <li>at resistive load (2 poles per 3 phases) rated value</li> <li>at resistive load (2 poles per 3 phases) rated value</li> <li>at resistive load (2 poles per 3 phases) rated value</li> <li>at resistive load (2 poles per 3 phases) rated value</li> <li>at resistive load (2 poles per 3 phases) rated value</li> <li>at resistive load (3 poles per 3 phases) rated value</li> <li>at resistive load (2 poles per 3 phases) rated value</li> <li>at resistive load (3 poles per 3 phases) rated value</li> <li>at resistive load (2 poles per 3 phases) rated value</li> <li>at resistive load (3 poles per 3 phases) rated value</li> <li>at resistive load (5 poles per 3 phases) rated value</li> <li>at resistive load (6 poles per 3 phases) rated value</li> <li>at resistive load (7 pole per 1 phase) rated value</li> <li>at resistive load (7 pole per 1 phase) rated value</li> <li>at resistive load (7 poles per 3 phases) rated value</li> <li>at resistive load (7 poles per 3 phases) rated value</li> <li>at resistive load (7 pole</li></ul>            | ambient temperature  |   |
| country of origin  Contactor  size of contactor  size of contacts  number of NC contacts for main contacts  operating voltage for main current circuit at AC at 60 Hz maximum  Type of main contacts  mechanical service life (operating cycles) of the main contacts  with electronic ballast [LED driver] (1 pole per 1 phase) rated value  • at tungsten (1 pole per 1 phase) rated value  • at tungsten (2 poles per 3 phases) rated value  • at ballast (2 poles per 1 phase) rated value  • at ballast (3 poles per 3 phases) rated value  • at resistive load (1 pole per 1 phase) rated value  • at resistive load (2 poles per 1 phase) rated value  • at resistive load (3 poles per 3 phases) rated value  • at resistive load (3 poles per 3 phases) rated value  • at resistive load (3 poles per 3 phases) rated value  • at resistive load (3 poles per 3 phases) rated value  • at resistive load (3 poles per 3 phases) rated value  • at resistive load (3 poles per 3 phases) rated value  • at resistive load (3 poles per 3 phases) rated value  • at resistive load (3 poles per 3 phases) rated value  • at resistive load (3 poles per 3 phases) rated value  • at resistive load (3 poles per 3 phases) rated value  • at resistive load (3 poles per 3 phases) rated value  • at resistive load (3 poles per 3 phases) rated value  • at resistive load (3 poles per 3 phases) rated value  • at resistive load (5 poles per 3 phases) rated value  • at resistive load (6 poles per 3 phases) rated value  • at resistive load (7 pole per 1 phase) rated value  • at resistive load (8 poles per 3 phases) rated value  • at resistive load (9 poles per 3 phases) rated value  • at resistive load (9 poles per 3 phases) rated value  • at resistive load (9 poles per 3 phases) rated value  • at resistive load (9 poles per 3 phases) rated value  • at resistive load (9 poles per 3 phases) rated value  • at resistive load (9 poles per 3 phases) rated value  • at resistive load (9 poles per 3 phases) rated value  • at resistive load (9 poles per 3 phases) rated value  • at resis           | during storage   | -30 +65 °C  |
| Size of contactor  size of contacts for main contacts  number of NC contacts for main contacts  operating voltage for main current circuit at AC at 60 Hz maximum  Type of main contacts  mechanical service life (operating cycles) of the main contacts typical  outlier tating of the main contacts of lighting contactor  • with electronic ballast [LED driver] (1 pole per 1 phase) rated value  • at tungsten (1 pole per 1 phase) rated value  • at tungsten (2 poles per 1 phase) rated value  • at tungsten (3 poles per 3 phases) rated value  • at ballast (1 pole per 1 phase) rated value  • at ballast (2 poles per 1 phase) rated value  • at ballast (2 poles per 1 phase) rated value  • at tresistive load (1 pole per 1 phase) rated value  • at resistive load (1 pole per 1 phase) rated value  • at resistive load (2 poles per 3 phases) rated value  • at resistive load (3 poles per 3 phases) rated value  • at resistive load (3 poles per 3 phases) rated value  • at resistive load (3 poles per 3 phases) rated value  • at resistive load (3 poles per 3 phases) rated value  • at resistive load (3 poles per 3 phases) rated value  • at resistive load (3 poles per 3 phases) rated value  • at resistive load (3 poles per 3 phases) rated value  • at resistive load (3 poles per 3 phases) rated value  • at resistive load (3 poles per 3 phases) rated value  • at resistive load (5 poles per 3 phases) rated value  • at resistive load (6 poles per 3 phases) rated value  • at resistive load (7 pole per 1 phase) rated value  • at resistive load (8 poles per 3 phases) rated value  • at resistive load (9 poles per 3 phases) rated value  • at resistive load (9 poles per 3 phases) rated value  • at resistive load (9 poles per 3 phases) rated value  • at resistive load (9 poles per 3 phases) rated value  • at resistive load (9 poles per 3 phases) rated value  • at resistive load (9 poles per 3 phases) rated value  • at resistive load (9 poles per 3 phases) rated value  • at resistive load (9 poles per 3 phases) rated value  • at resistive load (9 pol           | during operation   | -25 +40 °C  |
| size of contactor  number of NO contacts for main contacts  number of NC contacts for main contacts  operating voltage for main current circuit at AC at 60 Hz maximum  Type of main contacts  mechanical service life (operating cycles) of the main contacts typical  contact rating of the main contacts of lighting contactor  • with electronic ballast [LED driver] (1 pole per 1 phase) rated value  • at tungsten (1 pole per 1 phase) rated value  • at tungsten (2 poles per 1 phase) rated value  • at tungsten (3 poles per 3 phases) rated value  • at ballast (4 pole per 1 phase) rated value  • at ballast (2 poles per 1 phase) rated value  • at tesistive load (1 pole per 1 phase) rated value  • at resistive load (2 poles per 1 phase) rated value  • at resistive load (2 poles per 3 phases) rated value  • at resistive load (3 poles per 3 phases) rated value  • at resistive load (3 poles per 3 phases) rated value  • at resistive load (3 poles per 3 phases) rated value  • at resistive load (5 poles per 6 phase) rated value  • at resistive load (6 poles per 7 phase) rated value  • at resistive load (7 pole per 7 phase) rated value  • at resistive load (8 poles per 7 phase) rated value  • at resistive load (9 poles per 7 phase) rated value  • at resistive load (7 pole per 7 phase) rated value  • at resistive load (8 poles per 8 phases) rated value  • at resistive load (9 poles per 1 phase) rated value  • at resistive load (8 poles per 8 phases) rated value  • at resistive load (9 poles per 1 phase) rated value  • at resistive load (8 poles per 8 phases) rated value  • at resistive load (9 poles per 1 phase) rated value  • at resistive load (8 poles per 8 phases) rated value  • at resistive load (9 poles per 9 phase) rated value  • at resistive load (9 poles per 1 phase) rated value  • at resistive load (9 poles per 1 phase) rated value  • at resistive load (9 poles per 1 phase) rated value  • at resistive load (9 poles per 1 phase) rated value  • at resistive load (9 poles per 1 phase) rated value   | country of origin  | USA   |
| number of NO contacts for main contacts  number of NC contacts for main current circuit at AC at 60 Hz maximum  Type of main contacts  silver alloy, double break  mechanical service life (operating cycles) of the main contacts typical  contact rating of the main contacts of lighting contactor  • with electronic ballast [LED driver] (1 pole per 1 phase) rated value  • at tungsten (1 pole per 1 phase) rated value  • at tungsten (2 poles per 1 phase) rated value  • at tungsten (3 poles per 3 phases) rated value  • at ballast (1 pole per 1 phase) rated value  • at ballast (2 poles per 1 phase) rated value  • at ballast (3 poles per 3 phases) rated value  • at tallast (3 poles per 3 phases) rated value  • at tesistive load (1 pole per 1 phase) rated value  • at resistive load (2 poles per 1 phase) rated value  • at resistive load (2 poles per 1 phase) rated value  • at resistive load (3 poles per 3 phases) rated value  • at resistive load (3 poles per 3 phases) rated value  • at resistive load (3 poles per 3 phases) rated value  • at resistive load (3 poles per 3 phases) rated value  • at resistive load (5 poles per 3 phases) rated value  • at resistive load (6 poles per 3 phases) rated value  • at resistive load (7 poles per 3 phases) rated value  • at resistive load (8 poles per 3 phases) rated value  • at resistive load (7 poles per 3 phases) rated value  • at resistive load (8 poles per 3 phases) rated value  • at resistive load (8 poles per 3 phases) rated value  • at resistive load (8 poles per 3 phases) rated value  • at resistive load (8 poles per 3 phases) rated value  • at resistive load (8 poles per 3 phases) rated value  • at resistive load (8 poles per 3 phases) rated value  • at resistive load (8 poles per 3 phases) rated value  • at resistive load (8 poles per 3 phases) rated value  • at resistive load (8 poles per 3 phases) rated value   | Contactor  |   |
| number of NC contacts for main contacts  operating voltage for main current circuit at AC at 60 Hz maximum  Type of main contacts  mechanical service life (operating cycles) of the main contacts typical  contact rating of the main contacts of lighting contactor  • with electronic ballast [LED driver] (1 pole per 1 phase) rated value  • at tungsten (1 pole per 1 phase) rated value  • at tungsten (2 poles per 1 phase) rated value  • at tungsten (3 poles per 3 phases) rated value  • at ballast (1 pole per 1 phase) rated value  • at ballast (2 poles per 1 phase) rated value  • at ballast (2 poles per 1 phase) rated value  • at ballast (2 poles per 1 phase) rated value  • at ballast (3 poles per 3 phases) rated value  • at resistive load (1 pole per 1 phase) rated value  • at resistive load (2 poles per 1 phase) rated value  • at resistive load (2 poles per 1 phase) rated value  • at resistive load (3 poles per 3 phases) rated value  • at resistive load (3 poles per 3 phases) rated value  • at resistive load (3 poles per 3 phases) rated value  • at resistive load (3 poles per 3 phases) rated value  • at resistive load (3 poles per 3 phases) rated value  • at resistive load (3 poles per 3 phases) rated value  • at resistive load (5 poles per 1 phase) rated value  • at resistive load (6 poles per 1 phase) rated value  • at resistive load (7 poles per 1 phase) rated value  • at resistive load (8 poles per 1 phase) rated value  • at resistive load (9 poles per 1 phase) rated value  • at resistive load (9 poles per 1 phase) rated value  • at resistive load (9 poles per 1 phase) rated value  • at resistive load (9 poles per 1 phase) rated value  • at resistive load (9 poles per 1 phase) rated value  • at resistive load (9 poles per 1 phase) rated value  • at resistive load (9 poles per 1 phase) rated value  • at resistive load (9 poles per 1 phase) rated value  • at resistive load (9 poles per 1 phase) rated value   | size of contactor  | 30 Amp  |
| operating voltage for main current circuit at AC at 60 Hz maximum  Type of main contacts  mechanical service life (operating cycles) of the main contacts typical  contact rating of the main contacts of lighting contactor  • with electronic ballast [LED driver] (1 pole per 1 phase) rated value  • at tungsten (1 pole per 1 phase) rated value  • at tungsten (2 poles per 1 phase) rated value  • at tungsten (3 poles per 3 phases) rated value  • at ballast (1 pole per 1 phase) rated value  • at ballast (2 poles per 1 phase) rated value  • at ballast (3 poles per 3 phases) rated value  • at ballast (2 poles per 1 phase) rated value  • at ballast (2 poles per 1 phase) rated value  • at ballast (3 poles per 3 phases) rated value  • at ballast (2 poles per 1 phase) rated value  • at resistive load (1 pole per 1 phase) rated value  • at resistive load (1 pole per 1 phase) rated value  • at resistive load (2 poles per 1 phase) rated value  • at resistive load (3 poles per 3 phases) rated value  • at resistive load (3 poles per 3 phases) rated value  • at resistive load (3 poles per 3 phases) rated value  • at resistive load (3 poles per 3 phases) rated value  • at resistive load (3 poles per 3 phases) rated value  • at resistive load (3 poles per 3 phases) rated value  • at resistive load (3 poles per 3 phases) rated value  • at resistive load (3 poles per 3 phases) rated value  • at resistive load (3 poles per 3 phases) rated value  • at resistive load (3 poles per 3 phases) rated value  • at resistive load (3 poles per 3 phases) rated value  • at resistive load (5 poles per 3 phases) rated value  • at resistive load (6 poles per 1 phase) rated value  • at resistive load (7 pole per 1 phase) rated value  • at resistive load (8 poles per 1 phase) rated value  • at resistive load (8 poles per 1 phase) rated value  • at resistive load (8 poles per 1 phase) rated value  • at resistive load (8 poles per 1 phase) rated value  • at resistive load (8 poles per 1 phase) rated value  • at resistive load (8 poles per 1 phase) rated            | number of NO contacts for main contacts                      | 5   |
| maximum Type of main contacts  mechanical service life (operating cycles) of the main contacts typical  contact rating of the main contacts of lighting contactor  • with electronic ballast [LED driver] (1 pole per 1 phase) rated value  • at tungsten (1 pole per 1 phase) rated value  • at tungsten (2 poles per 1 phase) rated value  • at tungsten (3 poles per 3 phases) rated value  • at ballast (1 pole per 1 phase) rated value  • at ballast (1 pole per 1 phase) rated value  • at ballast (2 poles per 1 phase) rated value  • at ballast (2 poles per 1 phase) rated value  • at ballast (2 poles per 1 phase) rated value  • at ballast (2 poles per 1 phase) rated value  • at contact value  • at contact value  • at resistive load (1 pole per 1 phase) rated value  • at resistive load (2 poles per 1 phase) rated value  • at resistive load (3 poles per 3 phases) rated value  • at resistive load (3 poles per 3 phases) rated value  • at resistive load (3 poles per 3 phases) rated value  • at resistive load (3 poles per 3 phases) rated value  • at resistive load (3 poles per 3 phases) rated value  • at resistive load (3 poles per 3 phases) rated value  • at resistive load (3 poles per 3 phases) rated value  • at resistive load (3 poles per 3 phases) rated value  • at resistive load (5 poles per 1 phase) rated value  • at resistive load (6 poles per 1 phase) rated value  • at resistive load (7 poles per 1 phase) rated value  • at resistive load (8 poles per 1 phase) rated value  • at resistive load (8 poles per 1 phase) rated value  • at resistive load (8 poles per 1 phase) rated value  • at resistive load (7 poles per 1 phase) rated value  • at resistive load (8 poles per 1 phase) rated value  • at resistive load (8 poles per 1 phase) rated value  • at resistive load (8 poles per 1 phase) rated value  • at resistive load (8 poles per 1 phase) rated value  • at resistive load (8 poles per 1 phase) rated value  • at resistive load (8 poles per 1 phase) rated value  • at resistive load (8 poles per 1 phase) rated value  • at resis           | number of NC contacts for main contacts                      | 6   |
| mechanical service life (operating cycles) of the main contacts typical  contact rating of the main contacts of lighting contactor  • with electronic ballast [LED driver] (1 pole per 1 phase) rated value  • at tungsten (1 pole per 1 phase) rated value  • at tungsten (2 poles per 1 phase) rated value  • at tungsten (3 poles per 3 phases) rated value  • at tungsten (3 poles per 3 phases) rated value  • at ballast (1 pole per 1 phase) rated value  • at ballast (2 poles per 1 phase) rated value  • at ballast (2 poles per 1 phase) rated value  • at ballast (3 poles per 3 phases) rated value  • at contact (2 poles per 1 phase) rated value  • at resistive load (1 pole per 1 phase) rated value  • at resistive load (2 poles per 1 phase) rated value  • at resistive load (3 poles per 3 phases) rated value  • at resistive load (3 poles per 3 phases) rated value  • at resistive load (3 poles per 3 phases) rated value  • at resistive load (5 poles per 1 phase) rated value  • at resistive load (6 poles per 1 phase) rated value  • at resistive load (7 poles per 1 phase) rated value  • at resistive load (8 poles per 3 phases) rated value  • at resistive load (8 poles per 3 phases) rated value  • at resistive load (8 poles per 3 phases) rated value  • at resistive load (8 poles per 3 phases) rated value  • at resistive load (8 poles per 3 phases) rated value  • at resistive load (8 poles per 3 phases) rated value  • at resistive load (9 poles per 3 phases) rated value  • at resistive load (9 poles per 3 phases) rated value  • at resistive load (9 poles per 3 phases) rated value  • at resistive load (9 poles per 3 phases) rated value  • at resistive load (9 poles per 3 phases) rated value  • at resistive load (9 poles per 3 phases) rated value  • at resistive load (9 poles per 3 phases) rated value  • at resistive load (9 poles per 3 phases) rated value   |  | 600 V   |
| contact rating of the main contacts of lighting contactor  • with electronic ballast [LED driver] (1 pole per 1 phase) rated value  • at tungsten (1 pole per 1 phase) rated value  • at tungsten (2 poles per 1 phase) rated value  • at tungsten (3 poles per 3 phases) rated value  • at tungsten (3 poles per 3 phases) rated value  • at ballast (1 pole per 1 phase) rated value  • at ballast (2 poles per 1 phase) rated value  • at ballast (2 poles per 1 phase) rated value  • at ballast (3 poles per 3 phases) rated value  • at resistive load (1 pole per 1 phase) rated value  • at resistive load (2 poles per 1 phase) rated value  • at resistive load (3 poles per 3 phases) rated value  • at resistive load (3 poles per 3 phases) rated value  • at resistive load (3 poles per 3 phases) rated value  • at resistive load (3 poles per 3 phases) rated value  • at resistive load (3 poles per 3 phases) rated value  • at resistive load (5 poles per 1 phase) rated value  • at resistive load (7 poles per 1 phase) rated value  • at resistive load (8 poles per 1 phase) rated value  • at resistive load (9 poles per 1 phase) rated value  • at resistive load (1 poles per 1 phase) rated value  • at resistive load (1 poles per 1 phase) rated value  • at resistive load (1 poles per 1 phase) rated value  • at resistive load (1 poles per 1 phase) rated value  • at resistive load (1 poles per 1 phase) rated value  • at resistive load (1 poles per 1 phase) rated value  • at resistive load (1 poles per 1 phase) rated value  • at resistive load (1 poles per 1 phase) rated value  • at resistive load (1 poles per 1 phase) rated value  • at resistive load (1 poles per 1 phase) rated value  • at resistive load (2 poles per 1 phase) rated value  • at resistive load (2 poles per 1 phase) rated value  • at resistive load (2 poles per 1 phase) rated value  • at resistive load (2 poles per 1 phase) rated value  • at resistive load (1 poles per 1 phase) rated value  • at resistive load (2 poles per 1 phase) rated value  • at resistive load (1 poles per 1 p           | Type of main contacts  | Silver alloy, double break  |
| <ul> <li>with electronic ballast [LED driver] (1 pole per 1 phase) rated value</li> <li>at tungsten (1 pole per 1 phase) rated value</li> <li>at tungsten (2 poles per 1 phase) rated value</li> <li>at tungsten (3 poles per 3 phases) rated value</li> <li>at ballast (1 pole per 1 phase) rated value</li> <li>at ballast (2 poles per 1 phase) rated value</li> <li>at ballast (2 poles per 1 phase) rated value</li> <li>at ballast (3 poles per 3 phases) rated value</li> <li>at ballast (3 poles per 3 phases) rated value</li> <li>at resistive load (1 pole per 1 phase) rated value</li> <li>at resistive load (2 poles per 1 phase) rated value</li> <li>at resistive load (3 poles per 3 phases) rated value</li> <li>at resistive load (3 poles per 3 phases) rated value</li> <li>at resistive load (3 poles per 3 phases) rated value</li> <li>at resistive load (3 poles per 3 phases) rated value</li> <li>at resistive load (5 poles per 3 phases) rated value</li> <li>at resistive load (6 poles per 3 phases) rated value</li> <li>at resistive load (7 poles per 3 phases) rated value</li> <li>at resistive load (8 poles per 3 phases) rated value</li> <li>at resistive load (8 poles per 3 phases) rated value</li> <li>at resistive load (8 poles per 3 phases) rated value</li> <li>at resistive load (8 poles per 3 phases) rated value</li> <li>at resistive load (8 poles per 3 phases) rated value</li> <li>at resistive load (8 poles per 3 phases) rated value</li> <li>at resistive load (8 poles per 3 phases) rated value</li> <li>at resistive load (8 poles per 3 phases) rated value</li> <li>at resistive load (8 poles per 3 phases) rated value</li> <li>at resistive load (8 poles per 3 phases) rated value</li> <li>at resistive load (8 poles per 3 phases) rated value</li> <li>at resistive load (8 poles per 3 phases) rated value</li> <li>at resistive load (8 poles per 3 phases) rated value</li> <li>at resistive load (8 poles per 3 phases) rated value</li> <li>at resistive load (8 poles per 3 phases) rated value</li> <li>at resistive load (8 poles per 3 phas</li></ul> | · · · · · · · · · · · · · · · · · · ·                        | 100000  |
| rated value  • at tungsten (1 pole per 1 phase) rated value  • at tungsten (2 poles per 1 phase) rated value  • at tungsten (3 poles per 3 phases) rated value  • at tungsten (3 poles per 3 phases) rated value  • at ballast (1 pole per 1 phase) rated value  • at ballast (2 poles per 1 phase) rated value  • at ballast (2 poles per 1 phase) rated value  • at ballast (3 poles per 3 phases) rated value  • at resistive load (1 pole per 1 phase) rated value  • at resistive load (2 poles per 1 phase) rated value  • at resistive load (3 poles per 3 phases) rated value  • at resistive load (3 poles per 3 phases) rated value  • at resistive load (5 poles per 3 phases) rated value  • at resistive load (6 poles per 3 phases) rated value  • at resistive load (7 poles per 3 phases) rated value  • at resistive load (8 poles per 3 phases) rated value  • at resistive load (7 poles per 3 phases) rated value  • at resistive load (8 poles per 3 phases) rated value  • at resistive load (8 poles per 3 phases) rated value  • at resistive load (8 poles per 3 phases) rated value  • at resistive load (8 poles per 3 phases) rated value  • at resistive load (8 poles per 3 phases) rated value  • at resistive load (9 poles per 3 phases) rated value  • at resistive load (10 poles per 3 phases) rated value  • at resistive load (10 poles per 3 phases) rated value  • at resistive load (10 poles per 3 phases) rated value  • at resistive load (10 poles per 1 phase) rated value  • at resistive load (10 poles per 1 phase) rated value  • at resistive load (10 poles per 1 phase) rated value  • at resistive load (10 poles per 1 phase) rated value  • at resistive load (10 poles per 1 phase) rated value  • at resistive load (10 poles per 1 phase) rated value  • at resistive load (10 poles per 1 phase) rated value  • at resistive load (10 poles per 1 phase) rated value  • at resistive load (10 poles per 1 phase) rated value  • at resistive load (10 poles per 1 phase) rated value  • at resistive load (10 poles per 1 phase) rated value                                 | contact rating of the main contacts of lighting contactor    |   |
| <ul> <li>at tungsten (2 poles per 1 phase) rated value</li> <li>at tungsten (3 poles per 3 phases) rated value</li> <li>at ballast (1 pole per 1 phase) rated value</li> <li>at ballast (2 poles per 1 phase) rated value</li> <li>at ballast (2 poles per 1 phase) rated value</li> <li>at ballast (3 poles per 3 phases) rated value</li> <li>at resistive load (1 pole per 1 phase) rated value</li> <li>at resistive load (2 poles per 1 phase) rated value</li> <li>at resistive load (3 poles per 3 phases) rated value</li> <li>at resistive load (3 poles per 3 phases) rated value</li> <li>at resistive load (5 poles per 3 phases) rated value</li> <li>at resistive load (6 poles per 3 phases) rated value</li> <li>at resistive load (7 poles per 3 phases) rated value</li> <li>at resistive load (8 poles per 3 phases) rated value</li> <li>at resistive load (7 poles per 3 phases) rated value</li> <li>at resistive load (8 poles per 3 phases) rated value</li> <li>at resistive load (8 poles per 3 phases) rated value</li> <li>at resistive load (8 poles per 3 phases) rated value</li> <li>at resistive load (9 poles per 3 phases) rated value</li> <li>at resistive load (1 poles per 3 phases) rated value</li> <li>at resistive load (1 poles per 3 phases) rated value</li> <li>at resistive load (1 poles per 3 phases) rated value</li> <li>at resistive load (1 poles per 3 phases) rated value</li> <li>at resistive load (1 poles per 3 phases) rated value</li> <li>at resistive load (1 poles per 3 phases) rated value</li> <li>at resistive load (1 poles per 3 phases) rated value</li> <li>at resistive load (1 poles per 3 phases) rated value</li> <li>at resistive load (1 poles per 3 phases) rated value</li> <li>at resistive load (2 poles per 3 phases) rated value</li> <li>at resistive load (2 poles per 3 phases) rated value</li> <li>at resistive load (2 poles per 3 phases) rated value</li> <li>at resistive load (2 poles per 3 phases) rated value</li> <li>at resistive load (2 poles per 3 phases) rated value</li> <li>at resistive load (2 poles per 3 phases</li></ul> |  | 10A @120V / 3A @277V 1p 1ph   |
| <ul> <li>at tungsten (3 poles per 3 phases) rated value</li> <li>at ballast (1 pole per 1 phase) rated value</li> <li>at ballast (2 poles per 1 phase) rated value</li> <li>at ballast (2 poles per 1 phase) rated value</li> <li>at ballast (3 poles per 3 phases) rated value</li> <li>at resistive load (1 pole per 1 phase) rated value</li> <li>at resistive load (2 poles per 1 phase) rated value</li> <li>at resistive load (3 poles per 3 phases) rated value</li> <li>at resistive load (3 poles per 3 phases) rated value</li> <li>at resistive load (5 poles per 3 phases) rated value</li> <li>at resistive load (6 poles per 3 phases) rated value</li> <li>at resistive load (7 poles per 3 phases) rated value</li> <li>at resistive load (8 poles per 3 phases) rated value</li> <li>at resistive load (7 poles per 3 phases) rated value</li> <li>at resistive load (8 poles per 3 phases) rated value</li> <li>at resistive load (8 poles per 3 phases) rated value</li> <li>at resistive load (8 poles per 3 phases) rated value</li> <li>at resistive load (8 poles per 3 phases) rated value</li> <li>at resistive load (9 poles per 3 phases) rated value</li> <li>at resistive load (9 poles per 3 phases) rated value</li> <li>at resistive load (8 poles per 3 phases) rated value</li> <li>at resistive load (9 poles per 3 phases) rated value</li> <li>at resistive load (9 poles per 3 phases) rated value</li> <li>at resistive load (9 poles per 3 phases) rated value</li> <li>at resistive load (9 poles per 3 phases) rated value</li> <li>at resistive load (9 poles per 3 phases) rated value</li> <li>at resistive load (9 poles per 3 phases) rated value</li> <li>at resistive load (9 poles per 3 phases) rated value</li> <li>at resistive load (9 poles per 3 phases) rated value</li> <li>at resistive load (9 poles per 3 phases) rated value</li> <li>at resistive load (9 poles per 1 phase) rated value</li> <li>at resistive load (9 poles per 1 phase) rated value</li> <li>at resistive load (9 poles per 1 phase) rated value</li> <li>at resistive load (9 poles per 1 ph</li></ul> | • at tungsten (1 pole per 1 phase) rated value               | 20A @277V 1p 1ph  |
| <ul> <li>at ballast (1 pole per 1 phase) rated value</li> <li>at ballast (2 poles per 1 phase) rated value</li> <li>at ballast (2 poles per 3 phases) rated value</li> <li>at ballast (3 poles per 3 phases) rated value</li> <li>at resistive load (1 pole per 1 phase) rated value</li> <li>at resistive load (2 poles per 1 phase) rated value</li> <li>at resistive load (3 poles per 3 phases) rated value</li> <li>at resistive load (3 poles per 3 phases) rated value</li> <li>at resistive load (5 poles per 3 phases) rated value</li> <li>at resistive load (6 poles per 3 phases) rated value</li> <li>at resistive load (7 poles per 3 phases) rated value</li> <li>at resistive load (8 poles per 3 phases) rated value</li> <li>at resistive load (8 poles per 3 phases) rated value</li> <li>at resistive load (8 poles per 3 phases) rated value</li> <li>at resistive load (8 poles per 3 phases) rated value</li> <li>at resistive load (8 poles per 3 phases) rated value</li> <li>at resistive load (9 poles per 3 phases) rated value</li> <li>at resistive load (9 poles per 3 phases) rated value</li> <li>at resistive load (9 poles per 3 phases) rated value</li> <li>at resistive load (9 poles per 3 phases) rated value</li> <li>at resistive load (9 poles per 3 phases) rated value</li> <li>at resistive load (9 poles per 3 phases) rated value</li> <li>at resistive load (9 poles per 3 phases) rated value</li> <li>at resistive load (9 poles per 3 phases) rated value</li> <li>at resistive load (9 poles per 3 phases) rated value</li> <li>at resistive load (9 poles per 3 phases) rated value</li> <li>at resistive load (9 poles per 3 phases) rated value</li> <li>at resistive load (9 poles per 3 phases) rated value</li> <li>at resistive load (9 poles per 3 phases) rated value</li> <li>at resistive load (9 poles per 1 phase) rated value</li> <li>at resistive load (9 poles per 1 phase) rated value</li> <li>at resistive load (9 poles per 1 phase) rated value</li> <li>at resistive load (9 poles per 1 phase) rated value</li> <li>at resistive load (9 poles pe</li></ul> | • at tungsten (2 poles per 1 phase) rated value              | 20A @480V 2p 1ph  |
| <ul> <li>at ballast (2 poles per 1 phase) rated value</li> <li>at ballast (3 poles per 3 phases) rated value</li> <li>at resistive load (1 pole per 1 phase) rated value</li> <li>at resistive load (2 poles per 1 phase) rated value</li> <li>at resistive load (2 poles per 1 phase) rated value</li> <li>at resistive load (3 poles per 3 phases) rated value</li> <li>at resistive load (3 poles per 3 phases) rated value</li> <li>at resistive load (5 poles per 3 phases) rated value</li> <li>at resistive load (6 poles per 3 phases) rated value</li> <li>at resistive load (7 poles per 3 phases) rated value</li> <li>at resistive load (8 poles per 3 phases) rated value</li> <li>at resistive load (8 poles per 3 phases) rated value</li> <li>at resistive load (8 poles per 3 phases) rated value</li> <li>at resistive load (9 poles per 3 phases) rated value</li> <li>at resistive load (9 poles per 3 phases) rated value</li> <li>at resistive load (9 poles per 3 phases) rated value</li> <li>at resistive load (9 poles per 3 phases) rated value</li> <li>at resistive load (9 poles per 3 phases) rated value</li> <li>at resistive load (9 poles per 3 phases) rated value</li> <li>at resistive load (9 poles per 3 phases) rated value</li> <li>at resistive load (9 poles per 3 phases) rated value</li> <li>at resistive load (9 poles per 3 phases) rated value</li> <li>at resistive load (9 poles per 3 phases) rated value</li> <li>at resistive load (9 poles per 3 phases) rated value</li> <li>at resistive load (9 poles per 3 phases) rated value</li> <li>at resistive load (9 poles per 3 phases) rated value</li> <li>at resistive load (9 poles per 3 phases) rated value</li> <li>at resistive load (9 poles per 3 phases) rated value</li> <li>at resistive load (9 poles per 3 phases) rated value</li> <li>at resistive load (9 poles per 3 phases) rated value</li> <li>at resistive load (9 poles per 3 phases) rated value</li> <li>at resistive load (9 poles per 3 phases) rated value</li> <li>at resistive load (9 poles per 3 phases) rated value</li> <li>at resisti</li></ul> | • at tungsten (3 poles per 3 phases) rated value             | 20A @480V 3p 3ph  |
| at ballast (3 poles per 3 phases) rated value at resistive load (1 pole per 1 phase) rated value at resistive load (2 poles per 1 phase) rated value at resistive load (2 poles per 1 phase) rated value at resistive load (3 poles per 3 phases) rated value 30A @600V 2p 1ph at resistive load (3 poles per 3 phases) rated value 30A @600V 3p 3ph  Auxiliary contact  number of NC contacts for auxiliary contacts  0 number of NO contacts for auxiliary contacts 0  | • at ballast (1 pole per 1 phase) rated value                | 30A @347V 1p 1ph  |
| at resistive load (1 pole per 1 phase) rated value at resistive load (2 poles per 1 phase) rated value at resistive load (2 poles per 3 phases) rated value at resistive load (3 poles per 3 phases) rated value  Auxiliary contact  number of NC contacts for auxiliary contacts  number of NO contacts for auxiliary contacts  0  0  | • at ballast (2 poles per 1 phase) rated value               | 30A @600V 2p 1ph  |
| <ul> <li>at resistive load (2 poles per 1 phase) rated value</li> <li>at resistive load (3 poles per 3 phases) rated value</li> <li>30A @600V 2p 1ph</li> <li>30A @600V 3p 3ph</li> <li>Auxiliary contact</li> <li>number of NC contacts for auxiliary contacts</li> <li>number of NO contacts for auxiliary contacts</li> <li>0</li> </ul>  | • at ballast (3 poles per 3 phases) rated value              | 30A @600V 3p 3ph  |
| at resistive load (3 poles per 3 phases) rated value  30A @600V 3p 3ph  Auxiliary contact  number of NC contacts for auxiliary contacts  number of NO contacts for auxiliary contacts  0  0  | • at resistive load (1 pole per 1 phase) rated value         | 30A @600V 1p 1ph  |
| Auxiliary contact  number of NC contacts for auxiliary contacts  number of NO contacts for auxiliary contacts  0  0  | • at resistive load (2 poles per 1 phase) rated value        | 30A @600V 2p 1ph  |
| number of NC contacts for auxiliary contacts  number of NO contacts for auxiliary contacts  0  0   | • at resistive load (3 poles per 3 phases) rated value       | 30A @600V 3p 3ph  |
| number of NO contacts for auxiliary contacts 0   | Auxiliary contact  |   |
|  | number of NC contacts for auxiliary contacts                 | 0   |
| number of total auxiliary contacts maximum 4   | number of NO contacts for auxiliary contacts                 | 0   |
|  | number of total auxiliary contacts maximum                   | 4   |

| contact rating of auxiliary contacts of contactor according to UL  | NA                                |
|--|-----------------------------------|
| Coil   |                                   |
| type of voltage of the control supply voltage  | AC                                |
| control supply voltage   | NO                                |
| at AC at 50 Hz rated value   | 240 V                             |
| at AC at 60 Hz rated value   | 277 V                             |
|  | 248 VA                            |
| apparent pick-up power of magnet coil at AC apparent holding power of magnet coil at AC                            | 28 VA                             |
| operating range factor control supply voltage rated value of   | 0.85 1.1                          |
| magnet coil  |                                   |
| Enclosure  |                                   |
| degree of protection NEMA rating of the enclosure  | Open device (no enclosure)        |
| design of the housing  | NA                                |
| Mounting/wiring  |                                   |
| mounting position  | Vertical                          |
| fastening method   | Surface mounting and installation |
| type of electrical connection for supply voltage line-side   | Screw-type terminals              |
| tightening torque [lbf·in] for supply  | 35 35 lbf·in                      |
| type of connectable conductor cross-sections at line-side for AWG cables single or multi-stranded                  | 2x (14 8 AWG)                     |
| temperature of the conductor for supply maximum permissible  | 75 °C                             |
| material of the conductor for supply   | CU                                |
| type of electrical connection for load-side outgoing feeder  | Screw-type terminals              |
| tightening torque [lbf·in] for load-side outgoing feeder   | 35 35 lbf·in                      |
| type of connectable conductor cross-sections for AWG cables for load-side outgoing feeder single or multi-stranded | 2x (14 8 AWG)                     |
| temperature of the conductor for load-side outgoing feeder maximum permissible                                     | 75 °C                             |
| material of the conductor for load-side outgoing feeder  | CU                                |
| type of electrical connection of magnet coil   | Screw-type terminals              |
| tightening torque [lbf·in] at magnet coil  | 15 15 lbf-in                      |
| type of connectable conductor cross-sections of magnet coil for AWG cables single or multi-stranded                | 2x (18 14 AWG)                    |
| temperature of the conductor at magnet coil maximum permissible  | 75 °C                             |
| material of the conductor at magnet coil   | CU                                |
| Short-circuit current rating   |                                   |
| design of the fuse link for short-circuit protection of the main circuit required                                  | 100kA@600V (Class R or J 40A max) |
| design of the short-circuit trip   | Thermal magnetic circuit breaker  |
| maximum short-circuit current breaking capacity (Icu)  | •                                 |
| • at 240 V   | 24 kA                             |
| • at 480 V   | 65 kA                             |
| • at 600 V   | 25 kA                             |
| certificate of suitability   | NEMA ICS 2; UL 508                |
| Further information  |                                   |
| - William Through  |                                   |

Industrial Controls - Product Overview (Catalogs, Brochures,...)

www.usa.siemens.com/iccatalog

Industry Mall (Online ordering system)

https://mall.industry.siemens.com/mall/en/us/Catalog/product?mlfb=US2:LCE00C605277A

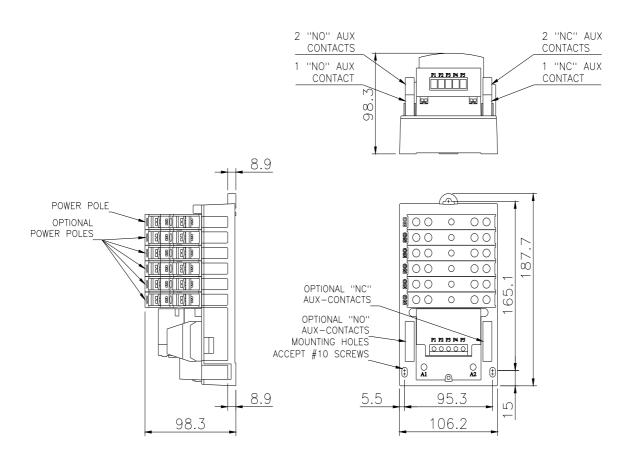
Service&Support (Manuals, Certificates, Characteristics, FAQs,...)

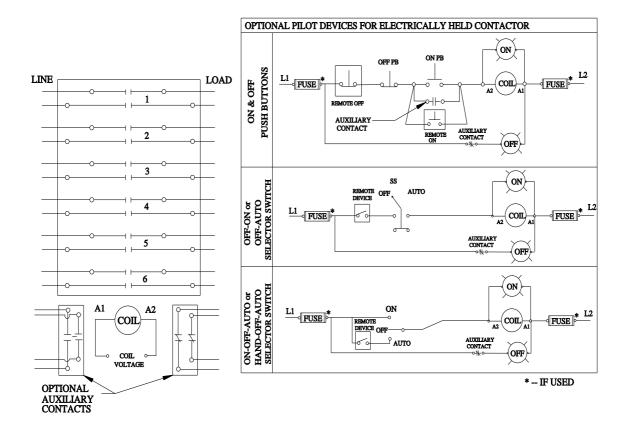
https://support.industry.siemens.com/cs/US/en/ps/US2:LCE00C605277A

Image database (product images, 2D dimension drawings, 3D models, device circuit diagrams, EPLAN macros, ...) <a href="http://www.automation.siemens.com/bilddb/cax\_de.aspx?mlfb=US2:LCE00C605277A&lang=en">http://www.automation.siemens.com/bilddb/cax\_de.aspx?mlfb=US2:LCE00C605277A&lang=en</a>

Certificates/approvals

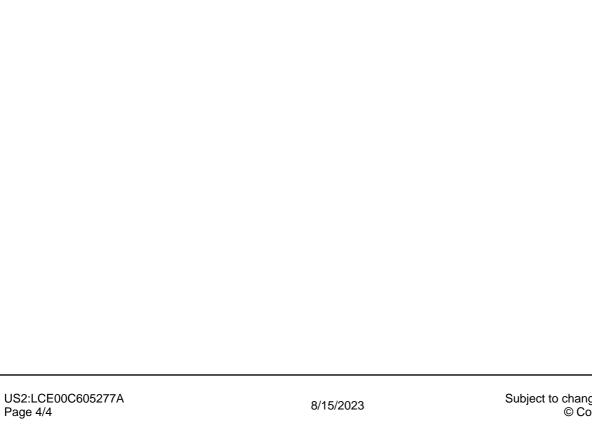
https://support.industry.siemens.com/cs/US/en/ps/US2:LCE00C605277A/certificate





D38297001

last modified: 4/5/2023 🖸



## **Mouser Electronics**

**Authorized Distributor** 

Click to View Pricing, Inventory, Delivery & Lifecycle Information:

Siemens:

LCE00C605277A