SIEMENS

Data sheet US2:LCE00C208240A



Electrically held lighting contactor, (convertible to mech. held), Amp rating 30A (tungsten 20A), 2 N.C. / 8 N.O. poles, 230-240V 60Hz/220V 50Hz coil, Noncombination type, Enclosure NEMA type (open), No enclosure

Weight [Ib] 3 lb 1,39 × 4.18 × 3.86 in 1,39 × 4.18	product brand name	Class LC
Meight [tb] 3 ib Height x Width x Depth [in] 7,39 x 4.18 x 3.86 in touch protection against electrical shock Main circuit (finger-safe); Control circuit (finger-safe) installation altitude [fit] at height above sea level maximum 6660 ft ambient temperature [*F] • during storage -22 +149 *F • during storage -30 +65 *C • during storage -30 +65 *C • during storage -30 +65 *C • during operation USA country of origin USA Contactor size of contactor anian contacts 8 number of NC contacts for main contacts 9 coperating voltage for main contacts 10 coperating voltage for main contacts 10 contact rating of the main contacts 11 contact rating of the main contacts of lighting contactor • with electronic ballast (LED driver) (1 pole per 1 phase) rated value 10 • at tungsten (2 poles per 3 phases) rated value 20A @480V 2p 1ph 11 • at ballast (1 pole per 1 phase) rated value 20A @480V 3p 3ph 3ph 30A @600V 2p 1ph 11 • at tresistive load (1 pole per 1 phase) rated value 21 resistive load (1 pole per 1 phase) rated value 21 resistive load (1 pole per 1 phase) rated value 30A @600V 3p 3ph 30A	design of the product	Electrically held lighting contactor (convertible to mechanically held)
Weight	special product feature	
Helight x Width x Depth [in] touch protection against electrical shock Installation altitude [ft] at height above sea level maximum 6660 ft during storage during operation USA Contactor size of contactor size of contacts for main contacts sumber of NC contacts for main contacts preparation during voltage for main contacts preparation during voltage for main contacts see an experimental and the storage of the main contacts wechanical service life (operating cycles) of the main contacts with electronic ballast [LED driver] (1 pole per 1 phase) rated value at tungsten (1 pole per 1 phase) rated value at tungsten (2 poles per 1 phase) rated value at tungsten (2 poles per 1 phase) rated value at ballast (2 poles per 1 phase) rated value at ballast (2 poles per 1 phase) rated value at ballast (2 poles per 1 phase) rated value at ballast (2 poles per 1 phase) rated value at ballast (2 poles per 1 phase) rated value at ballast (2 poles per 1 phase) rated value at ballast (2 poles per 1 phase) rated value at resistive load (1 pole per 1 phase) rated value at resistive load (1 pole per 1 phase) rated value at resistive load (2 poles per 1 phase) rated value at resistive load (3 poles per 3 phases) rated value at resistive load (3 poles per 3 phases) rated value at resistive load (3 poles per 3 phases) rated value at resistive load (3 poles per 3 phases) rated value at resistive load (3 poles per 3 phases) rated value at resistive load (3 poles per 3 phases) rated value at resistive load (4 pole per 1 phase) rated value at resistive load (5 poles per 1 phase) rated value at resistive load (6 poles per 1 phase) rated value at resistive load (7 pole per 1 phase) rated value at resistive load (6 poles per 3 phases) rat	General technical data	
touch protection against electrical shock installation altitude (fil at height above sea level maximum ambient temperature ("Fi] • during storage • during operation ambient temperature • during operation	weight [lb]	3 lb
installation altitude [ft] at height above sea level maximum ambient temperature [*F] • during storage • during operation • 25 +40 °C country of origin USA Contactor size of contactor size of contacts for main contacts number of NC contacts for main contacts 2 poperating voltage for main current circuit at AC at 60 Hz maximum Type of main contacts silver alloy, double break 100000 Type of main contacts of lighting contactor • with electronic ballast [LED driver] (1 pole per 1 phase) rated value • at tungsten (2 poles per 1 phase) rated value • at tungsten (3 poles per 3 phases) rated value • at ballast (1 pole per 1 phase) rated value • at ballast (2 poles per 1 phase) rated value • at ballast (2 poles per 1 phase) rated value • at ballast (2 poles per 1 phase) rated value • at ballast (2 poles per 1 phase) rated value • at ballast (2 poles per 1 phase) rated value • at ballast (2 poles per 1 phase) rated value • at ballast (2 poles per 1 phase) rated value • at ballast (2 poles per 1 phase) rated value • at ballast (2 poles per 1 phase) rated value • at ballast (2 poles per 1 phase) rated value • at ballast (2 poles per 1 phase) rated value • at ballast (2 poles per 1 phase) rated value • at resistive load (2 poles per 1 phase) rated value • at resistive load (2 poles per 1 phase) rated value • at resistive load (3 poles per 3 phases) rated value • at resistive load (3 poles per 3 phases) rated value • at resistive load (3 poles per 3 phases) rated value • at resistive load (3 poles per 3 phases) rated value • at resistive load (5 poles per 1 phase) rated value • at resistive load (6 poles per 1 phase) rated value • at resistive load (7 poles per 1 phase) rated value • at resistive load (8 poles per 1 phase) rated value • at resistive load (9 poles per 1 phase) rated value • at resistive load (9 poles per 1 phase) rated value • at resistive load (9 poles per 1 phase) rated valu	Height x Width x Depth [in]	7.39 × 4.18 × 3.86 in
ambient temperature ("F] • during storage • during storage • during operation ambient temperature • during storage • during operation • during storage • during operation • during storage • during operation • 25 +40 °C country of origin USA Contactor size of contactor size of contacts for main contacts size of contacts for main contacts sumber of NC contacts for main contacts number of NC contacts for main current circuit at AC at 60 Hz maximum Type of main contacts silver alloy, double break mechanical service life (operating cycles) of the main contacts typical contact rating of the main contacts of lighting contactor • with electronic ballast [LED driver] (1 pole per 1 phase) rated value • at tungsten (1 pole per 1 phase) rated value • at tungsten (2 poles per 1 phase) rated value • at tungsten (3 poles per 3 phases) rated value • at ballast (1 pole per 1 phase) rated value • at ballast (1 pole per 1 phase) rated value • at ballast (2 poles per 1 phase) rated value • at ballast (2 poles per 1 phase) rated value • at ballast (2 poles per 1 phase) rated value • at ballast (2 poles per 1 phase) rated value • at ballast (3 poles per 3 phases) rated value • at ballast (2 poles per 1 phase) rated value • at resistive load (1 pole per 1 phase) rated value • at resistive load (2 poles per 1 phase) rated value • at resistive load (2 poles per 1 phase) rated value • at resistive load (3 poles per 3 phases) rated value • at resistive load (3 poles per 3 phases) rated value • at resistive load (3 poles per 3 phases) rated value • at resistive load (6 poles per 1 phase) rated value • at resistive load (7 pole per 1 phase) rated value • at resistive load (8 poles per 3 phases) rated value • at resistive load (7 pole per 1 phase) rated value • at resistive load (8 poles per 3 phases) rated value • at resistive load (9 poles per 3 phases) rated value • at resistive load (7 pole per 1 phase) rated value • at resistive load (8 poles per 3 phases) rated value • at resistive load (8 poles per 3 phases) rated val	touch protection against electrical shock	Main circuit (finger-safe); Control circuit (finger-safe)
during operation ambient temperature during storage during storage during operation -30 +65 °C during operation -25 +40 °C country of origin USA Contactor size of contactor number of NO contacts for main contacts number of NO contacts for main current circuit at AC at 60 Hz maximum Type of main contacts mechanical service life (operating cycles) of the main contacts typical e at tungsten (1 pole per 1 phase) rated value at tungsten (2 poles per 1 phase) rated value at ballast (2 poles per 1 phase) rated value at ballast (2 poles per 1 phase) rated value at tesistive load (1 pole per 1 phase) rated value at tesistive load (2 poles per 1 phase) rated value at resistive load (3 poles per 3 phases) rated value at resistive load (3 poles per 3 phases) rated value at resistive load (3 poles per 3 phases) rated value at resistive load (3 poles per 3 phases) rated value at resistive load (3 poles per 3 phases) rated value at resistive load (3 poles per 3 phases) rated value at resistive load (3 poles per 3 phases) rated value at resistive load (3 poles per 3 phases) rated value at resistive load (3 poles per 3 phases) rated value at resistive load (3 poles per 3 phases) rated value at resistive load (5 poles per 1 phase) rated value at resistive load (6 poles per 1 phase) rated value at resistive load (7 pole per 1 phase) rated value at resistive load (8 poles per 1 phase) rated value at resistive load (9 poles per 1 phase) rated value at resistive load (9 poles per 1 phase) rated value at resistive load (9 poles per 1 phase) rated value at resistive load (9 poles per 1 phase) rated value at resistive load (9 poles per 1 phase) rated value at resistive load (9 poles per 1 phase) rated value at resistive load (9 poles per 1 phase) rated value at resistive load (9 poles per 1 phase) rated value at resistive load (1 pole per 1 phase) rated value at resistive load (9 poles per 1 phase) rated value at resistive load (9 poles per 1 phase) rated value at resistive load (9 poles per 1 phase) rated value at	installation altitude [ft] at height above sea level maximum	6560 ft
during operation ambient temperature during storage during operation 25 +40 °C country of origin USA Contactor size of contactor number of NC contacts for main contacts number of NC contacts for main contacts poperating voltage for main current circuit at AC at 60 Hz maximum Type of main contacts mechanical service life (operating cycles) of the main contacts typical contact rating of the main contacts of lighting contactor • with electronic ballast [LED driver] (1 pole per 1 phase) rated value • at tungsten (2 poles per 1 phase) rated value • at tungsten (2 poles per 1 phase) rated value • at tungsten (3 poles per 3 phases) rated value • at ballast (1 pole per 1 phase) rated value • at ballast (1 pole per 1 phase) rated value • at ballast (2 poles per 3 phases) rated value • at ballast (3 poles per 3 phases) rated value • at ballast (1 pole per 1 phase) rated value • at ballast (2 poles per 3 phases) rated value • at ballast (3 poles per 3 phases) rated value • at tresistive load (1 pole per 1 phase) rated value • at resistive load (2 poles per 1 phase) rated value • at resistive load (2 poles per 1 phase) rated value • at resistive load (3 poles per 3 phases) rated value • at resistive load (3 poles per 3 phases) rated value • at resistive load (3 poles per 3 phases) rated value • at resistive load (3 poles per 3 phases) rated value • at resistive load (5 poles per 1 phase) rated value • at resistive load (5 poles per 1 phase) rated value • at resistive load (6 poles per 1 phase) rated value • at resistive load (7 pole per 1 phase) rated value • at resistive load (8 poles per 1 phase) rated value • at resistive load (8 poles per 1 phase) rated value • at resistive load (8 poles per 1 phase) rated value • at resistive load (8 poles per 1 phase) rated value • at resistive load (8 poles per 1 phase) rated value • at resistive load (8 poles per 1 phase) rated value • at resistive load (8 poles per 1 phase) rated value • at resistive load (8	ambient temperature [°F]	
ambient temperature • during storage • during operation country of origin USA Contactor size of contactor number of NO contacts for main contacts perating voltage for main current circuit at AC at 60 Hz maximum Type of main contacts mechanical service life (operating cycles) of the main contacts vith electronic ballast [LED driver] (1 pole per 1 phase) rated value • at tungsten (2 poles per 1 phase) rated value • at tungsten (2 poles per 1 phase) rated value • at ballast (2 poles per 1 phase) rated value • at ballast (2 poles per 1 phase) rated value • at ballast (2 poles per 1 phase) rated value • at ballast (2 poles per 1 phase) rated value • at ballast (2 poles per 1 phase) rated value • at ballast (2 poles per 1 phase) rated value • at ballast (2 poles per 1 phase) rated value • at ballast (2 poles per 1 phase) rated value • at ballast (2 poles per 1 phase) rated value • at ballast (2 poles per 1 phase) rated value • at ballast (2 poles per 1 phase) rated value • at tesistive load (1 pole per 1 phase) rated value • at resistive load (2 poles per 1 phase) rated value • at resistive load (3 poles per 3 phases) rated value • at resistive load (3 poles per 3 phases) rated value • at resistive load (3 poles per 3 phases) rated value • at resistive load (3 poles per 3 phases) rated value • at resistive load (3 poles per 3 phases) rated value • at resistive load (3 poles per 3 phases) rated value • at resistive load (3 poles per 3 phases) rated value • at resistive load (3 poles per 3 phases) rated value • at resistive load (5 poles per 3 phases) rated value • at resistive load (6 poles per 1 phase) rated value • at resistive load (7 poles per 1 phase) rated value • at resistive load (8 poles per 1 phase) rated value • at resistive load (7 poles per 1 phase) rated value • at resistive load (8 poles per 1 phase) rated value • at resistive load (8 poles per 1 phase) rated value • at resistive load (8 poles per 1 phase) rated value • at resistive load (8 poles per 1 phase) ra	during storage	-22 +149 °F
 during storage during operation -25 +40 °C country of origin USA Contactor size of contactor number of NO contacts for main contacts number of NC contacts for main contacts 2 operating voltage for main current circuit at AC at 60 Hz maximum Type of main contacts mechanical service life (operating cycles) of the main contacts typical contact rating of the main contacts of lighting contactor with electronic ballast [LED driver] (1 pole per 1 phase) rated value at tungsten (2 poles per 1 phase) rated value at tungsten (2 poles per 1 phase) rated value at ballast (1 pole per 1 phase) rated value at ballast (2 poles per 1 phase) rated value at ballast (2 poles per 1 phase) rated value at ballast (2 poles per 1 phase) rated value at ballast (3 poles per 3 phases) rated value at ballast (3 poles per 3 phases) rated value at resistive load (1 pole per 1 phase) rated value at resistive load (2 poles per 1 phase) rated value at resistive load (3 poles per 3 phases) rated value at resistive load (3 poles per 3 phases) rated value at resistive load (3 poles per 3 phases) rated value at resistive load (3 poles per 3 phases) rated value at resistive load (3 poles per 3 phases) rated value at resistive load (3 poles per 3 phases) rated value at resistive load (3 poles per 3 phases) rated value at resistive load (3 poles per 3 phases) rated value at resistive load (3 poles per 3 phases) rated value at resistive load (5 poles per 1 phase) rated value at resistive load (5 poles per 1 phase) rated value at resistive load (7 pole per 1 phase) rated value at resistive load (7 pole per 1 phase) rated value at resistive load (7 pole per 1 phase) rated value at res	 during operation 	-13 +104 °F
during operation country of origin USA Contactor size of contactor number of NO contacts for main contacts number of NC contacts for main contacts perating voltage for main current circuit at AC at 60 Hz maximum Type of main contacts mechanical service life (operating cycles) of the main contacts mechanical service life (operating cycles) of the main contacts with electronic ballast [LED driver] (1 pole per 1 phase) rated value at tungsten (1 pole per 1 phase) rated value at tungsten (2 poles per 1 phase) rated value at ballast (1 pole per 1 phase) rated value at ballast (2 poles per 1 phase) rated value at ballast (2 poles per 1 phase) rated value at ballast (3 poles per 3 phases) rated value at the salidat (4 pole per 1 phase) rated value at the salidat (5 poles per 1 phase) rated value at ballast (6 poles per 1 phase) rated value at ballast (7 pole per 1 phase) rated value at ballast (8 poles per 1 phase) rated value at ballast (9 poles per 1 phase) rated value at resistive load (1 pole per 1 phase) rated value at resistive load (1 pole per 1 phase) rated value at resistive load (2 poles per 1 phase) rated value at resistive load (2 poles per 1 phase) rated value at resistive load (2 poles per 1 phase) rated value at resistive load (2 poles per 3 phases) rated value at resistive load (2 poles per 3 phases) rated value at resistive load (2 poles per 3 phases) rated value at resistive load (3 poles per 3 phases) rated value at resistive load (3 poles per 3 phases) rated value at resistive load (3 poles per 3 phases) rated value and 6000 V 2p 1ph auxiliary contact number of NC contacts for auxiliary contacts 0 number of NC contacts for auxiliary contacts 0	ambient temperature	
Country of origin Contactor size of contacts for main contacts size of contacts for main contacts size of contacts for main contacts coperating voltage for main current circuit at AC at 60 Hz maximum Type of main contacts silver alloy, double break 100000 silver alloy, double break 100000 silver alloy, double break 100000 100000 100000 1000000 1000000	during storage	-30 +65 °C
Size of contactor size of contacts or main contacts number of NC contacts for main contacts poperating voltage for main current circuit at AC at 60 Hz maximum Type of main contacts mechanical service life (operating cycles) of the main contacts typical outlinear at tungsten (1 pole per 1 phase) rated value at tungsten (2 poles per 1 phase) rated value at tungsten (3 poles per 3 phases) rated value at ballast (2 poles per 1 phase) rated value at the slallast (3 poles per 3 phases) rated value at resistive load (1 pole per 1 phase) rated value at resistive load (2 poles per 1 phase) rated value at resistive load (3 poles per 3 phases) rated value at resistive load (3 poles per 3 phases) rated value at resistive load (3 poles per 3 phases) rated value at resistive load (3 poles per 3 phases) rated value at resistive load (3 poles per 3 phases) rated value at resistive load (3 poles per 3 phases) rated value at resistive load (3 poles per 3 phases) rated value at resistive load (3 poles per 3 phases) rated value at resistive load (3 poles per 3 phases) rated value at resistive load (3 poles per 3 phases) rated value at resistive load (3 poles per 3 phases) rated value at resistive load (3 poles per 3 phases) rated value at resistive load (3 poles per 3 phases) rated value at resistive load (3 poles per 3 phases) rated value at resistive load (3 poles per 3 phases) rated value at resistive load (5 poles per 3 phases) rated value at resistive load (6 poles per 3 phases) rated value at resistive load (7 pole per 1 phase) rated value at resistive load (8 poles per 3 phases) rated value at resistive load (9 poles per 3 phases) rated value at resistive load (1 pole per 1 phase) rated value at resistive load (1 pole per 1 phase) rated value at resistive load (1 pole per 1 phase) rated value at resistive load (1 pole per 1 phase) rated value at resistive load (1 pole per 1 phase) rated value at resistive load (1 pole per 1 phase) rated value at resistive load (1 pole per 1 phase) rate	during operation	-25 +40 °C
size of contactor number of NO contacts for main contacts number of NC contacts for main contacts poperating voltage for main current circuit at AC at 60 Hz maximum Type of main contacts mechanical service life (operating cycles) of the main contacts typical contact rating of the main contacts of lighting contactor • with electronic ballast [LED driver] (1 pole per 1 phase) rated value • at tungsten (1 pole per 1 phase) rated value • at tungsten (2 poles per 1 phase) rated value • at tungsten (3 poles per 3 phases) rated value • at ballast (1 pole per 1 phase) rated value • at ballast (2 poles per 1 phase) rated value • at ballast (3 poles per 3 phases) rated value • at tesistive load (1 pole per 1 phase) rated value • at resistive load (2 poles per 1 phase) rated value • at resistive load (2 poles per 3 phases) rated value • at resistive load (3 poles per 3 phases) rated value • at resistive load (3 poles per 3 phases) rated value • at resistive load (3 poles per 3 phases) rated value • at resistive load (3 poles per 3 phases) rated value • at resistive load (3 poles per 3 phases) rated value • at resistive load (5 poles per 3 phases) rated value • at resistive load (6 poles per 3 phases) rated value • at resistive load (7 pole per 1 phase) rated value • at resistive load (8 poles per 3 phases) rated value • at resistive load (8 poles per 3 phases) rated value • at resistive load (8 poles per 3 phases) rated value • at resistive load (8 poles per 3 phases) rated value • at resistive load (9 poles per 3 phases) rated value • at resistive load (8 poles per 3 phases) rated value • at resistive load (8 poles per 3 phases) rated value • at resistive load (8 poles per 3 phases) rated value • at resistive load (8 poles per 3 phases) rated value • at resistive load (8 poles per 3 phases) rated value • at resistive load (8 poles per 3 phases) rated value • at resistive load (8 poles per 3 phases) rated value • at resistive load (8 poles per 3 phases) rated value • at resistive load	country of origin	USA
number of NO contacts for main contacts number of NC contacts for main current circuit at AC at 60 Hz maximum Type of main contacts soliver alloy, double break mechanical service life (operating cycles) of the main contacts typical contact rating of the main contacts of lighting contactor • with electronic ballast [LED driver] (1 pole per 1 phase) rated value • at tungsten (1 pole per 1 phase) rated value • at tungsten (2 poles per 1 phase) rated value • at tungsten (3 poles per 3 phases) rated value • at ballast (1 pole per 1 phase) rated value • at ballast (2 poles per 1 phase) rated value • at ballast (3 poles per 3 phases) rated value • at to ballast (3 poles per 3 phases) rated value • at ballast (3 poles per 1 phase) rated value • at ballast (3 poles per 3 phases) rated value • at to ballast (3 poles per 3 phases) rated value • at resistive load (1 pole per 1 phase) rated value • at resistive load (2 poles per 1 phase) rated value • at resistive load (3 poles per 3 phases) rated value • at resistive load (3 poles per 3 phases) rated value • at resistive load (3 poles per 3 phases) rated value • at resistive load (5 poles per 3 phases) rated value • at resistive load (6 poles per 3 phases) rated value • at resistive load (7 poles per 3 phases) rated value • at resistive load (8 poles per 3 phases) rated value • at resistive load (8 poles per 3 phases) rated value • at resistive load (8 poles per 3 phases) rated value • at resistive load (8 poles per 3 phases) rated value • at resistive load (8 poles per 3 phases) rated value • at resistive load (8 poles per 3 phases) rated value • at resistive load (8 poles per 3 phases) rated value • at resistive load (8 poles per 3 phases) rated value • at resistive load (8 poles per 3 phases) rated value • at resistive load (8 poles per 3 phases) rated value • at resistive load (8 poles per 3 phases) rated value	Contactor	
number of NC contacts for main contacts operating voltage for main current circuit at AC at 60 Hz maximum Type of main contacts mechanical service life (operating cycles) of the main contacts typical contact rating of the main contacts of lighting contactor • with electronic ballast [LED driver] (1 pole per 1 phase) rated value • at tungsten (1 pole per 1 phase) rated value • at tungsten (2 poles per 1 phase) rated value • at tungsten (3 poles per 3 phases) rated value • at ballast (1 pole per 1 phase) rated value • at ballast (2 poles per 1 phase) rated value • at ballast (2 poles per 1 phase) rated value • at ballast (3 poles per 3 phases) rated value • at ballast (3 poles per 1 phase) rated value • at ballast (3 poles per 3 phases) rated value • at resistive load (1 pole per 1 phase) rated value • at resistive load (2 poles per 1 phase) rated value • at resistive load (2 poles per 3 phases) rated value • at resistive load (3 poles per 3 phases) rated value • at resistive load (3 poles per 3 phases) rated value • at resistive load (3 poles per 3 phases) rated value • at resistive load (5 poles per 3 phases) rated value • at resistive load (6 poles per 3 phases) rated value • at resistive load (7 poles per 3 phases) rated value • at resistive load (8 poles per 3 phases) rated value • at resistive load (9 poles per 3 phases) rated value • at resistive load (7 poles per 3 phases) rated value • at resistive load (8 poles per 3 phases) rated value • at resistive load (9 poles per 3 phases) rated value • at resistive load (7 poles per 3 phases) rated value • at resistive load (8 poles per 3 phases) rated value • at resistive load (9 poles per 3 phases) rated value • at resistive load (8 poles per 3 phases) rated value • at resistive load (9 poles per 3 phases) rated value • at resistive load (9 poles per 3 phases) rated value • at resistive load (9 poles per 3 phases) rated value • at resistive load (9 poles per 3 phases) rated value • at resistive load (9 poles per 3 phases) ra	size of contactor	30 Amp
operating voltage for main current circuit at AC at 60 Hz maximum Type of main contacts mechanical service life (operating cycles) of the main contacts typical contact rating of the main contacts of lighting contactor • with electronic ballast [LED driver] (1 pole per 1 phase) rated value • at tungsten (1 pole per 1 phase) rated value • at tungsten (2 poles per 1 phase) rated value • at tungsten (3 poles per 3 phases) rated value • at ballast (1 pole per 1 phase) rated value • at ballast (2 poles per 1 phase) rated value • at ballast (3 poles per 3 phases) rated value • at ballast (3 poles per 1 phase) rated value • at ballast (3 poles per 1 phase) rated value • at ballast (3 poles per 1 phase) rated value • at resistive load (1 pole per 1 phase) rated value • at resistive load (2 poles per 1 phase) rated value • at resistive load (3 poles per 3 phases) rated value • at resistive load (3 poles per 3 phases) rated value • at resistive load (3 poles per 3 phases) rated value • at resistive load (3 poles per 3 phases) rated value • at resistive load (3 poles per 3 phases) rated value • at resistive load (5 poles per 1 phase) rated value • at resistive load (6 poles per 1 phase) rated value • at resistive load (7 poles per 1 phase) rated value • at resistive load (8 poles per 1 phase) rated value • at resistive load (8 poles per 1 phase) rated value • at resistive load (8 poles per 1 phase) rated value • at resistive load (8 poles per 1 phase) rated value • at resistive load (9 poles per 1 phase) rated value • at resistive load (9 poles per 1 phase) rated value • at resistive load (1 pole per 1 phase) rated value • at resistive load (8 poles per 1 phase) rated value • at resistive load (8 poles per 1 phase) rated value • at resistive load (8 poles per 1 phase) rated value • at resistive load (9 poles per 1 phase) rated value • at resistive load (9 poles per 1 phase) rated value • at resistive load (9 poles per 1 phase) rated value • at resistive load (1 pole per 1 phase) rated v	number of NO contacts for main contacts	8
Type of main contacts mechanical service life (operating cycles) of the main contacts typical contact rating of the main contacts of lighting contactor • with electronic ballast [LED driver] (1 pole per 1 phase) rated value • at tungsten (1 pole per 1 phase) rated value • at tungsten (2 poles per 1 phase) rated value • at tungsten (3 poles per 3 phases) rated value • at ballast (1 pole per 1 phase) rated value • at ballast (1 pole per 1 phase) rated value • at ballast (2 poles per 1 phase) rated value • at ballast (2 poles per 3 phases) rated value • at ballast (2 poles per 1 phase) rated value • at ballast (2 poles per 1 phase) rated value • at ballast (2 poles per 1 phase) rated value • at collapse (2 poles per 3 phases) rated value • at resistive load (1 pole per 1 phase) rated value • at resistive load (2 poles per 1 phase) rated value • at resistive load (3 poles per 3 phases) rated value • at resistive load (3 poles per 3 phases) rated value • at resistive load (3 poles per 3 phases) rated value • at resistive load (3 poles per 3 phases) rated value • at resistive load (3 poles per 3 phases) rated value • at resistive load (3 poles per 3 phases) rated value • at resistive load (3 poles per 3 phases) rated value • at resistive load (3 poles per 3 phases) rated value • at resistive load (5 poles per 1 phase) rated value • at resistive load (6 poles per 1 phase) rated value • at resistive load (7 poles per 1 phase) rated value • at resistive load (8 poles per 1 phase) rated value • at resistive load (9 poles per 1 phase) rated value • at resistive load (9 poles per 1 phase) rated value • at resistive load (9 poles per 1 phase) rated value • at resistive load (9 poles per 1 phase) rated value • at resistive load (9 poles per 1 phase) rated value • at resistive load (9 poles per 1 phase) rated value • at resistive load (9 poles per 1 phase) rated value • at resistive load (9 poles per 1 phase) rated value • at resistive load (9 poles per 1 phase) rated value • at resistive	number of NC contacts for main contacts	2
mechanical service life (operating cycles) of the main contacts typical contact rating of the main contacts of lighting contactor • with electronic ballast [LED driver] (1 pole per 1 phase) rated value • at tungsten (1 pole per 1 phase) rated value • at tungsten (2 poles per 1 phase) rated value • at tungsten (3 poles per 3 phases) rated value • at ballast (1 pole per 1 phase) rated value • at ballast (1 pole per 1 phase) rated value • at ballast (2 poles per 1 phase) rated value • at ballast (2 poles per 1 phase) rated value • at ballast (3 poles per 3 phases) rated value • at resistive load (1 pole per 1 phase) rated value • at resistive load (2 poles per 1 phase) rated value • at resistive load (3 poles per 3 phases) rated value • at resistive load (3 poles per 3 phases) rated value • at resistive load (3 poles per 3 phases) rated value • at resistive load (3 poles per 3 phases) rated value • at resistive load (3 poles per 3 phases) rated value • at resistive load (3 poles per 3 phases) rated value • at resistive load (5 poles per 3 phases) rated value • at resistive load (6 poles per 3 phases) rated value • at resistive load (7 poles per 3 phases) rated value • at resistive load (8 poles per 3 phases) rated value • at resistive load (8 poles per 3 phases) rated value • at resistive load (8 poles per 3 phases) rated value • at resistive load (8 poles per 3 phases) rated value • at resistive load (8 poles per 3 phases) rated value • at resistive load (8 poles per 3 phases) rated value • at resistive load (8 poles per 3 phases) rated value • at resistive load (8 poles per 3 phases) rated value • at resistive load (9 poles per 3 phases) rated value • at resistive load (9 poles per 3 phases) rated value • at resistive load (9 poles per 3 phases) rated value		600 V
contact rating of the main contacts of lighting contactor • with electronic ballast [LED driver] (1 pole per 1 phase) rated value • at tungsten (1 pole per 1 phase) rated value • at tungsten (2 poles per 1 phase) rated value • at tungsten (3 poles per 3 phases) rated value • at tungsten (3 poles per 3 phases) rated value • at ballast (1 pole per 1 phase) rated value • at ballast (2 poles per 1 phase) rated value • at ballast (2 poles per 1 phase) rated value • at ballast (3 poles per 3 phases) rated value • at ballast (3 poles per 3 phases) rated value • at resistive load (1 pole per 1 phase) rated value • at resistive load (2 poles per 1 phase) rated value • at resistive load (2 poles per 1 phase) rated value • at resistive load (3 poles per 3 phases) rated value • at resistive load (3 poles per 3 phases) rated value • at resistive load (5 poles per 1 phase) rated value • at resistive load (6 poles per 3 phases) rated value • at resistive load (7 poles per 1 phase) rated value • at resistive load (8 poles per 1 phase) rated value • at resistive load (9 poles per 1 phase) rated value • at resistive load (1 poles per 1 phase) rated value • at resistive load (1 poles per 1 phase) rated value • at resistive load (1 poles per 1 phase) rated value • at resistive load (1 poles per 1 phase) rated value • at resistive load (1 poles per 1 phase) rated value • at resistive load (1 poles per 1 phase) rated value • at resistive load (1 poles per 1 phase) rated value • at resistive load (1 poles per 1 phase) rated value • at resistive load (1 poles per 1 phase) rated value • at resistive load (1 poles per 1 phase) rated value • at resistive load (1 poles per 1 phase) rated value • at resistive load (2 poles per 1 phase) rated value • at resistive load (2 poles per 1 phase) rated value • at language value	Type of main contacts	Silver alloy, double break
 with electronic ballast [LED driver] (1 pole per 1 phase) rated value at tungsten (1 pole per 1 phase) rated value at tungsten (2 poles per 1 phase) rated value at tungsten (3 poles per 3 phases) rated value at tungsten (3 poles per 3 phases) rated value at ballast (1 pole per 1 phase) rated value at ballast (2 poles per 1 phase) rated value at ballast (3 poles per 3 phases) rated value at ballast (3 poles per 3 phases) rated value at resistive load (1 pole per 1 phase) rated value at resistive load (2 poles per 1 phase) rated value at resistive load (3 poles per 3 phases) rated value at resistive load (3 poles per 3 phases) rated value at resistive load (3 poles per 3 phases) rated value at resistive load (3 poles per 3 phases) rated value at resistive load (5 poles per 3 phases) rated value at resistive load (6 poles per 3 phases) rated value at resistive load (7 poles per 3 phases) rated value at resistive load (8 poles per 3 phases) rated value at resistive load (8 poles per 3 phases) rated value at resistive load (8 poles per 3 phases) rated value at resistive load (8 poles per 3 phases) rated value at resistive load (8 poles per 3 phases) rated value at resistive load (8 poles per 3 phases) rated value at resistive load (8 poles per 3 phases) rated value at resistive load (8 poles per 3 phases) rated value at resistive load (8 poles per 3 phases) rated value at resistive load (8 poles per 3 phases) rated value at resistive load (9 poles per 1 phase) rated value at resistive load (9 poles per 1 phase) rated value at resistive load (1 poles per 1 phase) rated value at resistive load (1 poles per 1 phase) rated value at resistive load (1 poles per 1 phase) rated value at resistive load (1 poles per 1 phase)	() , ,	100000
rated value • at tungsten (1 pole per 1 phase) rated value • at tungsten (2 poles per 1 phase) rated value • at tungsten (3 poles per 3 phases) rated value • at tungsten (3 poles per 3 phases) rated value • at ballast (1 pole per 1 phase) rated value • at ballast (2 poles per 1 phase) rated value • at ballast (2 poles per 1 phase) rated value • at ballast (3 poles per 3 phases) rated value • at resistive load (1 pole per 1 phase) rated value • at resistive load (2 poles per 1 phase) rated value • at resistive load (3 poles per 3 phases) rated value • at resistive load (3 poles per 3 phases) rated value • at resistive load (5 poles per 1 phase) rated value • at resistive load (6 poles per 3 phases) rated value • at resistive load (7 poles per 3 phases) rated value • at resistive load (8 poles per 3 phases) rated value • at resistive load (7 poles per 3 phases) rated value • at resistive load (8 poles per 3 phases) rated value • at resistive load (7 poles per 3 phases) rated value • at resistive load (8 poles per 3 phases) rated value • at resistive load (8 poles per 3 phases) rated value • at resistive load (8 poles per 3 phases) rated value • at resistive load (8 poles per 3 phases) rated value • at resistive load (8 poles per 3 phases) rated value • at resistive load (8 poles per 3 phases) rated value • at resistive load (9 poles per 3 phases) rated value • at resistive load (9 poles per 3 phases) rated value • at resistive load (9 poles per 3 phases) rated value • at resistive load (9 poles per 3 phases) rated value • at resistive load (9 poles per 3 phases) rated value • at resistive load (9 poles per 3 phases) rated value • at resistive load (1 pole per 1 phase) rated value • at resistive load (1 pole per 1 phase) rated value • at resistive load (1 pole per 1 phase) rated value • at resistive load (1 pole per 1 phase) rated value • at resistive load (1 pole per 1 phase) rated value • at resistive load (1 pole per 1 phase) rated value • at resistive load (1 pole per 1 ph	contact rating of the main contacts of lighting contactor	
 at tungsten (2 poles per 1 phase) rated value at tungsten (3 poles per 3 phases) rated value at ballast (1 pole per 1 phase) rated value at ballast (2 poles per 1 phase) rated value at ballast (2 poles per 1 phase) rated value at ballast (3 poles per 3 phases) rated value at resistive load (1 pole per 1 phase) rated value at resistive load (2 poles per 1 phase) rated value at resistive load (2 poles per 1 phase) rated value at resistive load (3 poles per 3 phases) rated value at resistive load (3 poles per 3 phases) rated value at resistive load (5 poles per 3 phases) rated value at resistive load (6 poles per 3 phases) rated value at resistive load (7 poles per 3 phases) rated value at resistive load (8 poles per 3 phases) rated value at resistive load (8 poles per 3 phases) rated value at resistive load (8 poles per 3 phases) rated value at resistive load (8 poles per 3 phases) rated value at resistive load (8 poles per 3 phases) rated value at resistive load (9 poles per 3 phases) rated value at resistive load (9 poles per 3 phases) rated value at resistive load (1 poles per 3 phases) rated value at resistive load (1 poles per 3 phases) rated value at resistive load (1 poles per 3 phases) rated value at resistive load (1 poles per 3 phases) rated value at resistive load (1 poles per 3 phases) rated value at resistive load (1 poles per 3 phases) rated value at resistive load (1 poles per 3 phases) rated value at resistive load (1 poles per 1 phase) rated value at resistive load (1 poles per 1 phase) rated value at resistive load (1 poles per 1 phase) rated value at resistive load (1 poles per 1 phase) rated value at resistive load (1 poles per 1 phase) rated value at resistive load (1 poles per 1 phase) rated		10A @120V / 3A @277V 1p 1ph
 at tungsten (3 poles per 3 phases) rated value at ballast (1 pole per 1 phase) rated value at ballast (2 poles per 1 phase) rated value at ballast (2 poles per 3 phases) rated value at ballast (3 poles per 3 phases) rated value at resistive load (1 pole per 1 phase) rated value at resistive load (2 poles per 1 phase) rated value at resistive load (3 poles per 3 phases) rated value at resistive load (3 poles per 3 phases) rated value at resistive load (5 poles per 3 phases) rated value at resistive load (600V 3p 3ph Auxiliary contact number of NC contacts for auxiliary contacts number of NO contacts for auxiliary contacts 0 	• at tungsten (1 pole per 1 phase) rated value	20A @277V 1p 1ph
at ballast (1 pole per 1 phase) rated value at ballast (2 poles per 1 phase) rated value at ballast (2 poles per 3 phases) rated value at ballast (3 poles per 3 phases) rated value at resistive load (1 pole per 1 phase) rated value at resistive load (2 poles per 1 phase) rated value at resistive load (2 poles per 1 phase) rated value at resistive load (3 poles per 3 phases) rated value at resistive load (3 poles per 3 phases) rated value Auxiliary contact number of NC contacts for auxiliary contacts 0 number of NO contacts for auxiliary contacts 0	• at tungsten (2 poles per 1 phase) rated value	20A @480V 2p 1ph
 at ballast (2 poles per 1 phase) rated value at ballast (3 poles per 3 phases) rated value at resistive load (1 pole per 1 phase) rated value at resistive load (2 poles per 1 phase) rated value at resistive load (2 poles per 1 phase) rated value at resistive load (3 poles per 3 phases) rated value at resistive load (3 poles per 3 phases) rated value auxiliary contact number of NC contacts for auxiliary contacts number of NO contacts for auxiliary contacts 0 	• at tungsten (3 poles per 3 phases) rated value	20A @480V 3p 3ph
at ballast (3 poles per 3 phases) rated value at resistive load (1 pole per 1 phase) rated value at resistive load (2 poles per 1 phase) rated value at resistive load (2 poles per 1 phase) rated value at resistive load (3 poles per 3 phases) rated value at resistive load (3 poles per 3 phases) rated value Auxiliary contact number of NC contacts for auxiliary contacts 0 number of NO contacts for auxiliary contacts 0	• at ballast (1 pole per 1 phase) rated value	30A @347V 1p 1ph
at resistive load (1 pole per 1 phase) rated value at resistive load (2 poles per 1 phase) rated value at resistive load (2 poles per 3 phases) rated value at resistive load (3 poles per 3 phases) rated value Auxiliary contact number of NC contacts for auxiliary contacts number of NO contacts for auxiliary contacts 0	• at ballast (2 poles per 1 phase) rated value	30A @600V 2p 1ph
at resistive load (2 poles per 1 phase) rated value at resistive load (3 poles per 3 phases) rated value 30A @600V 2p 1ph 30A @600V 3p 3ph Auxiliary contact number of NC contacts for auxiliary contacts 0 number of NO contacts for auxiliary contacts 0	• at ballast (3 poles per 3 phases) rated value	30A @600V 3p 3ph
at resistive load (3 poles per 3 phases) rated value 30A @600V 3p 3ph Auxiliary contact number of NC contacts for auxiliary contacts number of NO contacts for auxiliary contacts 0 number of NO contacts for auxiliary contacts 0	• at resistive load (1 pole per 1 phase) rated value	30A @600V 1p 1ph
Auxiliary contact number of NC contacts for auxiliary contacts number of NO contacts for auxiliary contacts 0 0	• at resistive load (2 poles per 1 phase) rated value	30A @600V 2p 1ph
number of NC contacts for auxiliary contacts 0 number of NO contacts for auxiliary contacts 0	• at resistive load (3 poles per 3 phases) rated value	30A @600V 3p 3ph
number of NO contacts for auxiliary contacts 0	Auxiliary contact	
number of NO contacts for auxiliary contacts 0	number of NC contacts for auxiliary contacts	0
number of total auxiliary contacts maximum 4	number of NO contacts for auxiliary contacts	0
	number of total auxiliary contacts maximum	4

contact rating of auxiliary contacts of contactor according to UL	NA
Coil	
type of voltage of the control supply voltage	AC
control supply voltage	7.0
at AC at 50 Hz rated value	220 V
at AC at 60 Hz rated value	230 240 V
apparent pick-up power of magnet coil at AC	248 VA
apparent holding power of magnet coil at AC	28 VA
operating range factor control supply voltage rated value of magnet coil	0.85 1.1
Enclosure	
degree of protection NEMA rating of the enclosure	Open device (no enclosure)
design of the housing	NA
Mounting/wiring	
mounting position	Vertical
fastening method	Surface mounting and installation
type of electrical connection for supply voltage line-side	Screw-type terminals
tightening torque [lbf-in] for supply	35 35 lbf·in
type of connectable conductor cross-sections at line-side for AWG cables single or multi-stranded	2x (14 8 AWG)
temperature of the conductor for supply maximum permissible	75 °C
material of the conductor for supply	CU
type of electrical connection for load-side outgoing feeder	Screw-type terminals
tightening torque [lbf-in] for load-side outgoing feeder	35 35 lbf-in
type of connectable conductor cross-sections for AWG cables for load-side outgoing feeder single or multi-stranded	2x (14 8 AWG)
temperature of the conductor for load-side outgoing feeder maximum permissible	75 °C
material of the conductor for load-side outgoing feeder	CU
type of electrical connection of magnet coil	Screw-type terminals
tightening torque [lbf·in] at magnet coil	15 15 lbf-in
type of connectable conductor cross-sections of magnet coil for AWG cables single or multi-stranded	2x (18 14 AWG)
temperature of the conductor at magnet coil maximum permissible	75 °C
material of the conductor at magnet coil	CU
Short-circuit current rating	
design of the fuse link for short-circuit protection of the main circuit required	100kA@600V (Class R or J 40A max)
design of the short-circuit trip	Thermal magnetic circuit breaker
maximum short-circuit current breaking capacity (Icu)	
• at 240 V	24 kA
• at 480 V	65 kA
• at 600 V	25 kA
certificate of suitability	NEMA ICS 2; UL 508
Further information	
Industrial Controls - Bradust Overview (Catalogs - Brashuras	

Industrial Controls - Product Overview (Catalogs, Brochures,...)

www.usa.siemens.com/iccatalog

Industry Mall (Online ordering system)

https://mall.industry.siemens.com/mall/en/us/Catalog/product?mlfb=US2:LCE00C208240A

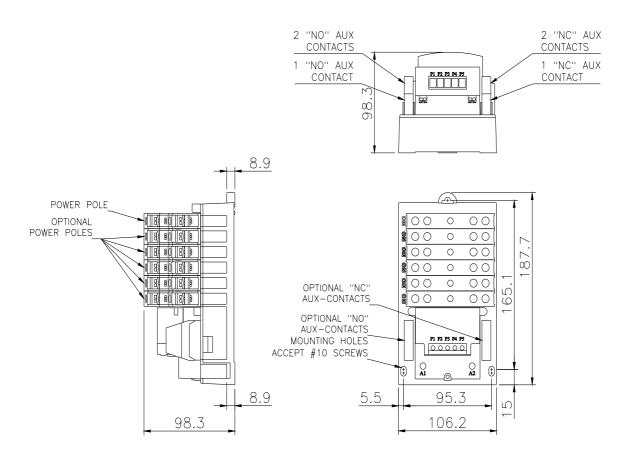
Service&Support (Manuals, Certificates, Characteristics, FAQs,...)

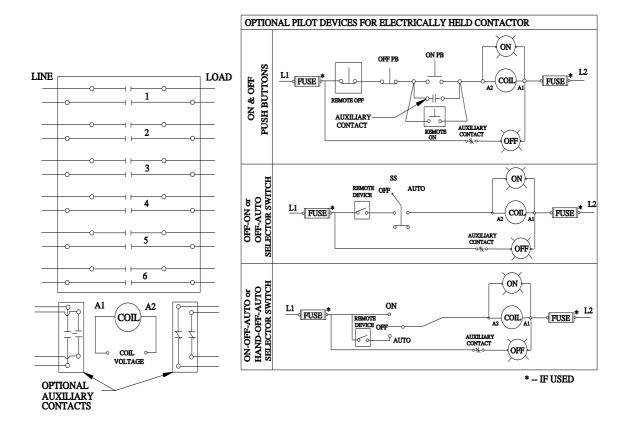
https://support.industry.siemens.com/cs/US/en/ps/US2:LCE00C208240A

Image database (product images, 2D dimension drawings, 3D models, device circuit diagrams, EPLAN macros, ...) http://www.automation.siemens.com/bilddb/cax_de.aspx?mlfb=US2:LCE00C208240A&lang=en

Certificates/approvals


https://support.industry.siemens.com/cs/US/en/ps/US2:LCE00C208240A/certificate





D38297001

last modified: 4/5/2023 🖸



Mouser Electronics

Authorized Distributor

Click to View Pricing, Inventory, Delivery & Lifecycle Information:

Siemens:

LCE00C208240A