## **SIEMENS**

## Data sheet US2:LCE00C201120A



Electrically held lighting contactor, (convertible to mech. held), Amp rating 30A (tungsten 20A), 2 N.C. / 1 N.O. poles, 115-120V 60Hz/110V 50Hz coil, Noncombination type, Enclosure NEMA type (open), No enclosure

design of the product special product feature special product (finger-safe); Control circuit (finger-safe) special product (finger-safe); Control circuit (finge	product brand name	Class LC
weight [Ib] 2 Ib Height x Width x Depth [In] 7.39 x 4.18 x 3.86 in touch protection against electrical shock Main circuit (finger-safe): Control circuit (finger-safe) installation allitude [If] at height above sea level maximum 6560 ft ft ambient temperature [IF] 4 oduring storage 22 +149 "F oduring storage -22 +149 "F oduring storage -30 +65 "C oduring storage -30 +65 "C oduring operation 25 +40 "C country of origin USA  Contactor  Size of contactor  number of NC contacts for main contacts 1 1 number of NC contacts for main contacts 2 2 operating voltage for main current circuit at AC at 60 Hz maximum  Type of main contacts 5 ising in contacts 7 ising in contacts 7 ising in contacts 7 ising in contacts 8 ising in contacts 8 ising in contact 7 ising in contact 7 ising in contact 8 ising in contact 9 is at tungsten (1 pole per 1 phase) rated value 20A @277V 1p 1ph at tungsten (2 poles per 3 phases) rated value 20A @480V 2p 1ph at ballast (1 poles per 1 phase) rated value 20A @480V 2p 1ph at ballast (2 poles per 3 phases) rated value 20A @480V 2p 1ph at ballast (2 poles per 3 phases) rated value 30A @600V 3p 3ph at resistive load (2 poles per 1 phase) rated value 2 at ballast (2 poles per 1 phase) rated value 30A @600V 3p 3ph at resistive load (2 poles per 3 phases) rated value 4 at resistive load (2 poles per 1 phase) rated value 5 at resistive load (2 poles per 3 phases) rated value 4 at resistive load (2 poles per 3 phases) rated value 5 at resistive load (3 poles per 3 phases) rated value 5 at resistive load (3 poles per 3 phases) rated value 5 at resistive load (3 poles per 3 phases) rated value 5 at resistive load (3 poles per 3 phases) rated value 5 at resistive load (3 poles per 3 phases) rated value 5 at resistive load (3 poles per 3 phases) rated value 5 at resistive load (3 poles per 3 phases) rated value 5 at resistive load (3 poles per 3 phases) rated value 5 at resistive load (3 poles per 4 phase) rated value 5 at resistive load (3 poles per 4 phase) rated value 5 at resistive lo	design of the product	Electrically held lighting contactor (convertible to mechanically held)
weight [ib] 2 lb Height x Width x Depth [in] 7.39 × 4.18 × 3.86 in touch protection against electrical shock Main circuit (finger-safe); Control circuit (finger-safe) installation altitude (fit) at height above sea level maximum 6500 ft ambient temperature [*F]  • during storage -22 +149 *F • during storage -22 +140 *F • during storage -30 +65 *C • during storage -30 +65 *C • during storage -30 +65 *C • during operation -25 +40 *C  country of origin USA  Contactor  size of contactor 30 Amp number of NC contacts for main contacts 1 number of NC contacts for main contacts 2 operating voltage for main current circuit at AC at 60 Hz maximum  Type of main contacts Silver alloy, double break mechanical service life (operating cycles) of the main contacts pyloal  contact rating of the main contacts of lighting contactor  • with electronic ballast (LED driver] (1 pole per 1 phase) rated value  • at tungsten (2 poles per 1 phase) rated value  • at tungsten (2 poles per 1 phase) rated value  • at tungsten (2 poles per 1 phase) rated value  • at ballast (2 poles per 1 phase) rated value  • at ballast (3 poles per 3 phases) rated value  • at ballast (3 poles per 3 phases) rated value  • at resistive load (1 pole per 1 phase) rated value  • at resistive load (2 poles per 1 phase) rated value  • at resistive load (2 poles per 1 phase) rated value  • at resistive load (2 poles per 1 phase) rated value  • at resistive load (3 poles per 3 phases) rated value  • at resistive load (3 poles per 3 phases) rated value  • at resistive load (3 poles per 3 phases) rated value  • at resistive load (3 poles per 3 phases) rated value  • at resistive load (3 poles per 3 phases) rated value  • at resistive load (3 poles per 3 phases) rated value  • at resistive load (3 poles per 3 phases) rated value  • at resistive load (3 poles per 3 phases) rated value  • at resistive load (3 poles per 3 phases) rated value  • at resistive load (3 poles per 3 phases) rated value  • at resistive load (4 pole per 1 phase) rated valu	special product feature	
Height x Wildh x Depth [in] touch protection against electrical shock installation altitude [ft] at height above sea level maximum 6560 ft 650 ft 6560	General technical data	
touch protection against electrical shock installation altitude (fit) at height above sea level maximum smblent temperature [*F] • during storage • during operation -13 +104 *F  • during operation -13 +104 *F  • during operation -13 +104 *F  • during operation -25 +40 *C  country of origin USA  Contactor  size of contactor  number of NC contacts for main contacts 1 number of NC contacts for main contacts	weight [lb]	2 lb
installation altitute [ft] at height above sea level maximum ambient temperature ["F]  • during storage • during operation • 25 +40 "C  country of origin  USA  Contactor  size of contactor  number of NC contacts for main contacts  1 number of NC contacts for main contacts 2 operating voltage for main current circuit at AC at 60 Hz maximum  Type of main contacts  specially service life (operating cycles) of the main contacts  voltact rating of the main contacts of lighting contactor  • with electronic ballast [LED driver] (1 pole per 1 phase) rated value • at tungsten (2 poles per 1 phase) rated value • at tungsten (3 poles per 3 phases) rated value • at ballast (1 pole per 1 phase) rated value • at ballast (2 poles per 1 phase) rated value • at ballast (3 poles per 3 phases) rated value • at resistive load (1 pole per 1 phase) rated value • at resistive load (2 poles per 1 phase) rated value • at resistive load (1 pole per 1 phase) rated value • at resistive load (2 poles per 3 phases) rated value • at resistive load (1 pole per 1 phase) rated value • at resistive load (2 poles per 3 phases) rated value • at resistive load (3 poles per 3 phases) rated value • at resistive load (6 poles pr 1 phase) rated value • at resistive load (7 pole per 1 phase) rated value • at resistive load (7 pole per 1 phase) rated value • at resistive load (7 pole per 1 phase) rated value • at resistive load (7 pole per 1 phase) rated value • at resistive load (8 poles per 3 phases) rated value  number of NC contacts for auxiliary contacts  o load of the contacts of lighting contacts  olace at language a	Height x Width x Depth [in]	7.39 × 4.18 × 3.86 in
ambient temperature ["F]  • during storage • during operation  ambient temperature  • during operation  ambient temperature  • during storage • during operation  during operation  25 +40 °C  country of origin  USA  Contactor  size of contactor  size of contacts for main contacts  number of NC contacts for main contacts  1 number of NC contacts for main contacts  1 number of NC contacts for main contacts  2 operating voltage for main current circuit at AC at 60 Hz  maximum  Type of main contacts  silver alloy, double break  mechanical service life (operating cycles) of the main contacts  typical  contact rating of the main contacts of lighting contactor  • with electronic ballast [LED driver] (1 pole per 1 phase) rated value  • at tungsten (2 poles per 1 phase) rated value  • at tungsten (3 poles per 3 phases) rated value  • at tungsten (3 poles per 3 phases) rated value  • at ballast (1 pole per 1 phase) rated value  • at ballast (2 poles per 1 phase) rated value  • at ballast (3 poles per 3 phases) rated value  • at ballast (3 poles per 3 phases) rated value  • at ballast (2 poles per 1 phase) rated value  • at resistive load (1 pole per 1 phase) rated value  • at resistive load (2 poles per 1 phase) rated value  • at resistive load (2 poles per 1 phase) rated value  • at resistive load (3 poles per 3 phases) rated value  • at resistive load (3 poles per 3 phases) rated value  • at resistive load (3 poles per 3 phases) rated value  • at resistive load (3 poles per 3 phases) rated value  • at resistive load (3 poles per 3 phases) rated value  • at resistive load (3 poles per 3 phases) rated value  • at resistive load (3 poles per 3 phases) rated value  • at resistive load (3 poles per 3 phases) rated value  • at resistive load (5 poles per 1 phase) rated value  • at resistive load (7 pole per 1 phase) rated value  • at resistive load (8 poles per 1 phase) rated value  • at resistive load (9 poles per 1 phase) rated value  • at resistive load (9 poles per 1 phase) rated value  • at resistive load (9 poles pe	touch protection against electrical shock	Main circuit (finger-safe); Control circuit (finger-safe)
during operation during operation during storage during storage during storage during storage during operation  during storage during operation  during ope	installation altitude [ft] at height above sea level maximum	6560 ft
during operation     ambient temperature     during storage     during operation     25 +40 °C     country of origin     USA  Contactor  size of contactor  number of NC contacts for main contacts     number of NC contacts for main current circuit at AC at 60 Hz maximum  Type of main contacts  mechanical service life (operating cycles) of the main contacts typical  contact rating of the main contacts of lighting contactor  • with electronic ballast [LED driver] (1 pole per 1 phase) rated value  • at tungsten (2 poles per 1 phase) rated value  • at tungsten (3 poles per 3 phases) rated value  • at ballast (2 poles per 1 phase) rated value  • at ballast (3 poles per 3 phases) rated value  • at ballast (3 poles per 3 phases) rated value  • at tensistive load (1 pole per 1 phase) rated value  • at resistive load (1 pole per 1 phase) rated value  • at resistive load (2 poles per 1 phase) rated value  • at resistive load (2 poles per 3 phases) rated value  • at resistive load (3 poles per 3 phases) rated value  • at resistive load (3 poles per 3 phases) rated value  • at resistive load (3 poles per 3 phases) rated value  • at resistive load (3 poles per 3 phases) rated value  • at resistive load (3 poles per 3 phases) rated value  • at resistive load (3 poles per 3 phases) rated value  • at resistive load (3 poles per 3 phases) rated value  • at resistive load (3 poles per 3 phases) rated value  • at resistive load (3 poles per 3 phases) rated value  • at resistive load (3 poles per 3 phases) rated value  • at resistive load (3 poles per 3 phases) rated value  • at resistive load (3 poles per 3 phases) rated value  • at resistive load (3 poles per 3 phases) rated value  • at resistive load (5 poles per 1 phase) rated value  • at resistive load (5 poles per 1 phase) rated value  • at resistive load (5 poles per 1 phase) rated value  • at resistive load (5 poles per 1 phase) rated value  • at resistive load (5 poles per 3 phases) rated value  • at resistive load (5 poles per 3 phases) rated value  • at resistiv	ambient temperature [°F]	
ambient temperature  • during storage • during operation  -25 +40 °C  country of origin  USA  Contactor  size of contactor  number of NO contacts for main contacts  1 number of NC contacts for main current circuit at AC at 60 Hz maximum  Type of main current circuit at AC at 60 Hz mechanical service life (operating cycles) of the main contacts  tungsten (2 poles per 1 phase) rated value  • at tungsten (2 poles per 1 phase) rated value  • at tungsten (2 poles per 1 phase) rated value  • at ballast (2 poles per 1 phase) rated value  • at ballast (2 poles per 1 phase) rated value  • at ballast (2 poles per 1 phase) rated value  • at ballast (2 poles per 1 phase) rated value  • at ballast (2 poles per 1 phase) rated value  • at ballast (2 poles per 1 phase) rated value  • at ballast (2 poles per 1 phase) rated value  • at ballast (2 poles per 1 phase) rated value  • at ballast (2 poles per 1 phase) rated value  • at ballast (2 poles per 1 phase) rated value  • at ballast (2 poles per 1 phase) rated value  • at ballast (2 poles per 1 phase) rated value  • at tesistive load (1 pole per 1 phase) rated value  • at resistive load (2 poles per 1 phase) rated value  • at resistive load (2 poles per 1 phase) rated value  • at resistive load (3 poles per 3 phases) rated value  • at resistive load (3 poles per 3 phases) rated value  • at resistive load (3 poles per 3 phases) rated value  • at resistive load (3 poles per 3 phases) rated value  • at resistive load (3 poles per 3 phases) rated value  • at resistive load (3 poles per 3 phases) rated value  • at resistive load (5 poles per 1 phase) rated value  • at resistive load (6 poles per 1 phase) rated value  • at resistive load (7 poles per 1 phase) rated value  • at resistive load (8 poles per 1 phase) rated value  • at resistive load (9 poles per 1 phase) rated value  • at resistive load (9 poles per 1 phase) rated value  • at resistive load (9 poles per 1 phase) rated value  • at resistive load (9 poles per 1 phase) rated value	during storage	-22 +149 °F
<ul> <li>during storage</li> <li>during operation</li> <li>25 +40 °C</li> <li>country of origin</li> <li>USA</li> </ul> Contactor <ul> <li>size of contactor</li> <li>number of NO contacts for main contacts</li> <li>number of NC contacts for main contacts</li> <li>1</li> <li>number of NC contacts for main contacts</li> <li>2</li> <li>operating voltage for main current circuit at AC at 60 Hz maximum</li> <li>Type of main contacts</li> <li>silver alloy, double break</li> </ul> mechanical service life (operating cycles) of the main contacts typical <ul> <li>contact rating of the main contacts of lighting contactor</li> <li>with electronic ballast [LED driver] (1 pole per 1 phase) rated value</li> <li>at tungsten (1 pole per 1 phase) rated value</li> <li>at tungsten (2 poles per 1 phase) rated value</li> <li>at tungsten (2 poles per 3 phases) rated value</li> <li>at ballast (1 pole per 1 phase) rated value</li> <li>at ballast (2 poles per 1 phase) rated value</li> <li>at ballast (2 poles per 1 phase) rated value</li> <li>at ballast (3 poles per 3 phases) rated value</li> <li>at resistive load (1 pole per 1 phase) rated value</li> <li>at resistive load (2 poles per 1 phase) rated value</li> <li>at resistive load (2 poles per 1 phase) rated value</li> <li>at resistive load (3 poles per 3 phases) rated value</li> <li>at resistive load (3 poles per 3 phases) rated value</li> <li>at resistive load (3 poles per 3 phases) rated value</li> <li>and @600V 2p 1ph</li> <li>at resistive load (3 poles per 3 phases) rated value</li> <li>and @600V 2p 1ph</li> <li>at resistive load (3 poles per 3 phases) rated value</li> <li>and @600V 2p 1ph</li> <li>at resistive load (3 poles per 3 phases) rated value</li> <li>and @600V 2p 1ph</li> <li>at resistive load (3 poles per 3 phases) rated value</li> <li>and @600V 2p 1ph</li> <li>at resistive load (3 poles per 3 phases) rated value</li> <li>and @600V 3p 3ph</li> </ul> Auxiliary contact <ul> <li>number of NC contacts for auxiliary contacts</li> <li>0</li> </ul>	during operation	-13 +104 °F
<ul> <li>during operation</li> <li>-25 +40 °C</li> <li>country of origin</li> <li>USA</li> <li>Contactor</li> <li>size of contactor</li> <li>number of NO contacts for main contacts</li> <li>number of NC contacts for main contacts</li> <li>2</li> <li>operating voltage for main current circuit at AC at 60 Hz maximum</li> <li>Type of main contacts</li> <li>mechanical service life (operating cycles) of the main contacts</li> <li>mechanical service life (operating cycles) of the main contacts</li> <li>methanical service life (operating cycles) of the main contacts</li> <li>with electronic ballast [LED driver] (1 pole per 1 phase) rated value</li> <li>at tungsten (1 pole per 1 phase) rated value</li> <li>at tungsten (2 poles per 1 phase) rated value</li> <li>at tungsten (3 poles per 3 phases) rated value</li> <li>at ballast (1 pole per 1 phase) rated value</li> <li>at ballast (2 poles per 1 phase) rated value</li> <li>at ballast (2 poles per 1 phase) rated value</li> <li>at ballast (3 poles per 3 phases) rated value</li> <li>at resistive load (1 pole per 1 phase) rated value</li> <li>at resistive load (2 poles per 1 phase) rated value</li> <li>at resistive load (3 poles per 3 phases) rated value</li> <li>at resistive load (3 poles per 3 phases) rated value</li> <li>at resistive load (3 poles per 3 phases) rated value</li> <li>at resistive load (3 poles per 3 phases) rated value</li> <li>at resistive load (3 poles per 3 phases) rated value</li> <li>and @600V 2p 1ph</li> <li>at resistive load (3 poles per 3 phases) rated value</li> <li>and @600V 2p 1ph</li> <li>at resistive load (3 poles per 3 phases) rated value</li> <li>and @600V 2p 1ph</li> <li>at resistive load (3 poles per 3 phases) rated value</li> <li>and @600V 2p 1ph</li> <li>at resistive load (5 poles per 3 phases) rated value</li> <li>and @600V 2p 1ph</li> <li>at resistive load (5 poles per 3 phases) rated value</li> <li>and @600V 3p 3ph</li> </ul> Auxiliary contact number of NC contacts for auxiliary contacts <ul> <li>0</li> <li>0</li> <td>ambient temperature</td><td></td></ul>	ambient temperature	
country of origin  Contactor  size of contacts for main contacts  1  number of NC contacts for main contacts  2  operating voltage for main current circuit at AC at 60 Hz maximum  Type of main contacts  silver alloy, double break  100000  silver alloy silver alloy silver alloy  silver alloy silver alloy  silv	during storage	-30 +65 °C
size of contactor size of contacts for main contacts number of NC contacts for main contacts 1 number of NC contacts for main contacts 2 operating voltage for main current circuit at AC at 60 Hz maximum  Type of main contacts  mechanical service life (operating cycles) of the main contacts typical contact rating of the main contacts of lighting contactor  • with electronic ballast [LED driver] (1 pole per 1 phase) rated value  • at tungsten (1 pole per 1 phase) rated value • at tungsten (2 poles per 1 phase) rated value • at tungsten (3 poles per 3 phases) rated value • at ballast (1 pole per 1 phase) rated value • at ballast (2 poles per 1 phase) rated value • at ballast (2 poles per 3 phases) rated value • at tresistive load (1 pole per 1 phase) rated value • at resistive load (1 pole per 1 phase) rated value • at resistive load (2 poles per 3 phases) rated value • at resistive load (3 poles per 3 phases) rated value • at resistive load (3 poles per 3 phases) rated value • at resistive load (3 poles per 3 phases) rated value • at resistive load (3 poles per 3 phases) rated value • at resistive load (3 poles per 3 phases) rated value • at resistive load (3 poles per 3 phases) rated value • at resistive load (3 poles per 3 phases) rated value • at resistive load (3 poles per 3 phases) rated value • at resistive load (5 poles per 3 phases) rated value • at resistive load (6 poles per 3 phases) rated value • at resistive load (7 pole per 1 phase) rated value • at resistive load (8 poles per 3 phases) rated value • at resistive load (9 poles per 3 phases) rated value  number of NC contacts for auxiliary contacts  0  number of NC contacts for auxiliary contacts  0  10000	during operation	-25 +40 °C
size of contactor  number of NO contacts for main contacts  number of NC contacts for main current circuit at AC at 60 Hz maximum  Type of main contacts  mechanical service life (operating cycles) of the main contacts typical  contact rating of the main contacts of lighting contactor  • with electronic ballast [LED driver] (1 pole per 1 phase) rated value  • at tungsten (1 pole per 1 phase) rated value  • at tungsten (2 poles per 1 phase) rated value  • at tungsten (3 poles per 3 phases) rated value  • at ballast (1 pole per 1 phase) rated value  • at ballast (2 poles per 1 phase) rated value  • at tesistive load (1 pole per 1 phase) rated value  • at resistive load (2 poles per 1 phase) rated value  • at resistive load (3 poles per 3 phases) rated value  • at resistive load (3 poles per 3 phases) rated value  • at resistive load (5 poles per 3 phases) rated value  • at resistive load (6 poles per 3 phases) rated value  • at resistive load (7 poles per 3 phases) rated value  • at resistive load (8 poles per 3 phases) rated value  • at resistive load (9 poles per 3 phases) rated value  • at resistive load (7 poles per 3 phases) rated value  • at resistive load (8 poles per 3 phases) rated value  • at resistive load (9 poles per 3 phases) rated value  • at resistive load (7 poles per 3 phases) rated value  • at resistive load (8 poles per 3 phases) rated value  • at resistive load (8 poles per 3 phases) rated value  • at resistive load (8 poles per 3 phases) rated value  • at resistive load (8 poles per 3 phases) rated value  • at resistive load (8 poles per 3 phases) rated value  • at resistive load (8 poles per 3 phases) rated value  • at resistive load (8 poles per 3 phases) rated value  • at resistive load (8 poles per 3 phases) rated value  • at resistive load (9 poles per 3 phases) rated value  • at resistive load (8 poles per 3 phases) rated value  • at resistive load (8 poles per 3 phases) rated value  • at resistive load (9 poles per 3 phases) rated value  • at resistive load (9 poles per 3 phases) rated	country of origin	USA
number of NO contacts for main contacts  number of NC contacts for main contacts  operating voltage for main current circuit at AC at 60 Hz maximum  Type of main contacts  mechanical service life (operating cycles) of the main contacts typical  contact rating of the main contacts of lighting contactor  • with electronic ballast [LED driver] (1 pole per 1 phase) rated value  • at tungsten (1 pole per 1 phase) rated value  • at tungsten (2 poles per 1 phase) rated value  • at tungsten (3 poles per 3 phases) rated value  • at ballast (1 pole per 1 phase) rated value  • at ballast (2 poles per 1 phase) rated value  • at ballast (3 poles per 3 phases) rated value  • at ballast (3 poles per 3 phases) rated value  • at resistive load (1 pole per 1 phase) rated value  • at resistive load (2 poles per 1 phase) rated value  • at resistive load (3 poles per 3 phases) rated value  • at resistive load (3 poles per 3 phases) rated value  • at resistive load (3 poles per 3 phases) rated value  • at resistive load (5 poles per 3 phases) rated value  • at resistive load (6 poles per 1 phase) rated value  • at resistive load (7 poles per 1 phase) rated value  • at resistive load (8 poles per 3 phases) rated value  • at resistive load (8 poles per 3 phases) rated value  • at resistive load (8 poles per 3 phases) rated value  • at resistive load (8 poles per 3 phases) rated value  • at resistive load (8 poles per 3 phases) rated value  • at resistive load (7 poles per 1 phase) rated value  • at resistive load (8 poles per 3 phases) rated value  • at resistive load (7 poles per 1 phase) rated value  • at resistive load (8 poles per 3 phases) rated value  • at resistive load (8 poles per 3 phases) rated value  • at resistive load (8 poles per 3 phases) rated value  • at resistive load (8 poles per 3 phases) rated value  • at resistive load (8 poles per 3 phases) rated value  • at resistive load (8 poles per 3 phases) rated value  • at resistive load (8 poles per 3 phases) rated value  • at resistive load (8 poles per 3 phases) rated	Contactor	
number of NC contacts for main contacts  operating voltage for main current circuit at AC at 60 Hz maximum  Type of main contacts  mechanical service life (operating cycles) of the main contacts typical  contact rating of the main contacts of lighting contactor  • with electronic ballast [LED driver] (1 pole per 1 phase) rated value  • at tungsten (1 pole per 1 phase) rated value  • at tungsten (2 poles per 1 phase) rated value  • at tungsten (3 poles per 3 phases) rated value  • at ballast (1 pole per 1 phase) rated value  • at ballast (2 poles per 1 phase) rated value  • at ballast (2 poles per 1 phase) rated value  • at ballast (3 poles per 3 phases) rated value  • at ballast (3 poles per 1 phase) rated value  • at ballast (3 poles per 3 phases) rated value  • at resistive load (1 pole per 1 phase) rated value  • at resistive load (2 poles per 1 phase) rated value  • at resistive load (3 poles per 3 phases) rated value  • at resistive load (3 poles per 3 phases) rated value  • at resistive load (3 poles per 3 phases) rated value  • at resistive load (3 poles per 3 phases) rated value  • at resistive load (5 poles per 3 phases) rated value  • at resistive load (6 poles per 3 phases) rated value  • at resistive load (7 poles per 3 phases) rated value  • at resistive load (8 poles per 3 phases) rated value  • at resistive load (9 poles per 3 phases) rated value  • at resistive load (7 poles per 3 phases) rated value  • at resistive load (8 poles per 3 phases) rated value  • at resistive load (9 poles per 3 phases) rated value  • at resistive load (1 poles per 3 phases) rated value  • at resistive load (1 poles per 3 phases) rated value  • at resistive load (1 poles per 3 phases) rated value  • at resistive load (1 poles per 3 phases) rated value  • at resistive load (1 poles per 3 phases) rated value  • at resistive load (1 poles per 3 phases) rated value  • at resistive load (1 poles per 3 phases) rated value  • at resistive load (1 poles per 3 phases) rated value  • at resistive load (1 poles per 3 phases) ra	size of contactor	30 Amp
operating voltage for main current circuit at AC at 60 Hz maximum  Type of main contacts  mechanical service life (operating cycles) of the main contacts typical  contact rating of the main contacts of lighting contactor  • with electronic ballast [LED driver] (1 pole per 1 phase) rated value  • at tungsten (1 pole per 1 phase) rated value  • at tungsten (2 poles per 1 phase) rated value  • at tungsten (3 poles per 3 phases) rated value  • at ballast (1 pole per 1 phase) rated value  • at ballast (1 pole per 1 phase) rated value  • at ballast (2 poles per 1 phase) rated value  • at ballast (2 poles per 1 phase) rated value  • at ballast (2 poles per 1 phase) rated value  • at ballast (2 poles per 1 phase) rated value  • at collapse (2 poles per 1 phase) rated value  • at resistive load (1 pole per 1 phase) rated value  • at resistive load (2 poles per 1 phase) rated value  • at resistive load (2 poles per 1 phase) rated value  • at resistive load (3 poles per 3 phases) rated value  • at resistive load (3 poles per 3 phases) rated value  • at resistive load (3 poles per 3 phases) rated value  • at resistive load (3 poles per 3 phases) rated value  • at resistive load (3 poles per 3 phases) rated value  • at resistive load (3 poles per 3 phases) rated value  • at resistive load (3 poles per 3 phases) rated value  • at resistive load (3 poles per 3 phases) rated value  • at resistive load (3 poles per 3 phases) rated value  • at resistive load (6 poles per 1 phase) rated value  • at resistive load (7 poles per 1 phase) rated value  • at resistive load (8 poles per 1 phase) rated value  • at resistive load (9 poles per 1 phase) rated value  • at resistive load (9 poles per 1 phase) rated value  • at resistive load (9 poles per 1 phase) rated value  • at resistive load (9 poles per 1 phase) rated value  • at resistive load (9 poles per 1 phase) rated value  • at resistive load (9 poles per 1 phase) rated value  • at resistive load (9 poles per 1 phase) rated value  • at resistive load (9 poles per 1 phase) rated val	number of NO contacts for main contacts	1
Type of main contacts  mechanical service life (operating cycles) of the main contacts typical  contact rating of the main contacts of lighting contactor  • with electronic ballast [LED driver] (1 pole per 1 phase) rated value  • at tungsten (1 pole per 1 phase) rated value  • at tungsten (2 poles per 1 phase) rated value  • at tungsten (3 poles per 3 phases) rated value  • at ballast (1 pole per 1 phase) rated value  • at ballast (1 pole per 1 phase) rated value  • at ballast (2 poles per 1 phase) rated value  • at ballast (2 poles per 1 phase) rated value  • at ballast (2 poles per 1 phase) rated value  • at ballast (3 poles per 3 phases) rated value  • at contact (2 poles per 1 phase) rated value  • at resistive load (1 pole per 1 phase) rated value  • at resistive load (2 poles per 1 phase) rated value  • at resistive load (3 poles per 3 phases) rated value  • at resistive load (3 poles per 3 phases) rated value  • at resistive load (3 poles per 3 phases) rated value  • at resistive load (3 poles per 3 phases) rated value  • at resistive load (3 poles per 3 phases) rated value  • at resistive load (3 poles per 3 phases) rated value  • at resistive load (3 poles per 3 phases) rated value  • at resistive load (3 poles per 3 phases) rated value  • at resistive load (3 poles per 3 phases) rated value  • at resistive load (3 poles per 3 phases) rated value  • at resistive load (6 poles per 1 phase) rated value  • at resistive load (7 poles per 1 phase) rated value  • at resistive load (8 poles per 1 phase) rated value  • at resistive load (9 poles per 1 phase) rated value  • at resistive load (1 poles per 1 phase) rated value  • at resistive load (1 poles per 1 phase) rated value  • at resistive load (1 poles per 1 phase) rated value  • at resistive load (1 poles per 1 phase) rated value  • at resistive load (1 poles per 1 phase) rated value  • at resistive load (1 poles per 1 phase) rated value  • at resistive load (1 poles per 1 phase) rated value  • at resistive load (1 poles per 1 phase) rated value  • at re	number of NC contacts for main contacts	2
mechanical service life (operating cycles) of the main contacts typical  contact rating of the main contacts of lighting contactor  • with electronic ballast [LED driver] (1 pole per 1 phase) rated value  • at tungsten (1 pole per 1 phase) rated value  • at tungsten (2 poles per 1 phase) rated value  • at tungsten (3 poles per 3 phases) rated value  • at ballast (1 pole per 1 phase) rated value  • at ballast (1 pole per 1 phase) rated value  • at ballast (2 poles per 1 phase) rated value  • at ballast (2 poles per 1 phase) rated value  • at ballast (2 poles per 1 phase) rated value  • at ballast (3 poles per 3 phases) rated value  • at resistive load (1 pole per 1 phase) rated value  • at resistive load (2 poles per 1 phase) rated value  • at resistive load (2 poles per 1 phase) rated value  • at resistive load (3 poles per 3 phases) rated value  • at resistive load (3 poles per 3 phases) rated value  • at resistive load (3 poles per 3 phases) rated value  • at resistive load (5 poles per 3 phases) rated value  • at resistive load (6 poles per 3 phases) rated value  • at resistive load (7 poles per 3 phases) rated value  • at resistive load (8 poles per 3 phases) rated value  • at resistive load (9 poles per 3 phases) rated value  • at resistive load (1 pole per 1 phase) rated value  • at resistive load (1 pole per 1 phase) rated value  • at resistive load (1 pole per 1 phase) rated value  • at resistive load (1 pole per 1 phase) rated value  • at resistive load (1 pole per 1 phase) rated value  • at resistive load (2 poles per 3 phases) rated value  • at resistive load (2 poles per 3 phases) rated value  • at resistive load (2 poles per 3 phases) rated value  • at resistive load (2 poles per 3 phases) rated value  • at resistive load (2 poles per 3 phases) rated value  • at resistive load (2 poles per 3 phases) rated value		600 V
contact rating of the main contacts of lighting contactor  • with electronic ballast [LED driver] (1 pole per 1 phase) rated value  • at tungsten (1 pole per 1 phase) rated value  • at tungsten (2 poles per 1 phase) rated value  • at tungsten (3 poles per 3 phases) rated value  • at tungsten (3 poles per 3 phases) rated value  • at ballast (1 pole per 1 phase) rated value  • at ballast (2 poles per 1 phase) rated value  • at ballast (2 poles per 1 phase) rated value  • at ballast (3 poles per 3 phases) rated value  • at resistive load (1 pole per 1 phase) rated value  • at resistive load (2 poles per 1 phase) rated value  • at resistive load (2 poles per 1 phase) rated value  • at resistive load (3 poles per 3 phases) rated value  • at resistive load (3 poles per 3 phases) rated value  • at resistive load (5 poles per 1 phase) rated value  • at resistive load (6 poles per 3 phases) rated value  • at resistive load (7 poles per 3 phases) rated value  • at resistive load (8 poles per 3 phases) rated value  • at resistive load (8 poles per 3 phases) rated value  • at resistive load (8 poles per 3 phases) rated value  • at resistive load (8 poles per 3 phases) rated value  • at resistive load (8 poles per 3 phases) rated value  • at resistive load (8 poles per 3 phases) rated value  • at resistive load (8 poles per 3 phases) rated value  • at resistive load (8 poles per 3 phases) rated value  • at resistive load (8 poles per 3 phases) rated value  • at resistive load (8 poles per 3 phases) rated value  • at resistive load (9 poles per 3 phases) rated value  • at resistive load (9 poles per 1 phase) rated value  • at resistive load (9 poles per 1 phase) rated value  • at resistive load (9 poles per 1 phase) rated value  • at resistive load (1 pole per 1 phase) rated value  • at resistive load (1 pole per 1 phase) rated value  • at resistive load (1 pole per 1 phase) rated value  • at language rate value  • at language rate value  • at ballast (1 pole per 1 phase) rated value  • at ballast (1 pole per 1 phase) rated	Type of main contacts	Silver alloy, double break
<ul> <li>with electronic ballast [LED driver] (1 pole per 1 phase) rated value</li> <li>at tungsten (1 pole per 1 phase) rated value</li> <li>at tungsten (2 poles per 1 phase) rated value</li> <li>at tungsten (3 poles per 3 phases) rated value</li> <li>at ballast (1 pole per 1 phase) rated value</li> <li>at ballast (2 poles per 1 phase) rated value</li> <li>at ballast (2 poles per 1 phase) rated value</li> <li>at ballast (3 poles per 3 phases) rated value</li> <li>at ballast (3 poles per 3 phases) rated value</li> <li>at resistive load (1 pole per 1 phase) rated value</li> <li>at resistive load (2 poles per 1 phase) rated value</li> <li>at resistive load (3 poles per 3 phases) rated value</li> <li>at resistive load (3 poles per 3 phases) rated value</li> <li>at resistive load (3 poles per 3 phases) rated value</li> <li>at resistive load (5 poles per 3 phases) rated value</li> <li>at resistive load (6 poles per 3 phases) rated value</li> <li>at resistive load (7 poles per 3 phases) rated value</li> <li>at resistive load (8 poles per 3 phases) rated value</li> <li>at resistive load (8 poles per 3 phases) rated value</li> <li>at resistive load (8 poles per 3 phases) rated value</li> <li>at resistive load (8 poles per 3 phases) rated value</li> <li>at resistive load (8 poles per 3 phases) rated value</li> <li>at resistive load (8 poles per 3 phases) rated value</li> <li>at resistive load (8 poles per 3 phases) rated value</li> <li>at resistive load (8 poles per 3 phases) rated value</li> <li>at resistive load (8 poles per 3 phases) rated value</li> <li>at resistive load (8 poles per 3 phases) rated value</li> <li>at resistive load (8 poles per 3 phases) rated value</li> <li>at resistive load (8 poles per 3 phases) rated value</li> <li>at resistive load (8 poles per 3 phases) rated value</li> <li>at resistive load (8 poles per 3 phases) rated value</li> <li>at resistive load (8 poles per 3 phases) rated value</li> <li>at resistive load (8 poles per 3 phases) rated value</li> <li>at resistive load (8 poles per 3 phas</li></ul>	· · · · · · · · · · · · · · · · · · ·	100000
rated value  • at tungsten (1 pole per 1 phase) rated value  • at tungsten (2 poles per 1 phase) rated value  • at tungsten (3 poles per 3 phases) rated value  • at tungsten (3 poles per 3 phases) rated value  • at ballast (1 pole per 1 phase) rated value  • at ballast (2 poles per 1 phase) rated value  • at ballast (2 poles per 1 phase) rated value  • at ballast (3 poles per 3 phases) rated value  • at resistive load (1 pole per 1 phase) rated value  • at resistive load (2 poles per 1 phase) rated value  • at resistive load (3 poles per 3 phases) rated value  • at resistive load (3 poles per 3 phases) rated value  • at resistive load (5 poles per 3 phases) rated value  • at resistive load (6 poles per 3 phases) rated value  • at resistive load (7 poles per 3 phases) rated value  • at resistive load (8 poles per 3 phases) rated value  • at resistive load (7 poles per 3 phases) rated value  • at resistive load (8 poles per 3 phases) rated value  • at resistive load (7 poles per 3 phases) rated value  • at resistive load (8 poles per 3 phases) rated value  • at resistive load (7 poles per 3 phases) rated value  • at resistive load (8 poles per 3 phases) rated value  • at resistive load (9 poles per 3 phases) rated value  • at resistive load (10 poles per 3 phases) rated value  • at resistive load (10 poles per 3 phases) rated value  • at resistive load (10 poles per 3 phases) rated value  • at resistive load (10 poles per 3 phases) rated value  • at resistive load (10 poles per 3 phases) rated value  • at resistive load (10 poles per 3 phases) rated value  • at resistive load (10 poles per 3 phases) rated value  • at resistive load (10 poles per 3 phases) rated value  • at resistive load (10 poles per 3 phases) rated value  • at resistive load (10 poles per 3 phases) rated value  • at resistive load (10 poles per 3 phases) rated value  • at resistive load (10 poles per 3 phases) rated value  • at resistive load (10 poles per 3 phases) rated value  • at resistive load (10 poles per 3 phases) rated value  • at resi	contact rating of the main contacts of lighting contactor	
<ul> <li>at tungsten (2 poles per 1 phase) rated value</li> <li>at tungsten (3 poles per 3 phases) rated value</li> <li>at ballast (1 pole per 1 phase) rated value</li> <li>at ballast (2 poles per 1 phase) rated value</li> <li>at ballast (2 poles per 1 phase) rated value</li> <li>at ballast (3 poles per 3 phases) rated value</li> <li>at resistive load (1 pole per 1 phase) rated value</li> <li>at resistive load (2 poles per 1 phase) rated value</li> <li>at resistive load (2 poles per 1 phase) rated value</li> <li>at resistive load (3 poles per 3 phases) rated value</li> <li>at resistive load (3 poles per 3 phases) rated value</li> <li>at resistive load (5 poles per 3 phases) rated value</li> <li>at resistive load (6 poles per 3 phases) rated value</li> <li>at resistive load (7 poles per 3 phases) rated value</li> <li>at resistive load (8 poles per 3 phases) rated value</li> <li>at resistive load (8 poles per 3 phases) rated value</li> <li>at resistive load (8 poles per 3 phases) rated value</li> <li>at resistive load (8 poles per 3 phases) rated value</li> <li>at resistive load (8 poles per 3 phases) rated value</li> <li>at resistive load (8 poles per 3 phases) rated value</li> <li>at resistive load (8 poles per 3 phases) rated value</li> <li>at resistive load (8 poles per 3 phases) rated value</li> <li>at resistive load (8 poles per 3 phases) rated value</li> <li>at resistive load (8 poles per 3 phases) rated value</li> <li>at resistive load (8 poles per 3 phases) rated value</li> <li>at resistive load (8 poles per 3 phases) rated value</li> <li>at resistive load (8 poles per 3 phases) rated value</li> <li>at resistive load (8 poles per 3 phases) rated value</li> <li>at resistive load (8 poles per 3 phases) rated value</li> <li>at resistive load (8 poles per 3 phases) rated value</li> <li>at resistive load (8 poles per 3 phases) rated value</li> <li>at resistive load (8 poles per 3 phases) rated value</li> <li>at resistive load (8 poles per 3 phases) rated value</li> <li>at resistive load (8 poles per 3 phases)</li></ul>		10A @120V / 3A @277V 1p 1ph
<ul> <li>at tungsten (3 poles per 3 phases) rated value</li> <li>at ballast (1 pole per 1 phase) rated value</li> <li>at ballast (2 poles per 1 phase) rated value</li> <li>at ballast (2 poles per 3 phases) rated value</li> <li>at ballast (3 poles per 3 phases) rated value</li> <li>at resistive load (1 pole per 1 phase) rated value</li> <li>at resistive load (2 poles per 1 phase) rated value</li> <li>at resistive load (3 poles per 3 phases) rated value</li> <li>at resistive load (3 poles per 3 phases) rated value</li> <li>at resistive load (5 poles per 3 phases) rated value</li> <li>at resistive load (6 poles per 3 phases) rated value</li> <li>at resistive load (7 poles per 3 phases) rated value</li> <li>at resistive load (8 poles per 3 phases) rated value</li> <li>at resistive load (8 poles per 3 phases) rated value</li> <li>at resistive load (8 poles per 3 phases) rated value</li> <li>at resistive load (8 poles per 3 phases) rated value</li> <li>at resistive load (8 poles per 3 phases) rated value</li> <li>at resistive load (9 poles per 3 phases) rated value</li> <li>at resistive load (9 poles per 3 phases) rated value</li> <li>at resistive load (1 pole per 1 phase) rated value</li> <li>at resistive load (1 pole per 1 phase) rated value</li> <li>at resistive load (1 pole per 1 phase) rated value</li> <li>at resistive load (1 pole per 1 phase) rated value</li> <li>at resistive load (1 pole per 1 phase) rated value</li> <li>at resistive load (1 pole per 1 phase) rated value</li> <li>at resistive load (1 pole per 1 phase) rated value</li> <li>at resistive load (1 pole per 1 phase) rated value</li> <li>at resistive load (1 pole per 1 phase) rated value</li> <li>at resistive load (1 pole per 1 phase) rated value</li> <li>at resistive load (2 pole per 1 phase) rated value</li> <li>at resistive load (2 pole per 1 phase) rated value</li> <li>at resistive load (2 pole per 1 phase) rated value</li> <li>at resistive load (2 pole per 1 phase) rated value</li> <li>at resistive load (2 pole per 1 phase) rated value</li> <li< td=""><td>• at tungsten (1 pole per 1 phase) rated value</td><td>20A @277V 1p 1ph</td></li<></ul>	• at tungsten (1 pole per 1 phase) rated value	20A @277V 1p 1ph
<ul> <li>at ballast (1 pole per 1 phase) rated value</li> <li>at ballast (2 poles per 1 phase) rated value</li> <li>at ballast (2 poles per 3 phases) rated value</li> <li>at ballast (3 poles per 3 phases) rated value</li> <li>at resistive load (1 pole per 1 phase) rated value</li> <li>at resistive load (2 poles per 1 phase) rated value</li> <li>at resistive load (3 poles per 3 phases) rated value</li> <li>at resistive load (3 poles per 3 phases) rated value</li> <li>at resistive load (5 poles per 3 phases) rated value</li> <li>at resistive load (6 poles per 3 phases) rated value</li> <li>at resistive load (7 poles per 3 phases) rated value</li> <li>at resistive load (8 poles per 3 phases) rated value</li> <li>at resistive load (8 poles per 3 phases) rated value</li> <li>at resistive load (8 poles per 3 phases) rated value</li> <li>at resistive load (8 poles per 3 phases) rated value</li> <li>at resistive load (8 poles per 3 phases) rated value</li> <li>at resistive load (8 poles per 3 phases) rated value</li> <li>at resistive load (9 poles per 3 phases) rated value</li> <li>at resistive load (9 poles per 3 phases) rated value</li> <li>at resistive load (9 poles per 3 phases) rated value</li> <li>at resistive load (9 poles per 3 phases) rated value</li> <li>at resistive load (9 poles per 3 phases) rated value</li> <li>at resistive load (9 poles per 3 phases) rated value</li> <li>at resistive load (9 poles per 3 phases) rated value</li> <li>at resistive load (9 poles per 3 phases) rated value</li> <li>at resistive load (9 poles per 3 phases) rated value</li> <li>at resistive load (9 poles per 3 phases) rated value</li> <li>at resistive load (9 poles per 3 phases) rated value</li> <li>at resistive load (9 poles per 1 phase) rated value</li> <li>at resistive load (9 poles per 1 phase) rated value</li> <li>at resistive load (9 poles per 1 phase) rated value</li> <li>at resistive load (9 poles per 1 phase) rated value</li> <li>at resistive load (9 poles per 1 phase) rated value</li> <li>at resistive load (9 poles per</li></ul>	• at tungsten (2 poles per 1 phase) rated value	20A @480V 2p 1ph
at ballast (2 poles per 1 phase) rated value at ballast (3 poles per 3 phases) rated value at resistive load (1 pole per 1 phase) rated value at resistive load (2 poles per 1 phase) rated value at resistive load (2 poles per 1 phase) rated value at resistive load (3 poles per 3 phases) rated value at resistive load (3 poles per 3 phases) rated value  Auxiliary contact  number of NC contacts for auxiliary contacts  0  number of NO contacts for auxiliary contacts  0	• at tungsten (3 poles per 3 phases) rated value	20A @480V 3p 3ph
at ballast (3 poles per 3 phases) rated value at resistive load (1 pole per 1 phase) rated value at resistive load (2 poles per 1 phase) rated value at resistive load (2 poles per 1 phase) rated value at resistive load (3 poles per 3 phases) rated value 30A @600V 2p 1ph at resistive load (3 poles per 3 phases) rated value 30A @600V 3p 3ph  Auxiliary contact  number of NC contacts for auxiliary contacts  0  number of NO contacts for auxiliary contacts 0	<ul> <li>at ballast (1 pole per 1 phase) rated value</li> </ul>	30A @347V 1p 1ph
at resistive load (1 pole per 1 phase) rated value at resistive load (2 poles per 1 phase) rated value at resistive load (2 poles per 1 phase) rated value at resistive load (3 poles per 3 phases) rated value  Auxiliary contact  number of NC contacts for auxiliary contacts  number of NO contacts for auxiliary contacts  0  0	<ul> <li>at ballast (2 poles per 1 phase) rated value</li> </ul>	30A @600V 2p 1ph
at resistive load (2 poles per 1 phase) rated value at resistive load (3 poles per 3 phases) rated value  30A @600V 2p 1ph 30A @600V 3p 3ph  Auxiliary contact  number of NC contacts for auxiliary contacts  number of NO contacts for auxiliary contacts  0  0	• at ballast (3 poles per 3 phases) rated value	30A @600V 3p 3ph
at resistive load (3 poles per 3 phases) rated value  30A @600V 3p 3ph  Auxiliary contact  number of NC contacts for auxiliary contacts  number of NO contacts for auxiliary contacts  0  number of NO contacts for auxiliary contacts  0	• at resistive load (1 pole per 1 phase) rated value	30A @600V 1p 1ph
Auxiliary contact  number of NC contacts for auxiliary contacts  number of NO contacts for auxiliary contacts  0  0	• at resistive load (2 poles per 1 phase) rated value	30A @600V 2p 1ph
number of NC contacts for auxiliary contacts  0  number of NO contacts for auxiliary contacts  0	• at resistive load (3 poles per 3 phases) rated value	30A @600V 3p 3ph
number of NO contacts for auxiliary contacts 0	Auxiliary contact	
	number of NC contacts for auxiliary contacts	0
	number of NO contacts for auxiliary contacts	0
number of total auxiliary contacts maximum 4	number of total auxiliary contacts maximum	4

contact rating of auxiliary contacts of contactor according to UL	NA
Coil	
type of voltage of the control supply voltage	AC
control supply voltage	7.0
at AC at 50 Hz rated value	110 V
at AC at 60 Hz rated value	115 120 V
apparent pick-up power of magnet coil at AC	248 VA
apparent holding power of magnet coil at AC	28 VA
operating range factor control supply voltage rated value of	0.85 1.1
magnet coil Enclosure	
degree of protection NEMA rating of the enclosure	Open device (no enclosure)
design of the housing	NA
Mounting/wiring	
mounting position	Vertical
fastening method	Surface mounting and installation
type of electrical connection for supply voltage line-side	Screw-type terminals
tightening torque [lbf·in] for supply	35 35 lbf-in
type of connectable conductor cross-sections at line-side for AWG cables single or multi-stranded	2x (14 8 AWG)
temperature of the conductor for supply maximum permissible	75 °C
material of the conductor for supply	CU
type of electrical connection for load-side outgoing feeder	Screw-type terminals
tightening torque [lbf·in] for load-side outgoing feeder	35 35 lbf-in
type of connectable conductor cross-sections for AWG cables for load-side outgoing feeder single or multi-stranded	2x (14 8 AWG)
temperature of the conductor for load-side outgoing feeder maximum permissible	75 °C
material of the conductor for load-side outgoing feeder	CU
type of electrical connection of magnet coil	Screw-type terminals
tightening torque [lbf·in] at magnet coil	15 15 lbf-in
type of connectable conductor cross-sections of magnet coil for AWG cables single or multi-stranded	2x (18 14 AWG)
temperature of the conductor at magnet coil maximum permissible	75 °C
material of the conductor at magnet coil	CU
Short-circuit current rating	
design of the fuse link for short-circuit protection of the main circuit required	100kA@600V (Class R or J 40A max)
design of the short-circuit trip	Thermal magnetic circuit breaker
maximum short-circuit current breaking capacity (Icu)	
• at 240 V	24 kA
• at 480 V	65 kA
• at 600 V	25 kA
certificate of suitability	NEMA ICS 2; UL 508
Further information	
Industrial Controls - Bradust Overview (Catalogo - Brashuras	

Industrial Controls - Product Overview (Catalogs, Brochures,...)

www.usa.siemens.com/iccatalog

Industry Mall (Online ordering system)

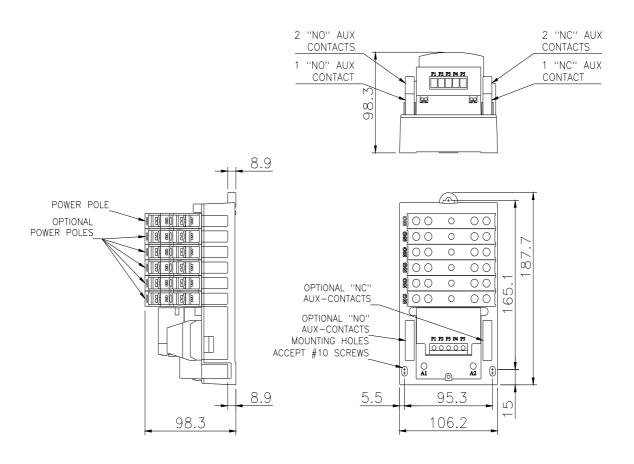
https://mall.industry.siemens.com/mall/en/us/Catalog/product?mlfb=US2:LCE00C201120A

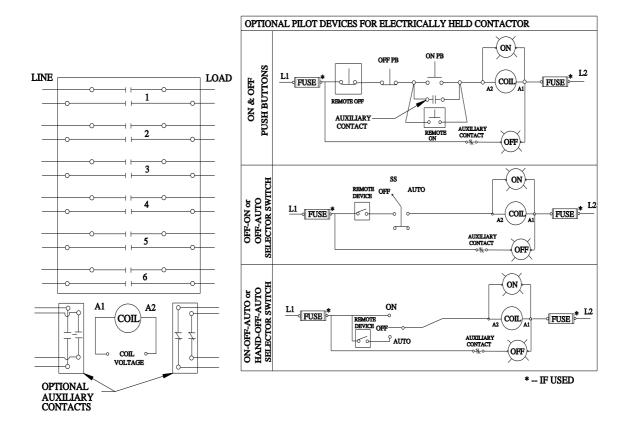
Service&Support (Manuals, Certificates, Characteristics, FAQs,...)
https://support.industry.siemens.com/cs/US/en/ps/US2:LCE00C201120A

Image database (product images, 2D dimension drawings, 3D models, device circuit diagrams, EPLAN macros, ...) <a href="http://www.automation.siemens.com/bilddb/cax\_de.aspx?mlfb=US2:LCE00C201120A&lang=en">http://www.automation.siemens.com/bilddb/cax\_de.aspx?mlfb=US2:LCE00C201120A&lang=en</a>

Certificates/approvals


https://support.industry.siemens.com/cs/US/en/ps/US2:LCE00C201120A/certificate





D38297001

last modified: 4/5/2023 🖸



## **Mouser Electronics**

**Authorized Distributor** 

Click to View Pricing, Inventory, Delivery & Lifecycle Information:

Siemens:

LCE00C201120A