SIEMENS

Data sheet US2:CLM1E02480



Mechanically held lighting contactor, Contactor amp rating 100A, 0 N.C. / 2 N.O. poles, 440VAC 50HZ/480VAC 60HZ coil, Non-combination type, Enclosure NEMA type 1, Indoor general purpose use

product brand name	Class CLM
design of the product	Magnetically latched lighting contactor
special product feature	Energy efficient; Quiet operation
General technical data	
weight [lb]	25 lb
Height x Width x Depth [in]	20 × 12 × 8 in
touch protection against electrical shock	NA for enclosed products
installation altitude [ft] at height above sea level maximum	6560 ft
country of origin	USA
Contactor	
size of contactor	100 Amp
number of NO contacts for main contacts	2
number of NC contacts for main contacts	0
operating voltage for main current circuit at AC at 60 Hz maximum	600 V
mechanical service life (operating cycles) of the main contacts typical	5000000
contact rating of the main contacts of lighting contactor	
 at tungsten (1 pole per 1 phase) rated value 	100A @277V 1p 1ph
 at tungsten (2 poles per 1 phase) rated value 	100A @480V 2p 1ph
 at tungsten (3 poles per 3 phases) rated value 	100A @480V 3p 3ph
 at ballast (1 pole per 1 phase) rated value 	100A @347V 1p 1ph
 at ballast (2 poles per 1 phase) rated value 	100A @600V 2p 1ph
 at ballast (3 poles per 3 phases) rated value 	100A @600V 3p 3ph
 at resistive load (1 pole per 1 phase) rated value 	100A @347V 1p 1ph
 at resistive load (2 poles per 1 phase) rated value 	100A @600V 2p 1ph
 at resistive load (3 poles per 3 phases) rated value 	100A @600V 3p 3ph
Auxiliary contact	
number of NC contacts for auxiliary contacts	0
number of NO contacts for auxiliary contacts	0
number of total auxiliary contacts maximum	4
contact rating of auxiliary contacts of contactor according to UL	NA
Coil	
type of voltage of the control supply voltage	AC
control supply voltage	
 at AC at 50 Hz rated value 	440 V
at AC at 60 Hz rated value	480 V
apparent pick-up power of magnet coil at AC	900 VA
apparent holding power of magnet coil at AC	200 VA
operating range factor control supply voltage rated value of magnet coil	0.85 1.1

Enclosure	
degree of protection NEMA rating of the enclosure	NEMA 1 enclosure
design of the housing	indoors, usable on a general basis
Mounting/wiring	
mounting position	Vertical
fastening method	Surface mounting and installation
type of electrical connection for supply voltage line-side	Box lug
tightening torque [lbf·in] for supply	90 100 lbf·in
type of connectable conductor cross-sections at line-side for AWG cables single or multi-stranded	1x (6 1/0 AWG)
temperature of the conductor for supply maximum permissible	75 °C
material of the conductor for supply	AL or CU
type of electrical connection for load-side outgoing feeder	Box lug
tightening torque [lbf·in] for load-side outgoing feeder	90 100 lbf·in
type of connectable conductor cross-sections for AWG cables for load-side outgoing feeder single or multi-stranded	1x (6 1/0 AWG)
temperature of the conductor for load-side outgoing feeder maximum permissible	75 °C
material of the conductor for load-side outgoing feeder	AL or CU
type of electrical connection of magnet coil	Screw-type terminals
tightening torque [lbf·in] at magnet coil	8 12 lbf·in
type of connectable conductor cross-sections of magnet coil for AWG cables single or multi-stranded	2x (16 12 AWG)
temperature of the conductor at magnet coil maximum permissible	75 °C
material of the conductor at magnet coil	CU
Short-circuit current rating	
design of the fuse link for short-circuit protection of the main circuit required	none
design of the short-circuit trip	Thermal magnetic circuit breaker
maximum short-circuit current breaking capacity (lcu)	
• at 240 V	5 kA
• at 480 V	5 kA
• at 600 V	5 kA
certificate of suitability	NEMA ICS 2; UL 508; CSA 22.2, No. 14
Further information	

Industrial Controls - Product Overview (Catalogs, Brochures,...)

www.usa.siemens.com/iccatalog

Industry Mall (Online ordering system)

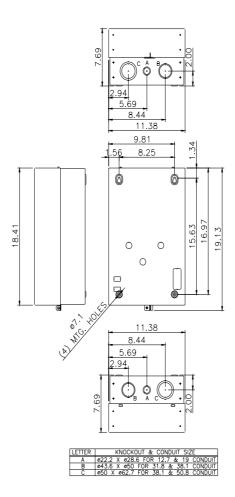
https://mall.industry.siemens.com/mall/en/us/Catalog/product?mlfb=US2:CLM1E02480

Service&Support (Manuals, Certificates, Characteristics, FAQs,...) https://support.industry.siemens.com/cs/US/en/ps/US2:CLM1E02480

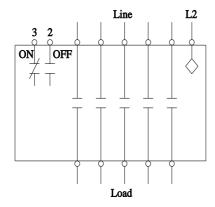
Image database (product images, 2D dimension drawings, 3D models, device circuit diagrams, EPLAN macros, ...) http://www.automation.siemens.com/bilddb/cax_de.aspx?mlfb=US2:CLM1E02480&lang=en

Certificates/approvals

https://support.industry.siemens.com/cs/US/en/ps/US2:CLM1E02480/certificate



Wiring Diagram Class CLM 30-200 Amp 2, 3, 4 and 5 Pole

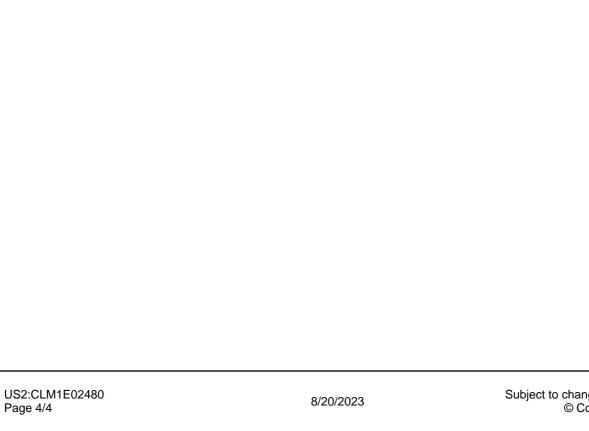


Notes:

- 1. Dotted lines represent additional poles. Contactor may have 2, 3, 4 or 5 poles.
- 2. Optional auxiliary contacts are not shown.

E87010-A0410-T009-A1-CLM-1

last modified: 1/25/2022 🖸



Mouser Electronics

Authorized Distributor

Click to View Pricing, Inventory, Delivery & Lifecycle Information:

Siemens:

CLM1E02480