SIEMENS

Data sheet

3VA5335-6GC41-2AA0



circuit breaker 3VA5 UL frame 400 breaking capacity class H 65kA @ 480 V 4-pole, line protection TM230, FTAM, In=350A without overload protection Ir=350A fixed short circuit protection Ii=5...10 x In neutral protection 1 w/o connection

Model	
product designation / according to UL file	HJAS
design of the load switch / according to UL 489 / Heating, Air Conditioning, and Refrigeration circuit breaker (HACR Type)	Yes
design of the load switch / according to UL 489 / High-Intensity- Discharge circuit breaker (HID Type)	No
design of the load switch / according to UL 489 / Switching Duty circuit breaker (SWD Type)	No
design of the overcurrent release	TM230
protection function of the overcurrent release	LI
number of poles	4
General technical data	
insulation voltage / rated value	800 V
operating voltage / at DC / rated value	600 V
operating voltage / at AC / rated value	690 V
power loss [W] / maximum	71 W
power loss [W] / for rated value of the current / at AC / in hot operating state / per pole	23.53 W
mechanical service life (operating cycles) / typical	20 000
electrical endurance (operating cycles) / at AC-1 / at 380/415 V	6 000
electrical endurance (operating cycles) / at AC-1 / at 690 V	3 000
electrical endurance (operating cycles) / at 480 V	6 000
electrical endurance (operating cycles) / at 600 V	3 000
product feature / for neutral conductors / upgradable/retrofittable / short-circuit and overload proof	No
product function	
 communication function 	No
 other measurement function 	No
Net Weight	6 820 g
Current	
marking / according to UL 489 / 100%-rated breaker	Yes
operational current	
• at 40 °C	350 A
● at 45 °C	342 A
● at 50 °C	334 A
● at 55 °C	327 A
● at 60 °C	319 A
● at 65 °C	311 A
• at 70 °C	303 A
Switching capacity according to IEC 60947	
switching capacity class of the circuit breaker	н
maximum short-circuit current breaking capacity (Icu)	

101011				
• at 240 V	100 kA			
• at 415 V	70 kA			
• at 690 V	10 kA			
operating short-circuit current breaking capacity (lcs)				
• at 240 V	100 kA			
• at 415 V	70 kA			
• at 690 V	6 kA			
short-circuit current making capacity (lcm)				
• at 240 V	220 kA			
• at 415 V	154 kA			
• at 690 V	17 kA			
design of short-circuit protection	For switching power values in DC networks, see the 3VA molded case circuit breaker device manual; link to be found under Service & Support in the last chapter			
Switching capacity according to UL 489				
current breaking capacity				
• at 240 V	100 kA			
• at 480 V	65 kA			
• at 600 V	25 kA			
Adjustable parameters				
adjustable response value setting current (Ir) / of the L-trip / with				
l2t characteristic				
• minimum	350 A			
• maximum	350 A			
adjustable response value delay time (tr) / for L-tripping / with I2t characteristic				
• minimum	1 s			
• maximum	1 s			
adjustable response value setting current (li) / for I-tripping				
• minimum	1 750 A			
• maximum	3 500 A			
adjustable setting current (InN) / for N-tripping				
• minimum	350 A			
• maximum	350 A			
design of the N-conductor protection	100%			
product function / grounding protection	No			
Mechanical Design				
product component				
undervoltage release	No			
	No			
 voltage trigger trip indicator 	No			
·	9.76 in			
height [in]	248 mm			
height	7.24 in			
width [in]				
width	184 mm			
depth [in]	4.33 in			
depth	110 mm			
Connections				
arrangement of electrical connectors / for main current circuit	Without connection			
type of electrical connection / for main current circuit	Without			
Auxiliary circuit				
number of CO contacts / for auxiliary contacts	0			
Accessories				
product extension / optional / motor drive	Yes			
manufacturer's article number				
 of the supplied basic switch 	<u>3VA53356GC412AA0</u>			
Environmental conditions				
protection class IP / on the front	IP40			
ambient temperature				
during operation / minimum	-25 °C			
during storage / minimum	-40 °C			
······································				

• during storage / r	maximum		80 °C	:		
Certificates						
reference code / accord	ling to IEC 81346-2		Q			
General Product App	roval			Declaration of Con- formity	Marine / Shipping	other
<u>Confirmation</u>	<u>Miscellaneous</u>	EHC]	UK CA	ABS	<u>Confirmation</u>
other						

Miscellaneous

Further information

Siemens has decided to exit the Russian market (see here).

https://press.siemens.com/global/en/pressrelease/siemens-wind-down-russian-business

Siemens is working on the renewal of the current EAC certificates.

Please contact your local Siemens office on the status of validity of the EAC certification if you intend to import or offer to supply these products to an EAC relevant market (other than the sanctioned EAEU member states Russia or Belarus).

Information on the packaging

https://support.industry.siemens.com/cs/ww/en/view/109813875

Information- and Downloadcenter (Catalogs, Brochures,...)

http://www.siemens.com/lowvoltage/catalogs

Industry Mall (Online ordering system)

https://mall.industry.siemens.com/mall/en/en/Catalog/product?mlfb=3VA5335-6GC41-2AA0

Service&Support (Manuals, Certificates, Characteristics, FAQs,...)

https://support.industry.siemens.com/cs/ww/en/ps/3VA5335-6GC41-2AA0

Image database (product images, 2D dimension drawings, 3D models, device circuit diagrams, ...)

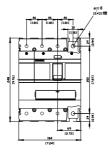
http://www.automation.siemens.com/bilddb/cax_en.aspx?mlfb=3VA5335-6GC41-2AA0

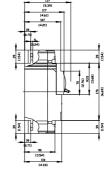
CAx-Online-Generator

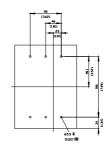
http://www.siemens.com/cax

Tender specifications

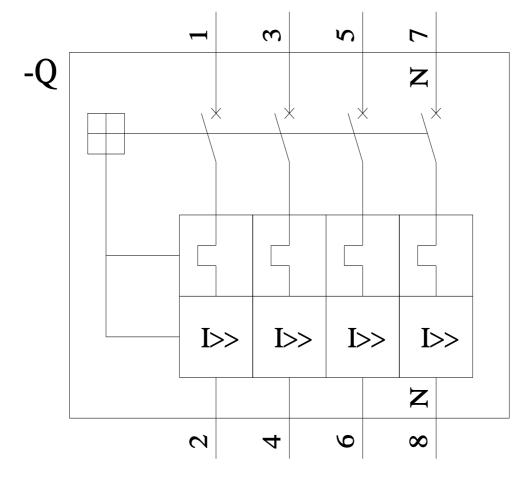
http://www.siemens.com/specifications

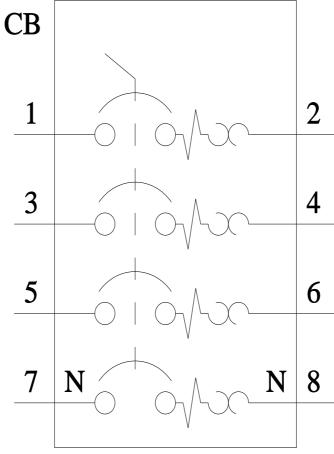












last modified:

1/13/2023 🖸

Mouser Electronics

Authorized Distributor

Click to View Pricing, Inventory, Delivery & Lifecycle Information:

Siemens: 3VA53356GC412AA0