
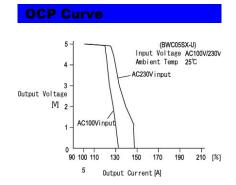


75 WATT AC-DC CONVERTER BWC-SX SERIES



Specifications <ac dc=""></ac>	Model											
BWC**SX-U 75W ATTS/SINGLE	BWC3.3SX-U	BWC05SX-U	BWC12SX-U	BWC15SX-U	BWC24SX-U	BWC30SX-U	BWC36SX-U	BWC48SX-U				
Input Characteristic												
Input Voltage	AC100/230V											
Input Current	1.7A at AC100V/0.9A at 230V											
Input Range	AC85-264V(DC110-350V)											
Input Frequency	50/60Hz											
Input Frequency Range	47-440Hz											
Phase	Single											
Inrush Current *1	20A(maximum) at AC115V/40A(maximum) at AC230V											
Efficiency [%] (typical) *2	77	81	84	84	86	86	88	87				







BWC Specification										
Specifications <ac dc=""></ac>	Model									
BWC**SX-U	DWC3 367 II	DWC088711	DWC128V II	DWC159V II	DWC348V II	DWC306A11	BWC36SX-U	DWC4867 II		
75WATTS/SINGLE	BW C3.33A-0	BW C033X-0	BWC123A-0	BWC155X-0	BW C243X-0	BW C303X-0	BW C303X-0	BW C463A-0		
Output Characteristic										
Output Voltage [V]	3.3	5	12	15	24	30	36	48		
Output Current [A]	15.0	15.0	6.3	5.0	3.2(P4.5)	2.5	2.1	1.6		
Voltage Adjust Range	+/- 10% of Rated Output Voltage(at no load within the input range)									
Ripple and Noise [mVp-p](maximum) *3	120	150	220	250	340	400	460	580		
Regulation		•	•							
Statistic Line Regulation [mV](maximum)	26.4	40	96	120	192	240	288	384		
Statistic Load Regulation [mV](maximum)	29.7	45	108	135	216	270	324	432		
Temperature Coefficient *4	0.03%/°C									
Drift[mV](maximum) *5	31.5	40	75	90	135	165	195	255		
Dynamic Load Regulation [mV](typical) *6	99	150	360	450	720	900	1080	1440		
Recovery Time *6	0.5mS(typical)									
Rise up time	300mS(maximum) at 25°Cand rated input/output									
Hold up time		20mS(typical) at 25°Cand rated input/output								
Functions										
Overcurrent Protection ≧ 10% of Rated Output Current[A]		T			n automatic reco					
	16.5	16.5	6.93	5.5	≧ Peak	2.75	2.31	1.76		
Overvoltage Protection ≥ 15% of Rated Output Voltage[V]					eave 1minute af					
	3.8	5.75	13.8	17.3	27.6	34.5	41.4	55.2		
Remote Sense	not available									
Remote On/Off				not av	ailable					
Environmental	1				20.	121 1202				
Operating Temperature	open board type:-10 to +50° Qenclosed type:-10 to +40° C									
Operating Humidity	20 to 85%/RH(non-condensing)									
Storage Temperature	-20 to +85°C 20 to 85%/RH(non-condensing)									
Storage Humidity	Drimon, Coops	dom/ AC2 00		U to 85%/RH(n	ion-condensing)				
Withstanding Voltage	Primary-Secondary AC3,000V for 1minute									
	Primary-Frame Ground AC2,500V for 1minute									
Isolation Resistance	Secondary-Frame Ground AC500V for 1minute Primary Secondary Frame Ground 50MO(minimum) by DC500V insulation testor									
Vibration	Primary-Secondary-Frame Ground 50MΩ(minimum) by DC500V insulation tester									
	5-10Hz:10mm double amplitude,10-55Hz:19.6m/s ² ,20minutes' period for 60minutes each along X,Y,Z axes(non-operating)									
Shock	196m/s ²									
Cooling	Convection									
? Leakage Current	0.75mA(maximum) at 25°Crated input/output and rated input frequency									
? Line Conducted Noise	Built to meet FCC Part15-B Class B									
	Built to meet VCCI Class B Built to meet EN55022 Class B									
2 Cofety										
? Safety	UL: UL1950 C-UL: CSA C22.2 No.950									
	VDE: EN60950, IEC950, VDE0805									
Weight (typical)	open board type:280g/enclosed type:520g									
? MTBF [H]	500,000									
? Switching Frequency[kHz](typical)	140									
Conditions:				- 1-						

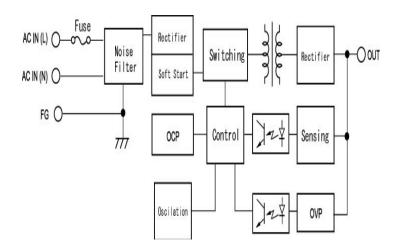
Conditions:

- *1at cold start
- *2 at DC130V input/rated output
- *3 measured by a bayonet probe at the end of a pair of 15cm long wires terminated with a 100uF electrolytic capacitor and 0.1uF film capacitor in parallel at a 0 to 100MHz bandwidth
- *4 open board type: at -10 to +50° Cenclosed type: at -10 to +40° C
- *5 for 7hour period after 1hour warm-up at 25°Cand rated input/output
- *6 when output current changed from 25% of rated output current to 75% rapidly at rated input

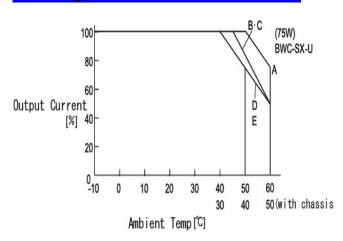




Block Diagram

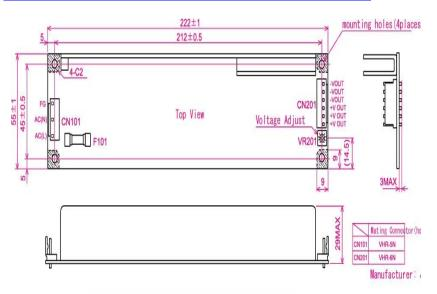


Derating Curve



For safety specification, contact ETA Sales Representative

Dimension (mm)



cover comes in touch when installed (dimensions in maximum)

ETA-USA Tel: 408-778-2793 Fax: 408-779-2753 e-mail: sales@eta-usa.com

Mouser Electronics

Authorized Distributor

Click to View Pricing, Inventory, Delivery & Lifecycle Information:

ETA-USA:
BWC24SX-U1A