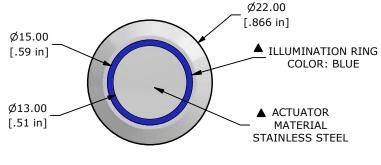
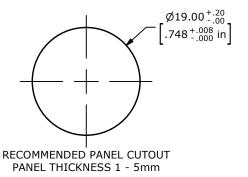


SWITCH FUNCTION			
POS. 1	POS. 2		
OFF	(ON)		
None	1-2		
( ) = MOMENTARY			

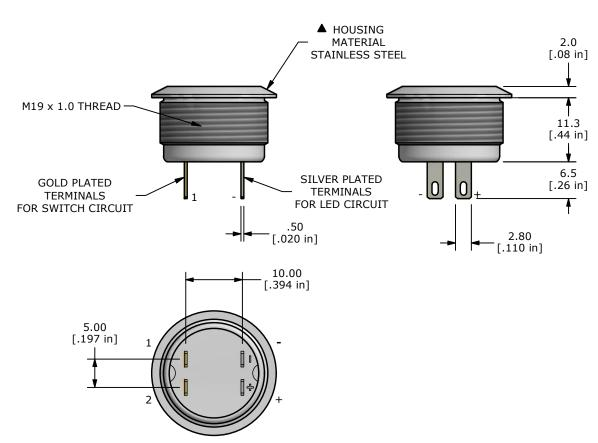








- 1. ALL DIMENSIONS IN MM [INCH]
- 2. GENERAL TOLERANCE:  $\dot{X}.\dot{X} = \pm 0.4$  $\dot{X}.\dot{X}\dot{X} = \pm 0.25$
- 3. TERMINAL NUMBERS FOR REF ONLY
- 4. CONTACT MATERIAL: Silver
- 5. RATING: 50mA 24VDC
- 6. ELECTRIC LIFE: 500,000 MAKE-AND-BREAK CYCLES AT FULL LOAD.
- 7. INSULATION RESISTANCE: 1000 M $\Omega$  MIN.
- 8. DIELECTRIC STRENGTH: 250 VAC MIN. FOR 1 MINUTE
- 9. CONTACT RESISTANCE: 100mΩ MAX.
- 10. OPERATING TEMP.: -25°C to +55°C
- 11. TRAVEL: 0.5mm
- 12. ▲ DENOTES CRITICAL PARAMETER.
- 13. INGRESS PROTECTION: IP65
- ▲ 14. LED VOLTAGE: 12V
  - 15. HARDWARE SUPPLIED: O-RING AND HEXNUT



С	24567	Housing Update	10/27/20	JM		
В	23411	update terminal length to 6.5 from 6.0	6/29/18	MW		
Α	23271	New Release	3/19/2018	RC		
REV	PCR NO	CR NO DESCRIPTION		BY		
THE INFORMATION CONTAINED IN THE PROPERTY IS PROPERTY.						

THE INFORMATION CONTAINED IN THIS DOCUMENT IS PROPRIETARY TO E-SWITCH AND IS NOT TO BE COPIED OR TRANSFERRED

E+SWITCH®										
TITLE PVT4FS4SS344										
SCALE 3:2	DATE 3/19/2018	DR RC	DWG 52-PVT4FS4SS344	REV C						

## **Mouser Electronics**

**Authorized Distributor** 

Click to View Pricing, Inventory, Delivery & Lifecycle Information:

E-Switch:

PVT4FS4SS344