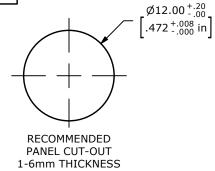
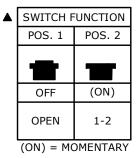
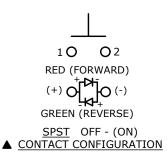
SHEET 1 OF 1

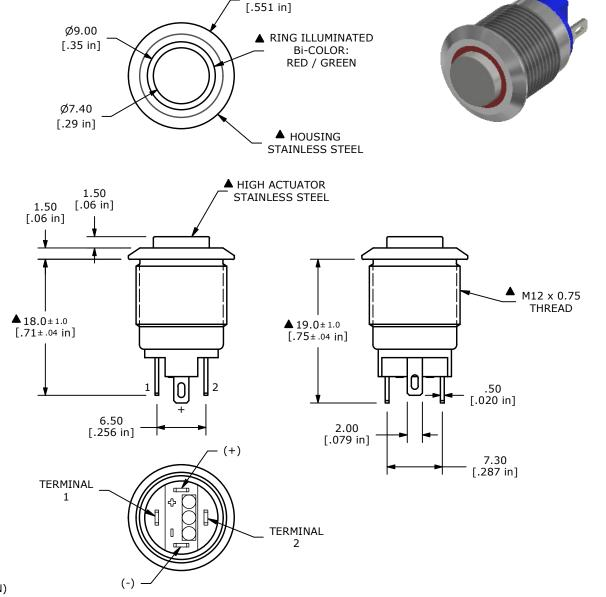






NOTE:

- 1. ALL DIMENSIONS IN MM [INCH]
- 2. GENERAL TOLERANCE: $X.X = \pm 0.4$ $X.XX = \pm 0.25$
- 3. TERMINAL NOS. FOR REF. ONLY
- 4. RATING: 2A @ 36VDC
- 5. CONTACT RESISTANCE: 50mΩ MAX. @ 1A 12VDC
- 6. INSULATION RESISTANCE: 1,000M Ω @ 500VDC
- 7. DIELECTRIC STRENGTH: 2,000VAC MIN. FOR 1 MINUTE
- 8. ELECTRICAL LIFE: 200,000 CYCLES
- 9. CONTACT MATERIAL: SILVER
- 10. OPERATING TEMPERATURE: -20°C to 55°C
- 11. INGRESS PROTECTION: IP65
- ▲ 12. LED VOLTAGE: 1.8V 20mA (Forward), 2.8V 20mA (Reverse)
 - 13. ▲ DENOTES CRITICAL PARAMETER
 - 14. HARDWARE INCLUDED: HEX NUT AND O-RING (NOT SHOWN)



Ø14.00

С	24581	HOUSING UPDATE	11/9/20	JM		(=	▶ E+SW	ITCH°
В	23192	UPDATED THREAD FROM0.5 TO0.75	1/29/18	MJR		•	•	
Α	23034	Release For Production	10/6/17	MW	TITLE PV0H	240SS-3G1		
REV	PCR NO	DESCRIPTION	DATE	BY				
THE INFORMATION CONTAINED IN THIS DOCUMENT IS PROPRIETARY TO E-SWITCH AND IS NOT TO BE COPIED OR TRANSFERRED					SCALE 2:1	10/6/2017	DR MW	DWG 52-

	00000	000002307							
TITLE PV0H240SS-3G1									
 SCALE 2:1	DATE 10/6/2017	DR MW	DWG 52-PV0H240SS3G1	REV C					

OBJECT ID

Mouser Electronics

Authorized Distributor

Click to View Pricing, Inventory, Delivery & Lifecycle Information:

E-Switch:
PV0H240SS-3G1