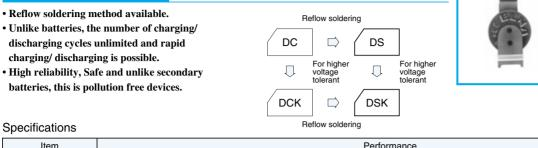
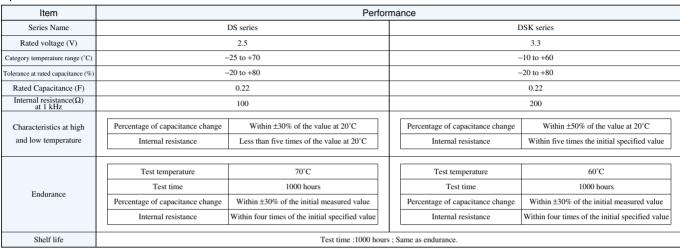


ELECTRIC DOUBLE LAYER CAPACITORS "DYNACAP"

Coin Cell Capacitors Series DS,DSK



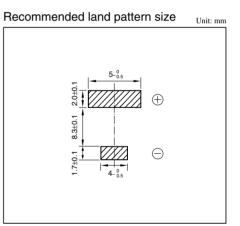




Unit: mm

Outline Drawing Terminal shaped: H Æ φ6.8 0 8+0 2 4.0±0.2 0.15±0.05 0+0.3 ZMax

1 S



Part numbering system (example: 2.5V0.22F, terminal shaped: H)									
Environmental item	DS Series code	. —	2R5 Rated voltage symbol	. н	224 Rated capacitance symbol	U or T — HL			
Former item	DS Series code	. — .	2R5 Rated voltage symbol	. н	224 Rated capacitance symbol	— HL			

3 0+0 2

 \in

Part numbering system (example: 3.3V0.22F, terminal shaped: H)								
Environmental item	DSK Series code		3R3 Rated voltage symbol	н	224 Rated capacitance symbol	U or T $-$ HL		
Former item	DSK Series code		3R3 Rated voltage symbol	. н	224 Rated capacitance symbol	— HL		

Standard Ratings

Max. operating voltage(V)	Rated capacitance(F)	ELNA Parts No.	ø DxL(mm)
2.5	0.22	DS-2R5D224[]-HL	6.8x2.1
3.3	0.22	DSK-3R3H224[_]-HL	6.8x2.1

2.5±0.5 4

0.15±0.05

* Reflow soldering condition : 135 page.



Mouser Electronics

Authorized Distributor

Click to View Pricing, Inventory, Delivery & Lifecycle Information:

Elna:

DSK3R3H224U-HL DSK-3R3H224U-HL