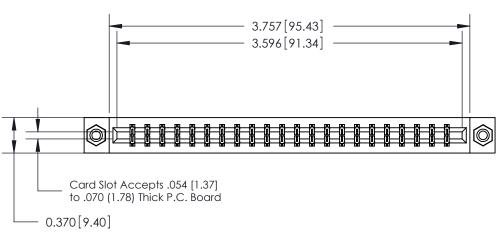
#### **Mounting Option**

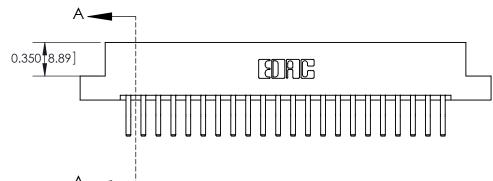
08-#4-40 Unified Threaded Inserts

#### **Contact Detail**

560-Extender Board Bend (Code 523 Contacts)

.156 [3.96] Contact Spacing x .200 [5.08] Row Spacing



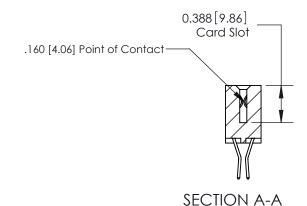


THIS IS A C.A.D. GENERATED DRAWING



ISSUE NUMBER

ORIGINAL



## **See Accompanying Page for:**

- Bend Detail
- Mounting Options
- Features and Specifications

| 333 Series Card Edge Connector |
|--------------------------------|
| Part Number: 333-044-560-208   |

EDNG

TORONTO, ONTARIO CANADA

YOUR CONNECTION TO QUALITY & SERVICE WITH

THESE DRAWINGS AND SPECIFICATIONS ARE THE PROPERTY OF EDAC INC., AND SHALL NOT BE REPRODUCED, OR COPIE OR USED AS THE BASIS FOR THE MANUFACTURE OR SALE OF APPARATUS WITHOUT WRITTEN PERMISSION.

|   | ACAD REFERENCE NO | . 333 ENG MASTER |
|---|-------------------|------------------|
|   | DRAWN: J.LEE      | DATE: OCT. 14/09 |
|   | CHECKED:          | DATE:            |
|   | SCALE: NTS        | SHEET 1 OF 4     |
| ) | DRAWING NUMBER    | ISSUE            |

/ING NUMBER ISSUE 333 Assembly 1

THIS IS A C.A.D. GENERATED DRAWING DO NOT MAKE MANUAL REVISIONS TO MASTER.

ISSUE NUMBER

ORIGINAL

1



| 333 Series Card Edge Conn                                      | ACAD REFERENCE NO. 333 ENG MASTER   |                  |         |        |
|--|---|------------------|---------|--------|
| Contact Bend Detail  | DRAWN: J.LEE  | DATE: OCT. 14/09 |         |        |
| Contact bend betail  |   | CHECKED:         | DATE:   |        |
| EDAC INC THESE DRAWINGS AND SPECIFICATIONS                     |   | SCALE: NTS       | SHEET 2 | 2 OF 4 |
|  | TORONTO, ONTARIO ARE THE PROPERTY OF EDAG INC., AND SHALL NOT BE REPRODUCED, OR COPIED OR USED AS THE RASIS FOR THE | DRAWING NUMBER   |         | ISSUE  |
| UR CONNECTION TO QUALITY & SERVICE WITHOUT WRITTEN PERMISSION. |   | 333 Assembly     |         | 1      |

THIS IS A C.A.D. GENERATED DRAWING DO NOT MAKE MANUAL REVISIONS TO MASTER



SSUE NUMBER

DRIGINAL

1



| 333 Series Card Edge Connector |  |                | ACAD REFERENCE NO. 333 ENG MASTER  |             |         |           |       |
|--------------------------------|--|----------------|--|-------------|---------|-----------|-------|
|                                | Mounting Options   |                | DRAWN:   | J.LEE       | DATE: O | CT. 14/09 |       |
|                                |  |                | CHECKED  | ):          | DATE:   |           |       |
|                                | The second secon |                | SCALE:   | NTS         | SHEET : | 3 OF 4    |       |
|                                |  | RONTO, ONTARIO | ARE THE PROPERTY OF EDAC INC.,AND SHALL NOT BE REPRODUCED,OR COPIED OR USED AS THE BASIS FOR THE | DRAWING     | NUMBER  |           | ISSUE |
|                                | YOUR CONNECTION TO QUALITY & SERVICE WITHOUT WRITTEN PERMISSION.   |                | 3  | 33 Assembly |         | 1         |       |

ISSUE NUMBER

ORIGINAL



### **Features**

- .156 (3.96) Contact Spacing x .200 (5.08) Row Spacing
- Accepts .062 (1.57) Nominal Thickness P.C. Board
- High Profile Insulator Body .600 (15.24)
- Contact Termination Options include P.C. Tail, Wire Hole, Wire Wrap, 90 Degree, & Extender Board Bends
- Single or Dual Row Configurations
- Variety of Mounting Options, Flush or Offset Lugs
- Accepts Between Contact and In-Contact Polarizing Keys

## **Specifications**

- Insulator Material: Thermoplastic Polyester, UL 94V-0, Colour: Green
- Contact Material: Copper, Nickel, Tin Alloy CA-725
- Contact Plating: Gold on the Mating Area, Tin on the Contact Tails, Nickel Underplate
- Current Rating: 3 Amperes Continuous
- Contact Resistance: 10 Milliohms Maximum
- Dielectric Withstanding Voltage: 1800 V AC rms at Sea Level Between Adjacent Contacts
- Insulation Resistance: 5000 Megohms Minimum
- Operating Temperature: -65 to +105 Degrees C
- Insertion Force: 16 oz (4.45 N) Maximum per Contact Pair when Tested with a .070 (1.78) Thick Gauge
- Withdrawal Force: 1 oz (0.28 N) Minimum per Contact Pair when Tested with a .054 (1.37) Thick Gauge

| 333 Series Card Edge Connector | ACAD REFERENCE NO. 333 ENG MASTER                |
|--------------------------------|--|
| Features and Specifications    | DRAWN: J.LEE DATE: OCT. 14/09                    |
| realities and specifications   | CHECKED: DATE:                                   |
|                                | WINGS AND SPECIFICATIONS SCALE: NTS SHEET 4 OF 4 |
|                                | BE REPRODUCED, OR COPIED DRAWING NUMBER ISSUE    |
|                                | JRE OR SALE OF APPARATUS 333 Assombly 1          |

# **Mouser Electronics**

**Authorized Distributor** 

Click to View Pricing, Inventory, Delivery & Lifecycle Information:

EDAC:

333-044-560-208